## TECH INTERNATIONAL

## TIRE REPAIR CATALOG



When your tires need more than air.®




eadquartered in Johnstown, Ohio and founded in 1939, Tech International is the world's leading producer of tire and tube repairs and wheel service solutions.

Today, Tech markets more than 10,000 products into over 110 countries throughout the world. The company is recognized as one of the top exporters in the United States and has received numerous export awards from the U.S. Chamber of Commerce, and the Ohio Department of Commerce. Tech has also been honored by receiving both the U.S. Presidential "E" and "E-Star" Awards for excellence in exporting.

During its 65 years of operation, Tech International has been owned and managed by the Chambers family.



### TIRE REPAIR CATALOG





#### Pages 5-15

TIRE REPAIR PRODUCTS & REPAIR CHARTS

Pages 16-19 NAILHOLE INSERTS & REPAIR KITS

Pages 20-21 CEMENTS, CHEMICALS & CLEANERS

Pages 22-24 CABINETS, TOOLS AND ACCESSORIES

### Pages 25-31

AIR TOOLS & ACCESSORIES

#### Pages 32-33

TIRE TOOLS, TIRE BALANCING & SEALANTS



#### Pages 34-38

SPOTTERS, VULCANIZERS, FILLER GUMS, ROPE RUBBER & RETREAD ACCESSORIES


Page 39 JACKS / STANDS

Pages 40-46 TIRE VALVES & VALVE ACCESSORIES

Pages 47-50 AIR SERVICE PRODUCTS

Pages 51-54 PRODUCT INDEX

Pages 55-57 TRAINING MATERIALS & INFORMATION





## TECH INTERNATIONAL

How To Contact Us



### WORLD WIDE WEB: www.techtirerepairs.com

- Training
- Products
- News Bulletins
- What's New
- Why Repair My Tire
- Company Information



### MAILING INFORMATION:

Tech International P.O. Box 486 200 East Coshocton Street Johnstown, Ohio 43031-0486, U.S.A.

Please include the following when mailing:

Name

- How Can We Assist You?
- TitleCompany Name
- TECH Distributor Opportunities
  - TECH Education/Schooling Seminars

- Address
- City & State (Country)
- Telephone Number
- In Need of a TECH Distributor
- Technical Product Question

### TELEPHONE:

1-740-967-9015 1-800-433-TECH or 1-800-336-TECH FAX: 1-740-967-1039



### DISTRIBUTOR OPPORTUNITIES:

As awareness of the Tech brand builds and its reputation for product quality increases, so do the demands of our market. To meet these demands, Tech International has thousands of quality and reputable distributors located throughout the world and we are always looking for new distributors to represent our company. Tech is proud to make available a complete line of products, in excess of 10,000 items, providing our distributors a highly profitable opportunity within the tire repair industry. Many of our independent distributors have passed their territories down from generation to generation, attesting to the "family values" created many years ago by the Chambers family.

For further information about distributor opportunities, please contact us.

# TECH 2-Way<sup>®</sup> Tube Repairs<sup>\*</sup>, All-Purpose Repairs

18

13

Tech 2-Way tube repairs are the finest made today. Every repair is permanent and safe. And the repair is twice as strong as the tube itself. Tech makes round and oval repairs for any tube injury...on or off the road. Tech is the pioneer of self-vulcanizing repairs, so you can depend on high quality Tech repairs throughout the line.

Tech All-Purpose repairs are designed for use in radial and bias tires. New compounding and thicker rubber helps to resist dimpling. They can also be used for tube repairing.

\*Patent No. 2,582,770

#### **ROUND 2-WAY TUBE REPAIRS**

Cat. No.	Description	Box Qty.	Dia. (inches)	Dia. (mm)
09	TINY ROUND	140	1	25
10	MINI ROUND	50	<b>1</b> <sup>3</sup> /8	35
11	SMALL ROUND	40	<b>1</b> <sup>3</sup> / <sub>4</sub>	45
12	MEDIUM ROUND	30	2 <sup>1</sup> / <sub>4</sub>	60
13	LARGE ROUND	20	31/8	80
14	MAXI ROUND	20	4	100
15	GIANT ROUND	10	5	125



19

-way

20

**OVAL 2-WAY TUBE REPAIRS** 

Cat. No.	Description	Box Qty.	Dim. (inches)	Dim. (mm)
16	MINI OVAL	100	<b>1</b> <sup>1</sup> / <sub>2</sub> <b>x 1</b> <sup>1</sup> / <sub>8</sub>	40 x 30
17	SMALL OVAL	30	<b>2</b> <sup>1</sup> / <sub>2</sub> <b>x 1</b> <sup>1</sup> / <sub>2</sub>	65 x 40
18	MEDIUM OVAL	20	4 x 2	100 x 50
19	LARGE OVAL	20	6 x 2 <sup>3</sup> / <sub>4</sub>	150 x 70
20	GIANT OVAL	10	6¹/₄ x 4	160 x 100

#### PLASTIC TUBS - 2-WAY TUBE REPAIRS Cat. Box Dia.

Cat. No.	Description	Box Qty.	Dia. (inches)	Dia. (mm)
10T	MINI ROUND TUB	200	<b>1</b> <sup>3</sup> /8	35
11T	SMALL ROUND TUB	160	<b>1</b> <sup>3</sup> / <sub>4</sub>	45
12T	MEDIUM ROUND TUB	100	<b>2</b> <sup>1</sup> / <sub>4</sub>	60
13T	LARGE ROUND TUB	75	<b>3</b> <sup>1</sup> / <sub>8</sub>	80
16T	MINI OVAL TUB	200	1 <sup>1</sup> / <sub>2</sub> x 1 <sup>1</sup> / <sub>8</sub>	40 x 30
17T	SMALL OVAL TUB	120	2 <sup>1</sup> / <sub>2</sub> x 1 <sup>1</sup> / <sub>2</sub>	65 x 40

## 116 113 115 111

#### **TECH ALL-PURPOSE REPAIRS**

Cat. No.	Description	Box/Tub Qty.	Dia. (inches)	Dia. (mm)
111	ROUND ALL PURPOSE	50	<b>2</b> <sup>1</sup> / <sub>2</sub>	65
113	ROUND ALL PURPOSE	50	3	75
115	SQUARE ALL PURPOSE	100	<b>1</b> <sup>3</sup> / <sub>4</sub>	45
116	SQUARE ALL PURPOSE	80	<b>2</b> <sup>1</sup> / <sub>4</sub>	55
117N	3 NAIL BUSTER double pac (not shown)	Contains 40-115 All Purpose square repairs and 30-116 All Purpose square repairs		

### TECH Uni-Seal<sup>®</sup> Repairs, Radial-Seal<sup>®</sup> Repairs and Stems for Radial Tires

Tech's Uni-Seal Ultras repair crown, shoulder and sidewall injuries in radial and bias, passenger and light truck tires. Uni-Seal Ultras repair crown and shoulder injuries in medium and heavy truck tires. Uni-Seal Ultras are speed rated and repair <sup>1</sup>/<sub>8</sub>", 3mm and <sup>1</sup>/<sub>4</sub>", 6mm injuries. Tech's 249W Uni-Seal Plus repairs <sup>1</sup>/<sub>16</sub>", 1.5mm crown and shoulder injuries in passenger and light truck tires.

Tech has designed the Uni-Seal Ultra with 30% more usable stem length for deep tread applications. A 25% thicker cap maximizes reinforcement of the innerliner and eliminates dimpling. Uni-Seal Ultras can be applied chemically or used in any retread process.

Radial-Seals are special reinforced repairs for 3/8", 10mm to 1/2", 13mm injuries in radial constructed tires using a simple nail hole repair technique saving labor, time and materials when compared to conventional section repair procedures.

The stem diameters of Tech Uni-Seals, Radial-Seals and Uni-Seal stems are larger than the injury size to provide a compression fit and proper permanent sealing of an injury.

> 249W UNI-SEAL® PLUS AND 250UL, 251UL UNI-SEAL® ULTRA REPAIRS FOR RADIAL TIRES

> > Box

Qty.

Injury Size



249W	UNI-SEAL PLUS with wire	<sup>1</sup> /16", 1.5mm injury	25	_
250UL	UNI-SEAL ULTRA with wire	<sup>1</sup> /8", 3mm injury	14	00
251UL	UNI-SEAL ULTRA with wire	<sup>1</sup> /4", 6mm injury	12	
269	CARBIDE CUTTER for 249W Uni-Seal Plus			
270	CARBIDE CUTTER for 250UL Uni-Seal Ultra or 250-1 stem			
270P	PASSENGER/LIGHT TRUCK for 250UL Uni-Seal Ultra or 25	••••••••••••••••		•
271	CARBIDE CUTTER for 251UL Uni-Seal Ultra or 251-1 stem			•
271P	PASSENGER/LIGHT TRUCK for 251UL Uni-Seal Ultra or 25	••••••••••••••••		
TRT104	UNI-SEAL INJURY MEASURI			

\*See inside back cover for complete information on Tech's unique color coded injury measuring system for Uni-Seals.

#### **RADIAL-SEAL® REPAIRS**

Description

Cat.

No.

Cat. No.	Description	Injury Size	Box Qty.	
291/38	RADIAL-SEAL	<sup>3</sup> /8", 10mm injury	10	00 00
292	RADIAL-SEAL	<sup>1</sup> /2", 13mm injury	10	
271/38	CARBIDE CUTTER for 291/38 and 251/38-1 stem	Radial-Seal		
272	CARBIDE CUTTER for 292 Ra	dial-Seal and 252-1	stem	-0-0A

NOTE: Radial-Seal repairs can be used to repair the tread and shoulder of light and medium truck tires. Radial-Seal repairs are radially reinforced for added strength.

Cat. No.	Description	Injury Size	Box Qty
250-1	UNI-SEAL STEM	<sup>1</sup> /8", 3mm injury	20
251-1	UNI-SEAL STEM	<sup>1</sup> /4", 6mm injury	20
251/38-1	UNI-SEAL STEM	³/₃", 10mm injury	20
252-1	UNI-SEAL STEM	<sup>1</sup> /2", 13mm injury	10
270	CARBIDE CUTTER for 250	-1 stem	
270P	PASSENGER/LIGHT TRUC for 250UL or 250-1 stem	CK CARBIDE CUTTER	
271	CARBIDE CUTTER for 251	-1 stem	
271P	PASSENGER/LIGHT TRUC for 251UL or 251-1 stem	CK CARBIDE CUTTER	
271/38	CARBIDE CUTTER for 251	/38-1 stem	
272	CARBIDE CUTTER for 252	-1 stem	
260WS	WIRE PULLER for Uni-Sea	l stem unit (not shown)	





### TECH Uni-Seal<sup>®</sup> Repairs and Stems for Bias Tires



#### UNI-SEAL® ULTRA POINT-OF PURCHASE MERCHANDISING AID

Cat. No.	Description	
UNIPOP	Standup/hangable point-of-purchase display promotes use c ULTRAS to customers. Display comes with 100 UNI-SEAL passenger tire repair flyers and 100 UNI-SEAL ULTRA truck repair flyers.	ULTRA
UNIP	UNI-SEAL ULTRA passenger tire repair flyer refill pack	100 qty.
UNIT	UNI-SEAL ULTRA truck tire repair flyer refill pack	100 qty.



#### 249W UNI-SEAL® PLUS AND 250UL, 251UL UNI-SEAL® ULTRA REPAIRS FOR BIAS TIRES

Cat. No.	Description	Injury Size	Box Qty.	-
249W	UNI-SEAL PLUS with wire	<sup>1</sup> /16", 1.5mm injury	25	
250UL	UNI-SEAL ULTRA with wire	¹/₃", 3mm injury	14	00 00
251UL	UNI-SEAL ULTRA with wire	<sup>1</sup> /4", 6mm injury	12	
261	UNI-SEAL CUTTER for 251U	L Uni-Seal or 251-1 s	stem	<u>O</u>
TRT104	UNI-SEAL INJURY MEASUR	ING TOOL*		

\*See inside back cover for complete information on Tech's unique color coded injury measuring system for Uni-Seals.


#### UNI-SEALS®—BIAS ONLY

				-00-
Cat. No.	Description	Injury Size	Box Qty.	
252	UNI-SEAL (up to 14 ply rating)	<sup>1</sup> /2", 13mm injury	6	00 00
253	UNI-SEAL (up to 14 ply rating)	<sup>3</sup> /4", 20mm injury	6	
254	UNI-SEAL (up to 14 ply rating)	1", 25mm injury	6	0-8
254HD	UNI-SEAL (up to 18 ply rating)	1", 25mm injury	4	
262	UNI-SEAL CUTTER for 252 Uni-	Seal or 252-1 stem		10°0%
263	UNI-SEAL CUTTER for 253 Uni-	Seal or 253-1 stem		
264	UNI-SEAL CUTTER for 254 Uni- Uni-Seal or 254-1 stem	Seal, 254HD		

Appropriate sizes of carbide cutters can also be used for bias tires.

Cat. No.	Description	Injury Size	Box Qty.
50-1	UNI-SEAL STEM ONLY	¹/₀", 3mm	20
51-1	UNI-SEAL STEM ONLY	1/4 <b>", 6mm</b>	20
52-1	UNI-SEAL STEM ONLY	1/2", 13mm	10
253-1	UNI-SEAL STEM ONLY	³/₄", 20mm	10
254-1	UNI-SEAL STEM ONLY	1", 25mm	10
61	UNI-SEAL CUTTER for 251-1 s 251UL Uni-Seal Ultra	stem or	
62	UNI-SEAL CUTTER for 252-1 s	stem or 252 Uni-Sea	al
63	UNI-SEAL CUTTER for 253-1 s	stem or 253 Uni-Sea	վ
264	UNI-SEAL CUTTER for 254-1 s or 254HD Uni-Seal	stem, 254 Uni-Seal	

260WS WIRE PULLER for stem unit (not shown) Appropriate sizes of carbide cutters can also be used for bias tires.



 $253 \cdot 1$  263  $254 \cdot 1$  264 264  $252 \cdot 1$   $252 \cdot 1$   $250 \cdot 1$   $250 \cdot 1$  261



Centech radial repair units have Tech's bead label, which allows the record month, year and other identification for



repair technician to warranty purposes.



Centech is the most advanced radial tire repair system ever developed. Crown, shoulder or sidewall injuries in passenger, truck, agricultural and earthmover tires can be repaired with Centech center over injury radial repairs. A special compounding and design allow the repair unit to flex and resist heat, assuring a permanent repair.

Cloth back style Centech repairs are available in sizes 170-199. Cushion gum compatible with the heat curing system used must be applied before installation. Add suffix "C" to catalog number when ordering cloth back style repairs.

Note: All Centech repair units must be used in conjunction with the proper injury filler material. Do not install Centech repair units over open injuries.

See page 58 for more information about Tech's latest Centech innovation, Aramid reinforced Centech truck and OTR radial repairs.



		<b>D</b> ô		
Cat. No.	Description	Box Qty.	Dim. (inches)	Dim. (mm)
164	CT-10 H.D.	10	2 <sup>1</sup> / <sub>2</sub> x 3 <sup>1</sup> / <sub>4</sub>	65 x 80
165	CT-10	20	1³/₄ x 3	45 x 75
165T	CT-10 in plastic tub	80	1³/₄ x 3	45 x 75
166	CT-12 H.D.	10	2 <sup>3</sup> / <sub>4</sub> x 4 <sup>5</sup> / <sub>8</sub>	70 x 115
167	CT-12	10	2 <sup>3</sup> / <sub>8</sub> x 4 <sup>3</sup> / <sub>8</sub>	60 x 110
167T	CT-12 in plastic tub	40	2 <sup>3</sup> / <sub>8</sub> x 4 <sup>3</sup> / <sub>8</sub>	60 x 110
169	CT-14	10	2 <sup>7</sup> / <sub>8</sub> x 5 <sup>3</sup> / <sub>4</sub>	75 x 145



16	9	CT-14	10	2 <sup>7</sup> / <sub>8</sub> x 5 <sup>3</sup> / <sub>4</sub>	75 x 145
		00 00 00			
Ca No		Description	Box Qty.	Dim. (inches)	Dim. (mm)
17	0	CT-20	10	3 x 5	75 x 125
17	2	CT-22	10	3 x 6 <sup>1</sup> / <sub>2</sub>	75 x 165
17	4	CT-24	10	3 x 8 <sup>1</sup> / <sub>2</sub>	75 x 215
17	6	CT-26	10	3 x 10	75 x 250
17	7	CT-33*	10	4 x 5	100 x 125
17	8	CT-35*	10	5 x 6	125 x 150
17	9	CT-37*	5	5 x 6 <sup>3</sup> / <sub>4</sub>	125 x 170
18	0	CT-40	10	4 x 8	100 x 200
18	2	CT-42	5	5 x 10	125 x 250
18	4	CT-44	5	5 x 13	125 x 330

\*Denotes repair unit is for injuries in the "T-T" Crown Area only.

Cat. No.	Description	Box Qty.	Dim. (inches)	Dim. (mm)
185	CT-45*	5	7 <sup>3</sup> / <sub>4</sub> x 9 <sup>1</sup> / <sub>8</sub>	195 x 230
186	CT-46	5	5 <sup>1</sup> / <sub>2</sub> x 16	140 x 405
187	CT-55*	3	10¹/₄ x 13	260 x 330
188	CT-50	3	7 <sup>1</sup> / <sub>2</sub> x 19 <sup>3</sup> / <sub>4</sub>	190 x 500
189	CT-65*	3	13 x 16 <sup>1</sup> / <sub>2</sub>	330 x 420
190	CT-52	3	10 x 22 <sup>1</sup> / <sub>2</sub>	250 x 570
191	CT-75*	1	17 <sup>3</sup> / <sub>4</sub> x 20 <sup>3</sup> / <sub>4</sub>	450 x 535
192	CT-56	3	10 <sup>1</sup> / <sub>2</sub> x 29	265 x 735
193AC	** CT-85AC*	1	22 x 28	560 x 710
194	CT-60	3	10¹/₂ x 34	265 x 860
195	CT-72	1	13³/₄ x 30	345 x 760

\*Denotes repair unit is for injuries in the "T-T" Crown Area only. \*\*193AC is only available in Aramid Reinforced, cloth back style.

### **O**

•				
Cat. No.	Description	Box Qty.	Dim. (inches)	Dim. (mm)
196	CT-80	5	6 x 7³/₄	150 x 195
197	CT-82	5	7 <sup>1</sup> / <sub>2</sub> x 10	190 x 250
198	CT-84	5	8 <sup>1</sup> / <sub>2</sub> x 11 <sup>1</sup> / <sub>2</sub>	215 x 290
199	CT-86	5	9 <sup>3</sup> / <sub>4</sub> x 13 <sup>1</sup> / <sub>2</sub>	245 x 340







### TECH Thermacure **Radial Repairs**

Thermacure repairs offer superior performance in retread and section mold applications. Thermacure repairs simplify application by allowing the use of black cement for the repair and fill rubber when repairing through a retread system or section mold.

The black cushion gum cures at a wide variety of temperatures from 210°F (99°C) to 320°F (160°C). Thermacure repair units last the life of the tire, saving thousands of dollars per year in new tire purchases. Thermacure repairs have the same shelf life as the standard Centech repairs.

				200		0.0.40	U-9
				Cat. No.	Description	Box Qty.	
		THERMACURE		111R	Round All Purp	ose 50	
ALL	THERMAGURE	Constitute and the		164R	CT-10 HDR	10	21
				166R	CT-12 HDR	10	2
	THERMACURE	THERMACURE	CT-14 THERMACURE analy Contact Addition and and and and and and and and and an	169R	CT-14 HDR	10	27
111R	164R	166R	169R		00 00*0	0 iei	50
				Cat. No.		Box	
				NO.	Description	Qty.	(1)
				170R	CT-20 R	10	(ii
	-	-	1828				(I) 3
		et-sm um THERMACURE	182R	170R	CT-20 R	10	
THEMALON		erean 	182R	170R 172R	CT-20 R CT-22 R	10 10	3
		CLARA Terrer: THE MACURE and Control ratio and a strategy of the strategy of t	182R	170R 172R 174R	CT-20 R CT-22 R CT-24 R	10 10 10	3
-THEMACHIE		CT-AIR THERMACURE and THERMACURE and THE THE AND	182R	170R 172R 174R 176R	CT-20 R CT-22 R CT-24 R CT-26 R	10 10 10 10	3
177R		era THERMACURE and	182R	170R 172R 174R 176R 177R	CT-20 R CT-22 R CT-24 R CT-26 R CT-23 R*	10 10 10 10 10	3
- <u>11884408</u>		er en		170R 172R 174R 176R 177R 178R	CT-20 R CT-22 R CT-24 R CT-26 R CT-33 R* CT-35 R*	10 10 10 10 10 10	3
177R				170R 172R 174R 176R 177R 178R 179R	CT-20 R CT-22 R CT-24 R CT-26 R CT-33 R* CT-35 R* CT-37 R*	10 10 10 10 10 10 5	3

		Ĉ		
Cat. No.	Description	Box Qty.	Dim. (inches)	Dim. (mm)
111R	Round All Purpose	50	<b>2</b> <sup>1</sup> / <sub>2</sub>	65
164R	CT-10 HDR	10	2 <sup>1</sup> / <sub>2</sub> x 3 <sup>1</sup> / <sub>4</sub>	65 x 80
166R	CT-12 HDR	10	2 <sup>3</sup> / <sub>4</sub> x 4 <sup>5</sup> / <sub>8</sub>	70 x 115
169R	CT-14 HDR	10	2 <sup>7</sup> / <sub>8</sub> x 5 <sup>3</sup> / <sub>4</sub>	75 x 145


	00 00 00		NO.	
Cat. No.	Description	Box Qty.	Dim. (inches)	Dim. (mm)
170R	CT-20 R	10	3 x 5	75 x 125
172R	CT-22 R	10	3 x 6 <sup>1</sup> / <sub>2</sub>	75 x 165
174R	CT-24 R	10	3 x 8 <sup>1</sup> / <sub>2</sub>	75 x 215
176R	CT-26 R	10	3 x 10	75 x 250
177R	CT-33 R*	10	4 x 5	100 x 125
178R	CT-35 R*	10	5 x 6	125 x 150
179R	CT-37 R*	5	5 x 6³/4	125 x 170
180R	CT-40 R	10	4 x 8	100 x 200
182R	CT-42 R	5	5 x 10	125 x 250
184R	CT-44 R	5	5 x 13	125 x 330
. –				

" Crown Area only.

#### **TECH REPAIR TEMPLATES**

Tech Repair Templates, used in conjunction with Marking Crayons, Paint Sticks or Silver Ink Pens, properly outline the area to be buffed. Templates are available for Uni-Seals, Centech repairs through Cat. No. 184, CT-44, Thermacure repairs and 111 All-Purpose round repair.

Cat. No.	Description	Packaged
111TM	TEMPLATE for 111 All Purpose repair, 250UL, 251UL	Ea.
165TM	TEMPLATE for CT-10 Centech repair	Ea.
167TM	TEMPLATE for CT-12 Centech repair	Ea.
170TM	TEMPLATE for CT-20 Centech repair	Ea.
172TM	TEMPLATE for CT-22 Centech repair	Ea.
174TM	TEMPLATE for CT-24 Centech repair	Ea.
177TM	TEMPLATE for CT-33 Centech repair	Ea.
178TM	TEMPLATE for CT-35 Centech repair	Ea.
180TM	TEMPLATE for CT-40 Centech repair	Ea.
182TM	TEMPLATE for CT-42 Centech repair	Ea.
184TM	TEMPLATE for CT-44 Centech repair	Ea.




#### **RADIAL & BIAS REINFORCED NAIL HOLE REPAIRS**

Reinforced nailhole repairs (spot repairs) are square woven reinforced, uncured and chemical repairs, which can be applied using both hot and cold processes. Chemical "spot" repairs can be used with Tech 760 Vulcanizing Fluid or 775 Blue Heavy Duty Cement. Uncured "spot" repairs can be applied using 1082 Tech TemVulc.

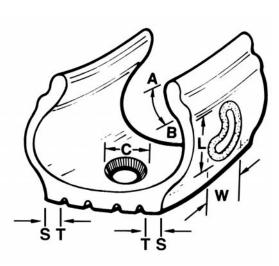
Cat. No	. Description	Diameter	Qty.
840	SMALL SPOT CHEMICAL	1¹/₄", 30mm	100 per bag
841	SMALL SPOT CHEMICAL	1¹/₄", 30mm	1000 per box
842	MEDIUM SPOT CHEMICAL	1³/₄", 45mm	100 per bag
842-30	TIRE RITE MED. SPOT REPAIR	1³/₄", 45mm	30 per box
843	MEDIUM SPOT CHEMICAL	1³/₄", 45mm	500 per box
844	SMALL SPOT-UNCURED	1", 25mm	100 per bag
845	MEDIUM SPOT-UNCURED	1¹/₂", 40mm	100 per bag

Uncured spot repairs require a minimum of 260°F (127°C)





This chart is available in English or Spanish as a LARGE WALL CHART to place in your repair area. See page 55 or contact Tech International at www.techtirerepairs.com



# A-B – NON-REPAIRABLE AREA C – MAXIMUM DIAMETER OF DAMAGED RADIAL CABLES W – WIDTH OF INJURY L – LENGTH OF INJURY S-T – SHOULDER AREA 1½" or 40mm T-T – CROWN AREA A-B NON-REPAIRABLE AREA

Passenger and light truck tires 11/2", 40mm

#### SECTION WIDTH

6.50-7.00 (165-195)	21/2", 65mm
7.50-16.00 (190-385)	3", 75mm
17.5-23.5 (425-600)	3¹/₂", 90mm

Non-repairable area is measured from the bead toe down the inside of the inner liner of the tire.

#### 

	ewall ury	Passenge	Crown Injury Ø	
Width	Length	125-175	185-255	Diameter
<sup>1</sup> /4" (6mm)	<sup>1</sup> /2" (13mm)	<mark>10</mark>	<mark>10</mark>	1/4" (6mm)
<sup>1</sup> /4" (6mm)	2" (50mm)	12	12	
<sup>3</sup> /8" (10mm)	<sup>3</sup> /8" (10mm)	<mark>10HD</mark>	10HD	³/₅" (10mm)
<sup>3</sup> /8" (10mm)	1 <sup>1</sup> /2" (40mm)	12HD	12HD	
<sup>3</sup> /8" (10mm)	2" (50mm)	14	14	
<sup>1</sup> /2" (13mm)	11/2" (40mm)	<mark>12HD</mark>	12HD	1/2" (13mm)
<sup>1</sup> /2" (13mm)	2" (50mm)	14	14	
<sup>3</sup> /4" (20mm)	<sup>3</sup> /4" (20mm)	<mark>12HD</mark>	12HD	³/₄" (20mm)
<sup>3</sup> /4" (20mm)	1 <sup>1</sup> /2" (40mm)	12HD	14	
<sup>3</sup> /4" (20mm)	2" (50mm)	14	14	
1" (25mm)	1¹/₂" (40mm)	<mark>14</mark>	<mark>14</mark>	1" (25mm)
1" (25mm)	2" (50mm)	14	22	

REPAIR UNITS IN RED ARE TO BE USED FOR CROWN OR SIDEWALL INJURIES. TO MAINTAIN THEIR SPEED RATING, PASSENGER TIRES CARRYING A SPEED RATING OF H, V, OR Z SHOULD ONLY BE REPAIRED IN THE CROWN (T-T) AREA WITH A MAXIMUM LIMITATION OF '/-'' (6mm).

### <del>つ</del>ば

Side Inj	wall ury	8-11	ire Sizes 12-15	Crown Injury Ø
Width	Length	8.3-12.4	13.6-30.5 440/65-800/65	Diameter
1/4" (6mm)	1/4" (6mm)	12	12	
<sup>3</sup> /8" (10mm) <sup>3</sup> /8" (10mm) <sup>3</sup> /8" (10mm)	<sup>3</sup> /8" (10mm) 1 <sup>1</sup> /2" (40mm) 5" (125mm)	12 20 26	12 20 26	³/₃" (10mm)
<sup>3</sup> /4" (20mm) <sup>3</sup> /4" (20mm)	<sup>3</sup> /4" (20mm) 3" (75mm)	<mark>20</mark> 22	<mark>20</mark> 80	³/4" (20mm)
11/2" (40mm)	4" (100mm)	80	82	1¹/2" (40mm)
2" (50mm)	31/4" (80mm)	80	82	
2 <sup>1</sup> /2" (65mm) 2 <sup>1</sup> /2" (65mm)	3" (75mm) 4" (100mm)	80	82 82	2³/4" (70mm)
23/4" (70mm)	2³/4" (70mm)	80	82	
3 <sup>1</sup> / <sub>4</sub> " (80mm) 3 <sup>1</sup> / <sub>4</sub> " (80mm) 3 <sup>1</sup> / <sub>2</sub> " (90mm)	3 <sup>1</sup> /4" (80mm) 5 <sup>1</sup> /4" (130mm) 4 <sup>1</sup> /2" (115mm)		82 <mark>84</mark> 84	3¹/₂" (90mm)
4" (100mm)	4" (100mm)		84	
4" (100mm)	6 <sup>1</sup> /2" (165mm)		86	51/4" (130mm)
51/4" (130mm)	51/4" (130mm)		86	574 (130mm)

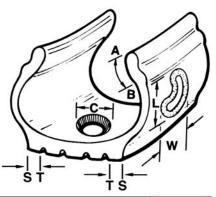
REPAIR UNITS IN RED ARE TO BE USED FOR CROWN OR SIDEWALL INJURIES. Note: This section Repair Chart is a Guideline only. Load, speed and Highway Application can affect the limitations of section repairs.

		Tube-Type Tire S		Tubeless Tire	Sizes
	all and r Injuries	Light Truck	Fruck Tire Sizes Heavy	Truck	Crown
Width	Length		7.50-10.00 8-11 235/80-275/80 245/75-285/75		Injury Ø Diameter (T-T Area)
¹/₀" (3mm)	¹/₀" (3mm)	10	10HD , 20	10HD , 20	¹/₃" (3mm)
1/4" (6mm)	1/4" (6mm)	12	12HD, 20	12HD , 20	1/4" (6mm)
1 Cable 1 Cable 1 Cable 1 Cable	1 <sup>1</sup> /2" (40mm) 3 <sup>1</sup> /8" (80mm) 4 <sup>3</sup> /4" (120mm) 6" (150mm)	<mark>20</mark> 22	20 22 24 26	20 22 24 26	
2 Cable 2 Cable 2 Cable 2 Cable	<sup>3</sup> / <sub>4</sub> " (20mm) 1 <sup>1</sup> / <sub>2</sub> " (40mm) 2 <sup>3</sup> / <sub>8</sub> " (60mm) 5 <sup>1</sup> / <sub>8</sub> " (130mm)	20 20 22	20 22 24 26	22 24 26 26	³/₅" (10mm)
<sup>3</sup> /8" (10mm) <sup>3</sup> /8" (10mm) <sup>3</sup> /8" (10mm) <sup>3</sup> /8" (10mm)	11/2" (40mm) 23/8" (60mm) 31/8" (80mm) 51/8" (130mm)	20 22 26	26 26 26 26	40 40 42 44	
<sup>1/2"</sup> (13mm) <sup>1/2"</sup> (13mm) <sup>1/2"</sup> (13mm) <sup>1/2"</sup> (13mm)	11/2" (40mm) 2³/4" (70mm) 3³/4" (95mm) 51/8" (130mm)	<mark>22</mark> 22 40	33 40 40 42 44	33 40 42 42 44	¹/₂" (13mm)
<sup>3</sup> /4" (20mm) 3/4" (20mm) 3/4" (20mm) 3/4" (20mm)	1" (25mm) 21/2" (65mm) 4 <sup>3</sup> /8" (110mm) 51/8" (130mm)	<mark>22</mark> 24	33 40 42 42 44	35 40 42 44 44	<sup>3</sup> /4" (20mm)
1" (25mm) 1" (25mm) 1" (25mm)	2" (50mm) 3 <sup>1</sup> /4" (80mm) 4" (100mm)	33 40	35 42 42 44	35 44 44 44	1" (25mm)
1 <sup>1</sup> /4" (32mm) 1 <sup>1</sup> /4" (32mm) 1 <sup>1</sup> /4" (32mm)	2" (50mm) 3¹/₃" (80mm) 4" (100mm)		37 42 44	37 44 44 46	11/4" ( <b>32</b> mm)
1 <sup>1</sup> /2" (40mm) 1 <sup>1</sup> /2" (40mm)	2" (50mm) 3" (75mm)		37,44	37 44 46	11/2" (40mm)

REPAIR UNITS SHOWN **BOXED IN RED** ARE LIMITED TO CROWN (T-T) AREA ONLY. All others shown in **RED** may be used for crown or sidewall injuries. Note: This section Repair chart is a guideline only. Load, speed and highway Application can affect the limitations of section repairs.

TIRE REPAIR PRODUCTS & REPAIR CHARTS





**A-B**-NON-REPAIRABLE AREA **C**-MAXIMUM DIAMETER OF DAMAGED RADIAL CABLES W-WIDTH OF INJURY L-LENGTH OF INJURY S-T - SHOULDER AREA T-T-CROWN AREA

DETERMINING CROWN INJURY
REPAIR AREA (T-T AREA)

### CENTECH RADIAL/OTR NON-REPAIRABLE AREA

14.00-16.00 (15.5-17.5)	3", 75mm							
18.00-24.00 (20.5-29.5)	5", 125mm							
27.00-33.00 (33.25-37.5)	6", 150mm							
40/65-50/65 (40.5)	6³/4", 170mm							
36.00	8", 200mm							
37.00-40.00 (50.5 & larger) 10", 255mm								

#### Radial/OTR Crown Dimensions (T-T Area)

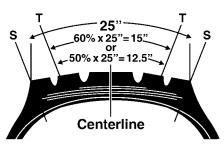
Crown is defined as 50% of tread face for standard aspect ratio tire sizes and 60% of tread face for wide base sizes. All measurements are taken on the outside surface of the tire.

#### Standard Aspect Tire Size Example: (24.00 R35)

If the tread face measures 24" (610mm) wide, 50% of that is 12" (300mm) - the crown area measurement, or 6" (150mm) on each side of the tread centerline. This is where the injury must be located to be considered as a crown area repair.

### Wide Base Tire Size Example:

(29.5 R29) If the tread face measures 25" (635mm) wide, 60% of that is 15" (375mm) - the crown area measurement, or 7.5" (190mm) on each side of the tread centerline. This is where the injury must be located to be considered as a crown area repair.



Sidewa	ll Injury	Shoulder Injury		Earthmover	Tire Sizes		Crown Injury
Width Inches (mm)	Length Inches (mm)	Inches (mm)	14.00-16.00 15.5-20.5 20/65-30/65	18.00-21.00 23.5-26.5 35/65	24.00-30.00 29.5-37.5 40/65-45/65	33.00-40.00 48/95-59/80 50/65-65/65	Inches (mm)
<sup>3</sup> /8" (10mm) <sup>3</sup> /8" (10mm)	3" (75mm) 4³/8" (110mm)		<mark>42</mark> 42	<mark>42</mark> 42	<mark>42</mark> 44	<mark>44</mark> 44	³⁄₃" (10mm)
<sup>3</sup> /4" (20mm) <sup>3</sup> /4" (20mm) <sup>3</sup> /4" (20mm)	2" (50mm) 5 <sup>1/2"</sup> (140mm) 8" (200mm)	³/₄" (20mm)	45 42 46 46 46	45 44 46 50 46	45 44 46 50 50	45 50 50 50 52	³/₄" (20mm)
1" (25mm) 1" (25mm)	5" (125mm) 8" (200mm)	1" (25mm)	45 46 50 46	45 46 50 50	45 46 50 52	45 50 52 52	1" (25mm)
1 <sup>1</sup> /4" (30mm) 1 <sup>1</sup> /4" (30mm)	4" (100mm) 10" (250mm)		46 50	50 50	50 52	50 56	
1 <sup>1</sup> /2" (40mm) 1 <sup>1</sup> /2" (40mm) 1 <sup>1</sup> /2" (40mm) 1 <sup>1</sup> /2" (40mm)	3 <sup>1</sup> /2" (90mm) 10" (250mm) 14" (350mm) 16" (400mm)	11/2" (40mm)	45 46 50 56 50	45 52 50 56 60 50	55 52 52 56 60 52	55 52 56 60 60 56	1 <sup>1</sup> /2" (40mm)
1 <sup>3</sup> / <sub>4</sub> " (45mm) 1 <sup>3</sup> / <sub>4</sub> " (45mm) 1 <sup>3</sup> / <sub>4</sub> " (45mm) 1 <sup>3</sup> / <sub>4</sub> " (45mm)	6 <sup>1/2"</sup> (165mm) 10" (250mm) 14" (350mm) 16" (350mm)		50 52	50 52 56 60	50 52 56 60	52 56 60 60	
2" (50mm) 2" (50mm) 2" (50mm) 2" (50mm) 2" (50mm) 2" (50mm)	7" (175mm) 10" (250mm) 14" (350mm) 16" (400mm) 19" (475mm)	2" (50mm)	55 50 52 50	55 50 52 56 60 52	55 50 52 56 60 60 56	65 52 56 60 60 60 56	2" (50mm)
2 <sup>3</sup> /4" (70mm) 2 <sup>3</sup> /4" (70mm) 2 <sup>3</sup> /4" (70mm)	8" (200mm) 10" (250mm) 13 <sup>1</sup> /2" (340mm)	2 <sup>1</sup> /2" (65mm) 2 <sup>3</sup> /4" (70mm)	55 52 56	65 52 56 56 72	65 52 56 60 72 72	65 56 60 60 72 72	2³/4" (70mm)
3 <sup>1</sup> /2" (90mm) 3 <sup>1</sup> /2" (90mm) 3 <sup>1</sup> /2" (90mm) 3 <sup>1</sup> /2" (90mm)	7" (175mm) 8" (200mm) 10" (250mm) 12'/2" (315mm)	3 <sup>1</sup> /2" (90mm)	52	75 52 52 56 56	75 56 56 56 60	75 56 72 72 60	31/2" (90mm)
4" (100mm) 4" (100mm) 4" (100mm)	5 <sup>1</sup> /2" (140mm) 7 <sup>1</sup> /2" (190mm) 10 <sup>1</sup> /2" (265mm)		52	52 56	52 56 60	56 72 60	
4 <sup>3</sup> / <sup>8</sup> (110mm) 4 <sup>3</sup> / <sup>8</sup> (110mm) 4 <sup>3</sup> / <sup>8</sup> (110mm)	5" (125mm) 7" (175mm) 10" (250mm)		52	52 56	56 72 60	56 72 60	
4 <sup>3</sup> / <sub>4</sub> " (120mm) 4 <sup>3</sup> / <sub>4</sub> " (120mm) 4 <sup>3</sup> / <sub>4</sub> " (120mm)	4 <sup>1</sup> /2" (115mm) 6" (150mm) 9" (225mm)		52	52 56	56 60 60	56 60 60	5" (125mm)
5" (125mm) 5" (125mm) 5" (125mm)	4" (100mm) 5" (125mm) 7" (175mm)			75 72 72	75 72 72 72 72	75 72 72 72 72	
6" (150mm) 6" (150mm)	3" (75mm) 5 <sup>1</sup> /2" (140mm)			72	72 72	72 72	· 6¹/2" (165mm)
6 <sup>1</sup> /2" (165mm)	5" (125mm)				<mark>85</mark> 72	<mark>85</mark> 72	072 (100mm)

REPAIR UNITS SHOWN BOXED IN RED ARE LIMITED TO CROWN (T-T) AREA ONLY. ALL OTHERS SHOWN IN RED MAY BE USED FOR CROWN OR SIDEWALL INJURIES. NOTE: THIS SECTION REPAIR CHART IS A GUIDELINE ONLY. LOAD, SPEED AND HIGHWAY Application can affect the limitations of section repairs.

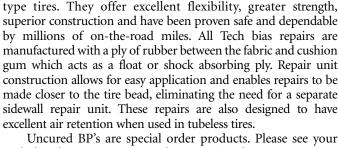
# TECH BP Bias Ply Tire Repairs



602

All Tech low temperature and clothback BP's have Tech's bead label which allows the repair technician to record month, year and other identification for warranty purposes.

600



Tech BP Bias Ply tire repairs can be used on tubeless or tube-

Tech distributor or contact Tech International.

See charts to determine proper size repair unit.

Note: All BP and BPT Bias Ply repair units must be used in conjunction with proper injury filler material. Do not install BP or BPT Bias Ply repair units over open injuries.



Cat. No.	Description	Box Qty.	Dim. (inches)	Dim. (mm)	Plies
600	BP-0	25	<b>2</b> <sup>1</sup> / <sub>4</sub>	60	1
600T	BP-0 in plastic tub	80	<b>2</b> <sup>1</sup> / <sub>4</sub>	60	1
601	BP-1	20	3	75	1
602	BP-2	10	<b>3</b> <sup>5</sup> /8	90	2

Cloth-back repairs available in Cat. No. 603 through Cat. No. 627. Add suffix "C" to catalog number when ordering. Uncured repairs available by special order. Add suffix "U" to catalog number when ordering.



Cat. No.	Description	Box Qty.	Dim. (inches)	Dim. (mm)	Plies
603	BP-3	10	4 x 4	100 x 100	2
604	BP-4	10	5 <sup>5</sup> / <sub>16</sub> x 5 <sup>5</sup> / <sub>16</sub>	130 x 130	4
605	BP-5	10	6 <sup>1</sup> / <sub>2</sub> x 6 <sup>1</sup> / <sub>2</sub>	165 x 165	4
606	BP-6	5	<b>9</b> <sup>9</sup> / <sub>16</sub> <b>x 9</b> <sup>9</sup> / <sub>16</sub>	240 x 240	6
607	BP-7	5	11 <sup>5</sup> /8 x 11 <sup>5</sup> /8	290 x 290	6
608	BP-8	5	13 <sup>5</sup> /8 x 13 <sup>5</sup> /8	340 x 340	6
609	BP-9	3	15 <sup>1</sup> /8 x 15 <sup>1</sup> /8	380 x 380	8
610	BP-10	3	17 <sup>1</sup> /8 x 17 <sup>1</sup> /8	430 x 430	8

Cloth-back repairs available in Cat. No. 603 through Cat. No. 627. Add suffix "C" to catalog number when ordering. Uncured repairs available by special order. Add suffix "U" to catalog number when ordering.



Cat. No.	Description	Box Qty.	Dim. (inches)	Dim. (mm)	Plies
620	BPT-0	10	8 x 8	200 x 200	4
621	BPT-1	5	9 x 9	225 x 225	4
622	BPT-2	5	11 x 11	275 x 275	4
623	BPT-3	5	15 x 15	375 x 375	4
624	BPT-4	5	9 x 9	225 x 225	6
625	BPT-5	5	11 x 11	275 x 275	6
626	BPT-6	5	15 x 15	375 x 375	6
627	BPT-7	3	19 <sup>1</sup> / <sub>2</sub> x 19 <sup>1</sup> / <sub>2</sub>	490 x 490	6

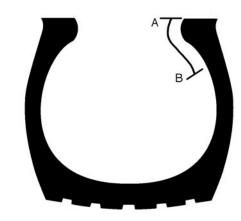
Cloth-back repairs available in Cat. No. 603 through Cat. No. 627. Add suffix "C" to catalog number when ordering. Uncured repairs available by special order. Add suffix "U" to catalog number when ordering.



601







#### **A-B NON-REPAIRABLE AREA**

7.00-8.75	31/4", 80mm
9.00-14.00	4", 100mm
16.00-18.00	5", 125mm
21.00-27.00	6", 150mm
The above dimensions are quidelines only.	

#### TRACTOR A-B NON-REPAIRABLE AREA 41 400

14.9-20.8	4",	100mm
23.1- larger	5",	125mm
The above dimensions are quidelines only		

The above dimensions are guidelines only.

HOW TO USE THIS CHART: For proper repair unit selection, determine the size of the injury in the tire by measuring largest cord area removed. Locate the correct injury size along the top row of this chart. Now locate the tire's ply rating/load range along the extreme left column of the same chart. The repair unit number in the square where these intersect is the recommended repair unit to use.

This chart is available in English or Spanish as a LARGE WALL CHART to place in your repair area (page 55). Ask your Tech Representative or contact Tech International at www.techtirerepairs.com

						00000	00							
	mm inches	3 1/8"	6 1/4"	10 ³/₀"	13 1/2"	20 ³/₄"	25 1"	40 1¹/₂"	50 2"	65 2¹/₂"	75 3"	100 4"	125 5"	150 6"
	4 (B)	BP-0	BP-0	BP-1	BP-2	BP-3	BP-3	BP-4	BP-5					
	6 (C)	BP-0	BP-0	BP-1	BP-2	BP-3	BP-3	BP-4	BP-5	BP-6				
_	8 (D)	BP-0	BP-0	BP-2	BP-3	BP-3	BP-4	BP-4	BP-5	BP-6				
PLY RATING (LOAD RANGE)	10 (E)	BP-0	BP-1	BP-2	BP-3	BP-3	BP-4	BP-5	BP-6	BP-6	BP-7	BP-8		
RAT	12 (F)	BP-0	BP-1	BP-2	BP-4	BP-4	BP-4	BP-5	BP-6	BP-6	BP-7	BP-8		
Z	14 (G)	BP-0	BP-1	BP-3	BP-4	BP-4	BP-5	BP-6	BP-6	BP-7	BP-7	BP-8	BP-10	
۳Ę	16 (H)	BP-0	BP-1	BP-4	BP-4	BP-5	BP-5	BP-6	BP-6	BP-7	BP-7	BP-8	BP-10	
[	18 (J)	BP-0	BP-1	BP-4	BP-5	BP-5	BP-6	BP-6	BP-7	BP-8	BP-8	BP-9	BP-10	
	20 (L)	BP-0	BP-1	BP-4	BP-5	BP-5	BP-6	BP-7	BP-8	BP-8	BP-9	BP-9	BP-10	
[	22 (M)	BP-0	BP-1	BP-4	BP-6	BP-6	BP-7	BP-8	BP-8	BP-8	BP-9	BP-10		

NOTE: THIS SECTION REPAIR CHART IS ONLY A GUIDELINE. LOAD, SPEED, AND APPLICATION OF THE TIRE CAN AFFECT THE LIMITATIONS OF SECTION REPAIRS.

FARM, TRACTOR, SKIDDER

	SIZE OF INJURY — ÍREAD, SHÓULDER AND SIDEWALL														0-0	O, S,		
	mm inches	3 ¹/₀"	6 1/4"	10 ³/₅"	<b>13</b> 1/2"	20 ³/4"	25 1"	40 1¹/₂"	50 2"	65 2¹/₂"	75 3"	100 4"	125 5"	150 6"	175 7"	200 8"	225 9"	250 10"
	4 (B)	BP-0	BP-0	BP-1	BP-2	BP-3	BP-3	BP-4	BP-5	BPT-0	BPT-0	BPT-1	BPT-2	BPT-2	BPT-3	BPT-3		
<u>ر</u>	6 (C)	BP-0	BP-0	BP-1	BP-2	BP-3	BP-3	BP-4	BP-5	BPT-0	BPT-0	BPT-1	BPT-2	BPT-2	BPT-3	BPT-3		
PLY RATING (LOAD RANGE)	8 (D)	BP-0	BP-1	BP-2	BP-2	BP-3	BP-4	BP-4	BP-5	BPT-0	BPT-0	BPT-1	BPT-2	BPT-2	BPT-3	BPT-3	BPT-6	BPT-7
D RA	10 (E)	BP-0	BP-1	BP-2	BP-3	BP-3	BP-4	BP-5	BP-6	BPT-1	BPT-1	BPT-4	BPT-5	BPT-5	BPT-6	BPT-6	BPT-7	BPT-7
LOA	12 (F)	BP-0	BP-1	BP-2	BP-4	BP-4	BP-4	BP-5	BP-6	BPT-4	BPT-4	BPT-4	BPT-5	BPT-5	BPT-6	BPT-7	BPT-7	BPT-7
Ŭ	14 (G)	BP-0	BP-1	BP-4	BP-4	BP-4	BP-5	BP-6	BP-6	BPT-4	BPT-5	BPT-5	BPT-5	BPT-6	BPT-7	BPT-7	BPT-7	
	16 (H)	BP-0	BP-1	BP-4	BP-4	BP-5	BP-5	BP-6	BP-6	BPT-5	BPT-5	BPT-5	BPT-6	BPT-6	BPT-7	BPT-7		

NOTE: THIS SECTION REPAIR CHART IS ONLY A GUIDELINE. LOAD, SPEED, AND APPLICATION OF THE TIRE CAN AFFECT THE LIMITATIONS OF SECTION REPAIRS.

	*REINFORCEMENT REPAIRS SIZE OF INJURY — TREAD, SHOULDER AND SIDEWALL											0.00	0ț	50
ING NGE)	mm inches	3 ¹/ଃ"	6 1/4"	10 ³/8"	13 1/2"	<b>20</b> ³/₄"	25 1"	40 1¹/₂"	50 2"	65 2¹/₂"	75 3"	100 4"	125 5"	150 6"
24	8-12 (D-F)		BP-0	BP-1	BP-2	BP-3	BP-3	BP-4	BP-4	BP-5	BP-6	BP-7	BP-8	
PLY R.	14-18 (G-J)		BP-0	BP-1	BP-2	BP-4	BP-4	BP-5	BP-5	BP-6	BP-6	BP-7	BP-8	
LC P	20-22 (L-N)		BP-0	BP-2	BP-4	BP-5	BP-5	BP-6	BP-6	BP-7	BP-7	BP-8	BP-9	

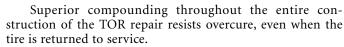
\*INJURIES THROUGH 25% BUT LESS THAN 75% OF THE TIRE BODY REQUIRE BOTH HOLE FILLING MATERIAL AND REINFORCING REPAIRS. NOTE: THIS REINFORCEMENT CHART IS ONLY A GUIDELINE. LOAD, SPEED, AND APPLICATION OF THE TIRE CAN AFFECT THE LIMITATIONS OF REPAIRS.

### TECH Off Road & Skidder Repairs for Bias Tires

Tech TOR's repair injuries up to 11" (275mm) in 60 plus ply offthe-road tires. One-piece construction provides easier installation, and eliminates the need for piggyback applications.

Specially designed plies dissipate fabric end stress, and provide maximum flexibility and strength.





To obtain optimum adhesion results with all vulcanizing systems, TOR's are available in uncured, cloth-back and low temperature chemical cure units.


Tech TOR's provide permanent repairs for tubeless or tubetype tires, and repair injuries in the shoulder, sidewall or crown.


All low temperature and cloth-back TOR's have Tech's bead label which allows the repair technician to record month, year and other identification for warranty purposes.

Note: All Tech TOR and skidder repair units must be used in conjunction with the appropriate injury filler material. Do not use TOR repair units over open injuries.



Cat. No.	Description	Plies	Box Qty.	Dim. (inches)	Dim. (mm)
386	TOR-1	2	10	75/16	180
387	TOR-2	4	10	<b>8</b> <sup>1</sup> / <sub>8</sub>	205
388	TOR-3	4	5	<b>9</b> <sup>3</sup> / <sub>8</sub>	230
389	TOR-4	6	5	<b>11</b> <sup>1</sup> / <sub>4</sub>	285
390	TOR-5	6	5	<b>13</b> <sup>3</sup> / <sub>8</sub>	340
391	TOR-6	6	3	1515/16	380
392	TOR-7	8	1	171/4	430
393	TOR-8	8	1	<b>19</b> <sup>15</sup> / <sub>16</sub>	480
394	TOR-9	10	1	<b>21</b> <sup>1</sup> / <sub>4</sub>	530
395	TOR-10	10	1	<b>23</b> <sup>1</sup> / <sub>4</sub>	585
396	TOR-11	10	1	243/4	620







Cat. No.	Description	Plies	Box Qty.	Dim. (inches)	Dim. (mm)
386U	U-TOR-1	2	10	6 <sup>1</sup> / <sub>4</sub>	155
387U	U-TOR-2	4	10	<b>7</b> <sup>1</sup> / <sub>4</sub>	180
388U	U-TOR-3	4	5	<b>8</b> <sup>1</sup> / <sub>4</sub>	205
389U	U-TOR-4	6	5	<b>10</b> <sup>1</sup> / <sub>4</sub>	255
390U	U-TOR-5	6	5	<b>12</b> <sup>1</sup> / <sub>4</sub>	305
391U	U-TOR-6	6	3	<b>14</b> <sup>1</sup> / <sub>4</sub>	355
392U	U-TOR-7	8	1	<b>16</b> <sup>1</sup> / <sub>4</sub>	405
393U	U-TOR-8	8	1	<b>18</b> <sup>1</sup> / <sub>4</sub>	455
394U	U-TOR-9	10	1	20 <sup>1</sup> / <sub>4</sub>	505
395U	U-TOR-10	10	1	<b>22</b> <sup>1</sup> / <sub>4</sub>	555
396U	U-TOR-11	10	1	<b>23</b> <sup>1</sup> / <sub>4</sub>	580
<u></u>					

Cloth-back repairs available. Add suffix "C" to catalog number when ordering.

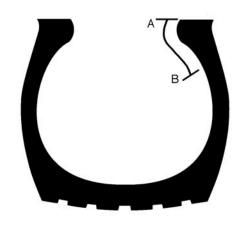


Bias ply skidder repairs are designed to meet the demands for repairing all bias ply skidder tires. They are extremely flexible yet strong. Skidder repairs are available for chemical applications, Thermacure (heat) applications and uncured vulcanizing applications.

Chemical Cat No.	Thermacure Cat No.	Uncured Cat. No.	Ply Rating	Box Qty.
SK12	SK12R	SK12U	6	12
SK16	SK16R	SK16U	6	6
SK20	SK20R	SK20U	6	6
SK24	SK24R	SK24U	8	3

### TECH Off Road & Bias Skidder Repair Charts

This chart is available in English or Spanish as a LARGE WALL CHART to place in your repair area. See page 55 or contact Tech International at www.techtirerepairs.com



#### BIAS SKIDDER A-B NON-REPAIRABLE AREA SECTION WIDTH

14.9-20.8	4",	100mm
23.1 and larger	5",	125mm
The above dimensions are guidelines only		

### OTR A-B NON-REPAIRABLE AREA

SECTION WIDTH		
16.00-18.00 (20.5-23.5)	5",	125mm
26.00-27.00 (26.5-33.5)	6",	150mm
30.00-33.00 (37.25-37.5)	7",	175mm
36.00 and larger	8",	200mm
The above dimensions are quidelines only		

The above dimensions are guidelines only

### **BIAS SKIDDER REPAIR CHART**

INJURY SIZE IN INCHES / MM	12*	PLY RATING 14	16 - 18
4" / 100	12	12	12
5" / 125	12	12	16
6" / 150	12	16	16
7" / 175	16	16	20
8" / 200	16	20	20
9" / 225	20	20	24
10" / 250	20	24	24
11" / 275	24	24	24
12" / 300	24	24	24

\*For 6 to 10 ply rated tires and injuries smaller than above chart, refer to the BPT Tractor Chart on page 13.

### TOR (TECH OFF ROAD) BIAS REPAIR CHART

INJURY SIZE IN				-	PLY RA	TING					
INCHES/ MM	6-8	10-12	14-16	18-20	22-24	26-28	30-36	38-44	46-50	52-58	60+
<sup>1</sup> / <sub>2</sub> / 13	1	1	1	2	2	2	2	2	2	2	3
1 / 25	2	2	2	2	2	2	2	2	3	3	4
1 <sup>1</sup> / <sub>2</sub> / 40	2	2	2	2	2	3	3	3	4	4	5
2 / 50	2	2	3	3	3	3	3	3	4	4	5
2 <sup>1</sup> / <sub>2</sub> / 65	2	2	3	3	3	4	4	4	5	5	6
3 / 75	3	3	4	4	4	5	5	6	6	6	7
4 / 100		4	4	4	5	5	6	6	7	7	8
5 / 125			4	5	5	6	6	7	8	8	8
6 / 150			5	5	6	7	7	8	8	8	9
7 / 175				6	7	7	8	8	9	10	10
8 / 200					7	8	9	9	10	10	11
9 / 225					8	8	9	9	10	11	11
10 / 250						9	9	10	11	11	11

### **TREAD INJURIES ONLY**

11 / 275			9	10	10	11	11	11
12 / 300			10	10	10	11	11	

**HOW TO USE THIS CHART:** For proper repair selection, determine the size of the injury in the tire by measuring the largest cord area removed. Locate the correct injury size along the left column of this chart. Now locate the tire's ply-rating along the top row of the same chart. The unit number in the square where these intersect is the recommended repair unit to use.

### TECH FermaCure® Inside/ Outside Reinforced Repairs

Tech Permacure and Permacure II repairs utilize an exclusive nylon reinforced design that makes applying repairs easier—virtually eliminating cutting, resulting in less labor time and a durable, permanent repair. Tech's unique cushion gum flows and cures into cracks and crevices and actually vulcanizes to the tire itself. Permacure II repair units are excellent for smaller injuries.



Close-up of tire containing 950 Permacure repairs. Tire was run for 80,000 miles (128,720 km) at 50 mph (80 kph) without a single PERMACURE repair unit failure.

Permacure and Permacure II repairs can be used in the crown, shoulder and sidewall areas of all radial and bias tubeless passenger, truck, agricultural, ATV and off-the-road tires.

They can be used as an injury filler material and then backed up with the appropriate repair unit. Tech Permacure and Permacure II repairs can easily be applied using the Tech Permacure Tool and Needles. The exclusive tool design and needle eliminate cutting of Permacure repairs and makes applications into the tire easier.

The Permacure Tool comfortably fits the contour of the hand.

Heavy-duty stainless steel needles will not



The unique gooseneck handle design comfortably fits the contour of the hand and allows both hands to be used for stronger grip and easier entry of the Permacure repairs.

rust and have a longer life. The Permacure Tool features a tightening screw on one side that allows the tool to accept the truck, passenger or earthmover replacement needles.

The Tech Permacure Tool (Cat. No. 925T) comes with a truck needle. (Cat. No. 925E comes with E.M. needle.)

Note: Industry recommendations state that the tire should be demounted and repaired from the inside using suitable rubber vulcanizing material and appropriate repair unit on the innerliner.



-	PERMACURE, PERMACURE II REPA	IRS
Cat. No.	Description	Box Qty.
220	3 <sup>3</sup> / <sub>4</sub> ", 95mm PERMACURE II REPAIRS	50
222	3 <sup>3</sup> / <sub>4</sub> ", 95mm PERMACURE REPAIRS	50
911	PERMACURE WRENCH	
903	STEEL T-HANDLE CUTTER (shown on page 27)	
903RC	REPLACEMENT STEEL CUTTER (shown on page 2)	7)
915	SPIRAL CEMENT TOOL	
925	PERMACURE PASSENGER TOOL	
926	PERMACURE PASSENGER REPLACEMENT NEED	LE





#### PERMACURE REPAIRS

Cat. No.	Description	Box Qty.
224	51/8", 130mm PERMACURE REPAIRS	40
270	CARBIDE CUTTER	
911	PERMACURE WRENCH	
914	SPIRAL CEMENT DRILL TOOL	
915	SPIRAL CEMENT TOOL	
925T	PERMACURE TRUCK TOOL	
927	PERMACURE TRUCK REPLACEMENT NEEDLE	

### TECH FermaCurre<sup>®</sup> Inside/ Outside Reinforced Repairs & Repair Kits

Tech Truck Permacures (5<sup>1</sup>/<sub>8</sub>", 130mm) and Tech E.M. Permacures (7<sup>1</sup>/<sub>2</sub>", 190mm) utilize an exclusive nylon reinforced design that makes applying repairs easier—virtually eliminating cutting and resulting in less labor time and a durable, permanent repair.

Permacures can be used in the crown, shoulder and sidewall areas of all radial and bias tubeless truck and off-the-road equipment tires. Truck Permacures are engineered for both on-the-wheel and demounted tire repairs. They should be used as an injury filler material and then backed up with an appropriate repair unit. Permacures make excellent repairs when used in any retread process.



Actual cross-section photo of 5 Tech Permacures which have vulcanized together forming a solid rubber unit.

Note: Industry recommendations state that the tire should be demounted and repaired from the inside using suitable rubber vulcanizing material and appropriate repair unit on the innerliner.





Cat. No.	Description	Box Qty.
226	7 <sup>1</sup> /2", 190mm PERMACURE REPAIRS	25
911	PERMACURE WRENCH	
915	SPIRAL CEMENT TOOL	
916	GIANT SPIRAL CEMENT TOOL	
925E	PERMACURE EARTHMOVER TOOL	
928	PERMACURE EARTHMOVER REPLACEMENT NE	EDLE



#### PERMACURE KITS

### 

No. 215 PERMACURE REPAIR KIT BOX contains:

- No. 220/222 Combination box of Permacure repairs contains 25-220 Permacure II repairs and 25-222 Permacure repairs
- No. 770 Flow-Seal Vulcanizing Fluid
- No. 911 Permacure Wrench
- No. 915 Spiral Cement Tool
- No. 925
   Permacure Tool w/Passenger Needle
   No. 926
   Permacure Passenger Replacement Needle

### 00 00\*0

#### No. 216 PERMACURE REPAIR KIT BOX contains:

- No. 224 Permacure Repairs
- No. 770
   Flow-Seal Vulcanizing Fluid
   No. 911
   Permacure Wrench
- No. 911 Permacure Wrench
   No. 914 Spiral Cement Drill Tool
- No. 914 Spiral Cement Drill No. 915 Spiral Cement Tool
- No. 925T Permacure Tool w/Truck Needle
- No. 927 Permacure Replacement Needle

### TECH Flow-Seal® Inserts, Self-Vulcanizing Inside/Outside Repairs

You can repair small injuries in tubeless tires fast and easy with Tech Flow-Seal Inserts. Unique gray cushion gum flows into the injury and completely seals the innerliner as well as broken cord and cable ends. The insert permanently vulcanizes to the tire, and the tire is immediately ready for use. Flow-Seal Inserts are ideal for use in both bias and steel belted radial tires.



These inserts are designed for demounted tires and are also excellent repairs when used in any retread process. They can be used to fill an injury and are very effective when backed up with the appropriate repair unit.

Tech Insert-O-Matic tool, Cat. No. 920, and Insert-O-Mates, Cat. No. 203 make inserting repairs fast and easy. Insert-O-Mates fit on the end of the Insert-O-Matic tool, allowing the insert to be easily applied into the tire.


Note: Industry recommendations state that the tire should be demounted and repaired from the inside using a suitable rubber vulcanizing material and appropriate repair unit on the innerliner.



Actual cross-section photo of an Insert in a steel belted radial tire that was run 50,000 miles (81,000km) on a test wheel. The repair unit was still securely in place and tire remained leak-free.

#### FLOW-SEAL INSERTS

Cat. No.	Description	Box Qty.
202	MINI MENDER (not shown)	50
203	INSERT-O-MATE PLASTIC TIPS	20
204	ROUND INSERTS 2", 50mm	40
205	MAXI MENDER (not shown)	40
206	OVAL INSERTS 2", 50mm	40
903	STEEL T-HANDLE CUTTER (not shown)	
903RC	REPLACEMENT STEEL CUTTER (not shown)	
915	SPIRAL CEMENT TOOL	
920	INSERT-O-MATIC TOOL	
921	PASSENGER REPLACEMENT NEEDLE	
920	INSERT-O-MATIC TOOL	







#### FLOW-SEAL INSERTS

. = •		
Cat. No.	Description	Box Qty.
208	ROUND TRUCK INSERTS 3 <sup>3</sup> / <sub>4</sub> ", 95mm	20
209	OVAL TRUCK INSERTS 33/4", 95mm	20
903	STEEL T-HANDLE CUTTER (not shown)	
903RC	REPLACEMENT STEEL CUTTER (not shown)	
920	INSERT-O-MATIC TOOL	
923	INSERT-O-MATIC TRUCK NEEDLE	

NOTE: When applying 208 and 209 inserts, the 923 truck needle must replace 921 needle which comes in a 920 Insert-O-Matic Tool.



FLOW-SEAL INSERTS

Cat. No.	Description	Box Qty.
211	ROUND INSERTS 71/2", 190mm	25
212	OVAL INSERTS 9", 225mm	15
217	GIANT OVAL INSERTS 81/4", 210mm	10
905	HEAVY-DUTY INSERT TOOL 9", 225mm	
916	GIANT SPIRAL CEMENT TOOL	

## TECH **Repair Kits**

883 885 880





#### Tech offers an exciting array of repair kits, each designed for a specific repair application. Each kit contains all the necessary products to assure a complete, permanent repair.

#### **MOTORCYCLE, ATV & RUBBER REPAIR KITS**

#### No. 880 MOTORCYCLE TUBELESS TIRE REPAIR KIT for shop use contains:

- 1 Box—No. 250UL Uni-Seal Ultras
- 1 Box—No. 251UL Uni-Seal Ultras 1-No. 261 Uni-Seal cutter
- 1—No. 704A Rub-O-Matic
- 1-No. 760 Chemical Vulcanizing Fluid
- 1—No. 915 Spiral Cement Tool
- 1—No. 933 rubber scraper 1—No. 935 combination
- buffer/stitcher

Packed in a heavy-duty plastic box with handle

#### No. 885 ATV REPAIR KIT contains:

- 8—220 Permacure<sup>®</sup> repairs
- 2—16g CO2 cartridges
- Brass CO2 discharge fitting\*\* T-handle spiral cement tool with
- insert needle 10ml tube of Tech Chemical
- Vulcanizing Fluid
- Knife for trimming off repairs
- All in an easy carry pouch
- \*GC16—16g CO2 replacement cartridges available. \*\*PSVA—Brass CO2 discharge fitting replacements available.

#### PTK PERFORMANCE TIRE KIT

No. 898 PERFORMANCE TIRE KIT. A complete kit for Uni-Seal repair of

- 1 Box—No. 249W Uni-Seal Plus
- Box-No. 250UL Uni-Seal Ultras 1 Box-No. 251UL Uni-Seal Ultras
- 1--No. 269 1/16" (1.5mm) carbide
- cutter ■ 1—No. 270P 1/8" (3mm) carbide
- cutter 1—No. 271P 1/4" (6mm) carbide
- cutter 1-No. TRT104 Injury Measuring
- Tool
- 1—No. 704A Rub-O-Matic aerosol
- 1—No. 738 Security Coat
   1—No. 760 Chemical Vulcanizing
- Fluid
- -No. S1032 Air Buffer 2,600 RPM with exhaust kit and quick chuck
- 1—No. S1040 Quick Change
- Adaptor for 270 carbide cutter
- -No. S1041 Quick Change
- Adaptor for 271 carbide cutter

#### TRUCK NAIL HOLE REPAIR KIT

No. 896 TRUCK NAIL HOLE REPAIR KIT. A complete kit for road service and repairing of nail holes in both radial and bias tires, with tool box, contains:

- I Box—No. 170 (CT-20) radial
- repairs 1 Box—No. 111 All Purpose repairs
   1 Box—No. 251 ¼" (6mm)
- Uni Seal stems 1 Box-No. 251/38 3/8" (9mm)
- Uni Seal stems ■ 1—No. 271 1/4" (6mm) carbide
- cutter 1—No. 271/38 <sup>3</sup>/<sub>8</sub>" (9mm) carbide
- cutter 1—No. TRT105 Injury Measuring
- Tool
- 1—No. 704A Rub-O-Matic aerosol 1—No. 738 Security Coat
- 1—No. 760 Chemical Vulcanizing Fluid
- 1—No. S1032 Air Buffer 2,600 RPM with exhaust kit and quick chuck
- 1—No. S1035 Air Drill 500 RPM with exhaust kit and quick chuck
- 1—No. S1041 Quick Change Adaptor for 271 carbide cutter
- 1-No. S1041/38 Quick Change Adaptor for 271/38 carbide cutter

- No. 883 TUBELESS ON-THE-WHEEL ATV CONSUMER KIT contains:
- 10—No. 204 Flow-Seal Inserts
- -10ml tube of Vulcanizing Fluid
- -No. 900 insert tool 1–

#### No. 860 TECHTIGHT RUBBER/ CYCLE REPAIR KIT (not shown)

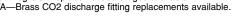
- contains:
- 3—No. 16 tube repairs -rubber repair stock which can ■ 1-
- be cut to proper size
- 1—10ml Vulcanizing Fluid
- 1—metal buffer

Rubber/Cycle repair kit comes packaged in a convenient display dispenser which contains ten kits

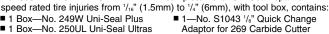
### No. 872 MOTOR KIT NO. 2

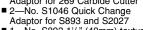
**NAILHOLE INSERTS & REPAIR KITS** 

- (not shown) contains:
- 8—No. 11 tube repairs
- 2—No. 12 tube repairs ■ 2—No. 17 tube repairs
- 1—No. 18 tube repair
- 20ml Vulcanizing Fluid
- ■1-metal buffer









- 1—No. S893 11/2" (40mm) texture brush
- 1-No. S2027 2" mini contour wheel
- 1—No. 910 cement tool ■ 1—No. 911 allen wrench for quick adaptors
- 1—No. 913 slip joint pliers
- 1– -No. 915 spiral cement tool
- 1—No. 933 rubber scraper 1—No. 936  $\frac{1}{8}$  (3mm) stitcher **■** 1-
- 1 Box-No. 951 white paint sticks, 12 pack
- 1—No. UVEXB blue safety glasses
- 1—No. TK knife
   1—No. RM-4 repair manual
- -No. RM-13 repair manual
- 1—No. RCD1 nailhole repair CD

19

■ 2—No. S1046 Quick Change

- Adaptor for S892 and RH102
- 1—No. S892 3" soft wire brush
   1—No. RH102 Rubberhog flared
- buffing wheel ■ 1—No. 919 pointed awl
- 1—No. 915 spiral cement tool

1—No. 913 slip joint pliers 1—No. 940 skiving knife
 1 Box—No. 951 white paint sticks,

12 pack ■ 1-

adaptors

tools

170

1-111

-No. 933 rubber scraper 1– 1—No. 936 <sup>1</sup>/<sub>8</sub>" (3mm) stitcher

-No. 912 allen wrench for air

1—No. 911 allen wrench for quick

■ 1—No. UVEXB blue safety glasses

1-No. 170TM repair template for

-No. 111TM repair template for

■ 1—No. RT-12 repair video 2-Piece

Repair Method 1—No. RM-5 repair manual

2-Piece Repair Method

## **TECH** Vulcanizing Fluids, Cleaners & Mounting Compounds

Tech Chemical Vulcanizing Fluid and Rub-O-Matic<sup>\*</sup> contain no CFC's and are more environmentally friendly than chemicals with CFC's. Rub-O-Matic<sup>\*</sup> removes contamination from the inner liner quick and easy. Tech's Atomizer is a refillable, rechargeable sprayer which uses clean, dry air as the propellant for Tech chemicals. Fast-drying Tech Chemical Vulcanizing Fluid cures tire and tube repairs with or without heat.





Rim Ease<sup>™</sup> Tire Mounting Lubricant has improved lubrication for easier tire mounting/demounting applications. Lubricates entire wheel to provide better fit between tire and rim. Contains no silicone or petroleum solvents. Excellent lubricant for expandable hubs. Rust inhibitor added.

Tire and Tube Mounting Compound is an excellent bead pack and lubricant. Rust inhibitor added.

Heavy Duty Blue Vulcanizing Fluid is an extra thick vulcanizing fluid for hot or cold application. This formula works well with single coat coverage when applying large bias or radial repairs in tubeless or tube-type tires, and for any hard gum repair applications.

#### TECH VULCANIZING FLUIDS

Cat. No.	Description
760	CHEMICAL VULCANIZING FLUID, 8 oz., 235ml can with brush top
761	CHEMICAL VULCANIZING FLUID, 1 qt., 945ml can
762	CHEMICAL VULCANIZING FLUID, 1 gal., 3.8 liter can (not shown)
763	CHEMICAL VULCANIZING FLUID, 55 gal., 209 liter drum (not shown)
765*	CHEMICAL VULCANIZING FLUID, 50ml tube, box of 24
766*	CHEMICAL VULCANIZING FLUID, 20ml tube, box of 24
767*	CHEMICAL VULCANIZING FLUID, 10ml tube, box of 24
768	FLOW-SEAL VULCANIZING FLUID, 8 oz., 235ml can with brush top For insert use only.
770	FLOW-SEAL VULCANIZING FLUID, 7 oz., 205ml with flip top dispenser
775	HEAVY DUTY BLUE VULCANIZING FLUID 8 oz., 235ml can with brush top
776	HEAVY DUTY BLUE VULCANIZING FLUID 1 qt., 945ml can with brush top
1082	TEMVULC brush type vulcanizing and retread cement for heat vulcanizing applications. 1 qt., 945ml can

\*All tubes of Tech Chemical Vulcanizing Fluid come packaged in self-merchandising display cartons. Sold in full box quantities of 24 only.

#### **RUB-O-MATIC®**

Cat. No.	Description
704	RUB-O-MATIC, 1 qt., 945ml can
704A	RUB-O-MATIC in aerosol spray can, 11.75 oz., 336g
704G	RUB-O-MATIC, 1 gal., 3.8 liter can
704-5G	RUB-O-MATIC, 5 gal., 19 liter bucket (not shown)
704-55G	RUB-O-MATIC, 55 gal., 209 liter drum (not shown)
975	ATOMIZER, 16 oz., 453.6g, refillable sprayer

### TIRE AND TUBE MOUNTING/DEMOUNTING COMPOUNDS, LUBRICANTS AND APPLICATORS

Cat. No.	Description
720	RIM EASE <sup>™</sup> TIRE MOUNTING LUBRICANT for all tire mounting/demounting applications, 1 gal., 3.8 liter bottle
720-5G	RIM EASE <sup>™</sup> TIRE MOUNTING LUBRICANT for all tire mounting/demounting applications, 5 gal., 19 liter bucket (not shown)
720-55G	RIM EASE <sup>™</sup> TIRE MOUNTING LUBRICANT for all tire mounting/demounting applications, 55 gal., 209 liter drum (not shown)
721	MOUNT-O-MATIC concentrate, use mixed with water, 1 pt., 475ml with rust inhibitor
722	TIRE AND TUBE MOUNTING COMPOUND, 8 lb., 3.63kg with rust inhibitor
723	HEAVY DUTY TIRE AND TUBE MOUNTING COMPOUND 25 lb., 11.34kg with rust inhibitor. Excellent for bead packing.
723M	MURPHY'S TIRE AND TUBE MOUNTING COMPOUND 25 lb., 11.34kg with rust inhibitor
725M	MURPHY'S BLACK TIRE AND TUBE MOUNTING COMPOUND 35 lb., 15.91kg with rust inhibitor
783	MOUNTING/DEMOUNTING PASTE, 8 lb., 3.7kg bucket
963	FUNNEL is threaded to fit neck of No. 720 container for easy use of swab
964	SWAB, cotton, 15", 375mm length
965	SWAB, cotton, 11", 275mm length
971	ANGLED LUBE BRUSH for application of Cat. No. 783 Mounting/Demounting Paste



## TECH Chemicals and Cleaners

Bead Breaker frees stubborn beads from rim and simplifies demounting operation.

Bead Sealer seals small leaks between bead and wheel flange.

Security Coat restores overbuff on tubeless tire innerliners.

Tech-Chek concentrate detects hard to locate leaks. Tech Hand Cleaners clean hands after tough work.



#### TECH CHEMICALS Cat. No. Description

Cat. No.	Description
734	BEAD BREAKER, 1 gal., 3.8 liter can
734Q	BEAD BREAKER, 1 qt., 945ml can
734-5G	BEAD BREAKER, 5 gal., 19.0 liter can (not shown)
734-55G	BEAD BREAKER, 55 gal., 209 liter drum (not shown)
735	BEAD SEALER, 1 qt., 945ml can
735G	BEAD SEALER, 1 gal., 3.8 liter can (not shown)
735-5G	BEAD SEALER, 5 gal., 19.0 liter can (not shown)



#### **TECH CHEMICALS**

Cat. No.	Description
706-1	TIRE TALC, 1 lb., .5kg
738	SECURITY COAT overbuff innerliner sealant, 16 fluid oz., 470ml
751	TECH-CHEK concentrate, 1 qt., 945ml bottle
753	AIR TOOL OIL, 1 qt., 945ml container
418-08910	MARKAL EZ BREAK, Anti-Seize, 10 oz., 294ml can with brush in cap
418-08907	MARKAL EZ BREAK, Anti-Seize, 16 oz., 470ml can with brush in cap
969	SPRAY BOTTLE, 16 oz., 470ml
969B	REPLACEMENT SPRAY BOTTLE ONLY, 16 oz., 470ml
969S	REPLACEMENT SPRAYER FOR 969
PB-ATC	AIR TOOL CONDITIONER, net wt. 12 oz., 339g
PB-B	PB BLASTER net wt. 12 oz., 339g



#### **TECH CLEANERS**

Cat. No.	Description
728	HAND SOAP, 1 gal., 3.8 liter container
729	HAND PUMP DISPENSER, for 728 hand soap
730	MEDICATED HAND CLEANER, 4 1/2 lb., 2.05kg can
730C	CITRUS MEDICATED HAND CLEANER, 4 1/2 lb., 2.05kg can
731	HAND CLEANER DISPENSER for use on 730 and 732 cans
732	PUMICE HAND CLEANER, 4 1/2 lb., 2.05kg can
732C	CITRUS PUMICE HAND CLEANER, 4 1/2 lb., 2.05kg can

# **TECH** Storage Cabinets and Workstation



TEP

#### **100 CABINET AND TIRE TENDER**

Cat. No.	Description (Products sold separately)
100	The locking 100 CABINET complements the Uni-Seal tire repair system with material storage area and a Uni-Seal repair tool organizer on the inside of the door. Tool organizer slots will hold the following tools: 910 Cementing Tool 915 Spiral Cement Tool 933 Rubber Scraper RH-102 Contour Wheel 270 Carbide Cutter 271 Carbide Cutter 936 Stitcher 973 Diagonal Pliers Outside dimensions 20.5" x 20.5" x 9" (520mm x 520mm x 225mm)
Cat. No.	Description (Products sold separately)
214	High impact plastic TIRE TENDER (not shown) conveniently carries Flow-Seal inserts, Permacures, cement and tools required for on the wheel repair of tires not for highway service. Container will hold: Nos. 204, 206 Flow-Seal Inserts No. 770, Flow-Seal Vulcanizing Fluid Cementing and inserting tools, No. 915 and No. 920 Extra room for small accessories
200	Empty TIRE TENDER only (not shown)



Cat. No.	Description (Products sold separately)
400	400 CABINET stores and dispenses Tech tube repairs, Centech radial repairs, Uni-Seals, stems, Rub-O-Matic and Tech Vulcanizing Fluid. Bottom drawer can be used for tubeless tire valves and air
	appliances. Dispenses: ■ Nos. 11, 12, and 13 tube repairs
	■ Nos. 165 (CT-10), 167 (CT-12), 169 (CT-14), 170
	(CT-20), 177 (CT-33) or 180 (CT-40) Centech radial
	repairs
	<ul> <li>Stems</li> <li>Uni-Seal Ultras Nos. 250UL and 251UL</li> </ul>
	<ul> <li>Plenty of storage area for additional boxes of repair</li> </ul>
	units, Rub-O-Matic, Vulcanizing Fluid and tools

Outside dimensions 21" x 17" x 12<sup>1</sup>/<sub>2</sub>" (535mm x 430mm x 320mm)





400

FREE-STANDING WORKSTATION eliminates the clutter and disorganization of the repair work area. This easy-to-assemble unit keeps all Tech tire repair tools and materials within easy reach. Nos. 280, 282, 283, 284 and 286 burrs
 Two No. S-872 and one each No. S-873, S-875 and S-879 stones
 Nos. 940, 941, and 942 skiving knives
 No. 913 pliers, wire pullers, crayons ■ No. 938 Security Coat Vulcanizing Fluids, Rub-O-Matic ■  $3^{1}/2^{"}$  (90mm) contour wheel ■  $2^{1}/2^{"}$  (65mm) contour wheel ■ 2" (50mm) encapsulated brush Coarse and fine grit round faced rasps
No. S-896 skive brush
Nos. 270, 270P, 271, 271P, 271/38 and 272 Carbide Cutters
Nos. 261, 262, 263 and 264 Uni-Seal cutters

■ Nos. 918 or 919 awls

### TECH Tools and Accessories



Tech tools and accessories are made of the highest quality materials and are designed to make your tire repair job easier and faster.

#### MISCELLANEOUS TIRE REPAIR TOOLS

Cat. No. Description	
913	SLIP JOINT PLIERS, 8", 200mm
931	WIRE BUFFER—rim/battery terminal
973	DIAGONAL PLIERS, 6", 150mm

#### **INSERT TOOLS**


Cat. No	b. Description
900	INSERT TOOL, 3", 75mm
901	INSERT TOOL, 6", 150mm
905	HEAVY-DUTY INSERT TOOL, 9", 225mm
920	INSERT-O-MATIC TOOL
921	PASSENGER REPLACEMENT NEEDLE
923	INSERT-O-MATIC TRUCK NEEDLE





#### **CEMENT TOOLS & HAND TOOLS**

Cat. No. Description	
910	CEMENT TOOL
914	SPIRAL CEMENT DRILL TOOL
915	SPIRAL CEMENT TOOL
916	GIANT SPIRAL CEMENT TOOL
966	WHITEWALL CLEANING BRUSH with brass bristles
974	INNERLINER BRUSH with stainless steel bristles
TRT105	TIRE INJURY MEASURE TOOL, color coded, allows quick, easy measurement of tire injuries from 1/16", 1.5mm to 1/2", 13mm



### 926 PERMACURE PASSENGER REPLACEMENT NEEDLE

PERMACURE TOOLS Cat. No. Description

911

925

925E

925T

927	PERMACURE TRUCK REPLACEMENT NEEDLE
928	PERMACURE E.M. REPLACEMENT NEEDLE

PERMACURE TRUCK TOOL—Same as No. 925 except longer needle for truck application

PERMACURE ALLEN WRENCH

PERMACURE E.M. TOOL

PERMACURE PASSENGER TOOL



#### STITCHERS AND SCRAPERS

Cat. No.	Description
933	RUBBER SCRAPER
935	STITCHER/BUFFER
936	STITCHER, 11/2", 38mm x 1/8", 3mm
938	STITCHER, 11/2", 38mm x 1/32", 0.8mm
939	STITCHER, 2", 50mm x 1/4", 5mm

### TECH Tools and Accessories



#### TOOL TRAY FOR RIM CLAMP TIRE CHANGERS

#### Cat. No. Description

929 TOOL TRAY fits all swing arm single rim clamp changers (product not included). Tray is made of heavy-duty plastic and mounts high on rear post, keeping dust and debris out of tray and away from any product.



#### TIRE CHANGER PARTS AND ACCESSORIES

Cat. No.	Description
TMR106259	LUBE BUCKET for Model RC 15, 20, 5060 and 5070 (straight)
TMR106572	LUBE BUCKET for Model 4040, 4040SA and 4050 (angle design)
TMR107517	PROTECTIVE LENS COVER for gauge on tire changer
TMR107518	AIR GAUGE for old style tire changer
TMR107985	AIR GAUGE for Model 4040 tire changer

#### MISCELLANEOUS TOOLS AND ACCESSORIES



Cat. No.	Description
944	MX TIRE MOUNTING CLAMP mounts V, H and Z high speed, low profile tires. Heavy duty plastic will not mar or scratch decorative or aluminum wheels
972	CHROME NUT COVER PULLER
977	SOFT HEAD WHEEL WEIGHT HAMMER for installation/removal of coated wheel weights
978	PASSENGER WHEEL WEIGHT HAMMER
979	TRUCK WHEEL WEIGHT HAMMER
988	MOUNTING END PROTECTOR for tire changing tool
989	DEMOUNTING END PROTECTOR for tire changing tool
990	WHEEL RIM GUARD—to prevent scratching and marring of wheel when using lug wrench tools
KEN30606	CHROME NUT COVER PULLER, HEAVY DUTY

### ROUND AND HEX-SHAPED PAINT MARKING CRAYONS, PAINT STICKS AND CRAYON HOLDER

Cat. No.	Description	
948	MARKAL WHITE B-PAINT STICK, 12 per box	
948Y	MARKAL YELLOW B-PAINT STICK, 12 per box	
949	CRAYON HOLDER, designed to fit Tech's hex tire paint marking crayons	
950	YELLOW TIRE CRAYON, 12 per box (not shown)	
951	WHITE PAINT CRAYON, 12 per box	
951R	RED PAINT CRAYON, 12 per box, special order only	
951Y	YELLOW PAINT CRAYON, 12 per box, special order only	
951B	BLUE PAINT CRAYON, 12 per box, special order only	
951G	GREEN PAINT CRAYON, 12 per box, special order only	



## TECH Air Tools & Impact Wrenches



Tech is pleased to offer a full range of Air Tools from Florida Pneumatic. Florida Pneumatic, a 35-year-old company, provides the highest quality products and service available in the industry today. All products are supported by over 100 established factory authorized service centers.

#### **AIR TOOLS AND ACCESSORIES**



CAUTION: Always wear eye protection.



CAUTION: Always wear eye protection.



CAUTION: Always wear eye protection.

Cat. No.	Description	
S990 RAPID ACTION AIR HAMMER recommended tool for agric truck and OTR repair installation. Develops 3,700 strikes pr minute at 90 p.s.i. Comes with safety chuck holder.		
S991	REPLACEMENT SAFETY CHUCK HOLDER	
S992	REPAIR INSTALLATION HAMMER 1/2", 15mm diameter	
S1032	LOW RPM GEAR HEAD REAR EXHAUST AIR BUFFER Ideal for preparing all rubber surfaces. Three gear head produces 2600 max. rpm at 90 psi. Complete with exhaust hose and quick change chuck.	
S1035	500 RPM REVERSIBLE DRILL excellent for removing damaged rubber and steel. Complete with quick change chuck and exhaust kit. For use with carbide cutters 269-272, max. 90 psi.	
FP-708	HIGH RPM, REAR EXHAUST AIR BUFFER Excellent for preparing steel cables. 20,000 max. rpm at 90 psi. Complete with Jacobs chuck exhaust kit.	
FP-755	LOW RPM, GEAR HEAD REAR EXHAUST AIR BUFFER ideal for preparing all rubber surfaces. 4500 max. rpm at 90 psi. Threaded arbor <sup>3</sup> /s <sup>a</sup> , 24 thread. Optional S1037 rear exhaust kit available.	

#### FLORIDA PNEUMATIC IMPACT GUNS & RATCHETS

Cat. No.	Description	Max Torque (90 PSI)	Weight (lb. / kg)	Length (in. / mm)	Air Cons (CFM)
FP-700	1/2" IMPACT LOW NOISE	700 ft./lbs.	4.5 / 2.1	7 / 178	18
FP-700L	1/2" IMPACT LOW NOISE	700 ft./lbs.	4.5 / 2.1	7 / 178	18
FP-730	3/8" RATCHET	60 ft./lbs.	2.5 / 1.2	10.5 / 267	4
FP-744	<sup>1</sup> / <sub>2</sub> " IMPACT	500 ft./lbs.	5.75 / 2.6	8.5 / 216	8
FP-744L	<sup>1</sup> /2" IMPACT, 2" ANVIL	500 ft./lbs.	6.0 / 2.7	9.25 / 235	8
FP-744HL	<sup>1</sup> / <sub>2</sub> " IMPACT, 2" ANVIL HANDLE EXHAUST	550 ft./lbs.	6.0 / 2.7	9.25 / 235	8
FP-746L	<sup>1</sup> / <sub>2</sub> " IMPACT	620 ft./lbs.	6.0 / 2.7	9.25 / 235	8
FP-775C	<sup>3</sup> / <sub>4</sub> " IMPACT WRENCH	900 ft./lbs.	11 / 5	9.25 / 235	8

#### FLORIDA PNEUMATIC LARGE IMPACT GUNS & ACCESSORIES

Cat. No.	Description	Max Torque (90 PSI)	Weight (Ib. / kg)	Length (in. / mm)	Air Cons (CFM)
FP-792L	1" SUPER DUTY	1800 ft./lbs.	24 / 10.9	20 / 508	12
FP-794L	1" HEAVY DUTY	1400 ft./lbs.	30 / 13.6	22 / 559	12
FP-794LS	1" HEAVY DUTY SPLINE DRIVE	1400 ft./lbs.	30 / 13.6	22 / 559	12
WH1212	<sup>1</sup> /2", 2 FT. WHIP HOSE	<sup>1</sup> / <sub>2</sub> " I.D. hose with <sup>1</sup> / <sub>2</sub> " male fittings (not shown)			
WH1238	2 FT. WHIP HOSE	1/₂" I.D. hose with 3/8" male fittings (not shown)			
WH3814	2 FT. WHIP HOSE	$^{3/_{8}"}$ I.D. hose with $^{1/_{4}"}$ male fittings (not shown)			

\*Impact wrench covers available.

\*Quick couplers available, see page 50.

## TECH Air Tools and Accessories

Tech offers a complete line of air buffers and accessories, eye protection and repair light.



CAUTION: Always wear eye protection.

#### AIR TOOLS AND EYE PROTECTION

Cat. No.	Description
S918	POLYCARBONATE GLASSES (not shown)
S921	COMPLETE FACE SHIELD
S922	REPLACEMENT SHIELD FOR S921
S999	QUICK SPIFF AIR POWERED VACUUM Self contained one piece vacuum comes with 16", 400mm hose, 3", 75mm dust brush and 9", 225mm crevice tool.
S1036	LOW RPM, GEAR HEAD REAR EXHAUST AIR BUFFER Ideal for preparing all rubber surfaces. 4000 max. rpm at 90 psi. Threaded arbor <sup>3</sup> / <sub>8</sub> ", 24 thread. Optional S1037 rear exhaust kit available.
S1037	REAR EXHAUST KIT for use with S1032, S1035, S1036, S1039 and SLP6550.
S1039	HIGH RPM, REAR EXHAUST AIR BUFFER Excellent for preparing steel cables. 22,000 max. rpm at 90 psi. Threaded arbor 3/e", 24 thread. Optional S1037 rear exhaust kit available.
SLP6550	3,500 RPM HIGH TORQUE SKIVING AIR BUFFER Threaded arbor <sup>3</sup> / <sub>6</sub> " with quick chuck. Made in U.S.A.
UVEXB	UVEX ASTROSPEC 3000 SAFETY GLASSES with blue frame


#### ADAPTORS, CHUCKS AND ACCESSORIES

Cat. No. Description



CAUTION: Always wear eye protection.

Beechpiten		
DRILL CHUCK AND KEY for all Tech air buffers and drill		
QUICK CHANGE ADAPTOR for No. 270 and No. 270P carbide cutters. For use in S1045 quick change chuck.		
QUICK CHANGE ADAPTOR for No. 271 and No. 271P carbide cutters. For use in S1045 quick change chuck.		
QUICK CHANGE ADAPTOR designed to accept a No. 271/38 and No. 272 carbide cutter. (not shown) Use 912 Allen Wrench for tightening. (not shown)		
'/a" QUICK CHANGE ADAPTOR permits use of tools with '/a", 3mm shank to be adapted to S1045 chuck.		
'/4" QUICK CHANGE ADAPTOR permits use of tools with '/4", 6mm shank to be adapted to S1045 chuck.		
QUICK CHANGE CHUCK used with S1040–S1047XL for fast, easy removal of buffer accessories. For all Tech air buffers and drill.		
QUICK CHANGE SHORT ADAPTOR <sup>3</sup> / <sub>8</sub> ", 24 thread. One flat washer, one nut included. <sup>1</sup> / <sub>2</sub> ", 13mm thread length.		
QUICK CHANGE ADAPTOR for RSB-3 brush (not shown)		
QUICK CHANGE LONG ADAPTOR <sup>3</sup> / <sub>8</sub> ", 24 thread. One flat washer, one nut included. 1", 25mm thread length.		
QUICK CHANGE EXTRA LONG ADAPTOR $\frac{9}{8}$ , 24 thread adaptor. $\frac{19}{4}$ , 45mm thread length. Two nuts and one flat washer included. For rasps, buffing wheels and brushes where extra length is required.		
DRILL CHUCK SHORT ADAPTOR $1^{1/2^{"}}$ , 40mm, $3^{/_{9}^{"}}$ , 24 thread. For use with S1010 drill chuck.		
DRILL CHUCK LONG ADAPTOR 2 <sup>9</sup> /4", 70mm, <sup>3</sup> /8", 24 thread. Two nuts included.		



#### **REPAIR LIGHT AND PARTS**

Cat. No.	Description
S1055N FLUORESCENT REPAIR LIGHT 110V only, 25 ft., 7.5m power cord	
S1056	FLUORESCENT REPLACEMENT BULB
S1057	REPLACEMENT SHIELD


## TECH/ **SHERBO** Carbide Cutters, **Carbide Burrs** and Buffing Stones for **Steel Cables**

271P 270P

way to minimize the size of the injury.

passenger and light truck tires. Not for use in truck tires.

CAUTION: Always wear eye protection.



CAUTION: Always wear eye protection.





#### CAUTION: Always wear eye protection

### SMALL CARBIDE CUTTERS AND HIGH SPEED STEEL CUTTER FOR PASSENGER AND LIGHT TRUCK TIRES ONLY

Tech diamond-cut Carbide Cutters and Burrs are innovative skiving tools. They are used to remove damaged steel cables and loose wire in radial tires and are a quick and efficient

Tech's steel T-Handle cutter properly prepares 1/8", 3mm and 1/4", 6mm injuries in

Sherbo buffing stones for steel constructed tires are used to remove all loose steel wire around a tire injury. Stones are Aluminum Oxide hardbound 60-grit, mounted on steel shafts.

Cat. No	Cat. No. Description				
*270P	CARBIDE CUTTER, 2", 50mm length, for 1/8", 3mm injuries				
*271P	CARBIDE CUTTER, 3", 75mm length, for 1/4", 6mm injuries				
903	STEEL T-HANDLE CUTTER to prepare <sup>1</sup> / <sub>8</sub> ",3mm and <sup>1</sup> / <sub>4</sub> ", 6mm injuries. Cutting surface length: 2 <sup>3</sup> / <sub>8</sub> ", 60mm. Diameter: <sup>3</sup> / <sub>8</sub> ", 5mm. Not for use in truck tires.				
903RC	STEEL REPLACEMENT CUTTER only				

\*1200 rpm maximum

#### **CARBIDE CUTTERS**

Cat. No.	Description			
*269	CARBIDE CUTTER, 3", 75mm length for 1/16", 1.5mm injuries (not shown)			
*270	CARBIDE CUTTER, 3", 75mm length for 1/8", 3mm injuries			
*271	CARBIDE CUTTER, 4", 100mm length for 1/4", 6mm injuries			
*271/38	CARBIDE CUTTER, 4 <sup>9</sup> / <sub>16</sub> ", 120mm length for <sup>3</sup> / <sub>8</sub> ", 10mm injuries			
*272	CARBIDE CUTTER, 5", 125mm length for 1/2", 13mm injuries			
*1200 rp	*1200 rpm maximum			

#### **CARBIDE CUTTER KIT**

- No. 275 CARBIDE CUTTER KIT contains:
- -No. 270 Carbide Cutter with S1040 Adaptor. Cutter diameter <sup>1</sup>/<sub>8</sub>", 3mm -No. 271 Carbide Cutter with S1041 Adaptor. Cutter diameter <sup>1</sup>/<sub>4</sub>", 6mm
- 1--No. 271/38 Carbide Cutter with S1041/38 Adaptor. Cutter diameter 3/8", 10mm ■ 1--No. 272 Carbide Cutter with S1041/38 Adaptor. Cutter diameter 1/2", 13mm
- Above adaptors to be used with S1045 Quick Change chuck.

#### **DIAMOND-CUT BURRS**

Cat. No	b. Description	Shaft Size
280	MINI-POINTED CARBIDE BURR 1 <sup>1</sup> /4", 30mm length	¹/₀", 3mm
282	POINTED END CARBIDE BURR 2", 50mm length	1/4 <b>"</b> , 6mm
283	MINI-ROUTER CARBIDE BURR 11/2", 40mm length	¹/₀", 3mm
284	ROUTER CARBIDE BURR, 21/2", 65mm length	1/4 <b>", 6mm</b>
284C	COARSE-CUT ROUTER CARBIDE BURR 2 <sup>1</sup> /2 <sup>n</sup> , 65mm length (not shown)	1/4 <b>"</b> , 6mm
286	BALL-SHAPED CARBIDE BURR 2 <sup>3</sup> /4", 70mm length, <sup>3</sup> /4", 20mm dia.	1/4 <b>", 6</b> mm

NOTE: When using Cat. Nos. 280, 282, 283, 284, 284C and 286. a buffer achieving 20,000 to 30,000 rpm will produce best results.

#### ALUMINUM OXIDE STONES

Cat. No	. Description	Max RPM
S870	MINI-PENCIL STONE, <sup>7</sup> /16 <sup>"</sup> , 10.5mm mounted on a <sup>1</sup> /8 <sup>"</sup> , 3mm shaft	30,000
S872	PENCIL STONE, $1^{1}/_{16}$ ", 25mm long $5^{1}/_{16}$ ", 10mm width	47,000
S872S	SMALL PENCIL STONE, 1 <sup>1</sup> /16 <sup>th</sup> , 25mm long <sup>1</sup> /4 <sup>th</sup> , 6mm width (not shown)	47,000
S873	MUSHROOM STONE, 1 <sup>5</sup> /s <sup>#</sup> , 40mm dia., mounted on a <sup>1</sup> /4 <sup>#</sup> , 6mm shaft	23,500
S874	MINI-MUSHROOM STONE, 1/2", 13mm x 1/4", 6mm mounted on a 1/8", 3mm shaft	30,000
S875	CONICAL STONE, 1 <sup>1</sup> /s", 20mm x <sup>3</sup> /4", 20mm wide mounted on a <sup>1</sup> /4", 6mm shaft	33,500
S879	MUSHROOM STONE, 1 <sup>1</sup> /4", 30mm dia., mounted on a <sup>1</sup> /4", 6mm shaft	30,500

## **RUBBERHOG**<sup>®</sup> Tools

#### SSG (Patent No. 3,918,217) Tooth Size Comparison

It is impossible to make a direct comparison between the SSG cutting tooth sizes and the various sizes of relatively crude copperbrazed "carbide grits." However, the following size comparison will help you select the appropriate tooth size for a particular tool.

SSG #330 and #390 replaces #16 Grit. SSG #230 replaces #23 and #36 Grit. SSG #170 replaces #60 and more fine Grit sizes. Restructure service no longer available.

Rubberhog is a registered trademark of L.R. Oliver Company.

FLARED CONTOUR WHEELS & POLYURETHANE INSERTS

RH118	RH120	RH122	RH156
		Concession of the	
Carterio	(BREAK)		Hannel
RH107	RH109	RH111	RH152
	-		
	Constant of the	and the second	
	RH102	RH104	

CAUTION: Always wear eye protection.

Cat. No.	Diameter	Width	Hole	SSG
RH102	2", 50mm	³/₄", 20mm	³/₀", 10mm	170
RH104	2", 50mm	³/₄", 20mm	³/₀", 10mm	230
RH107	21/2", 65mm	1", 25mm	³/₀", 10mm	170
RH109	21/2", 65mm	1", 25mm	³/₀", 10mm	230
RH111	21/2", 65mm	1", 25mm	³/₀", 10mm	390
RH118	31/2", 90mm	11/2", 40mm	³/₀", 10mm	170
RH120	31/2", 90mm	11/2", 40mm	³/₀", 10mm	230
RH122	31/2", 90mm	11/2", 40mm	³/₀", 10mm	390
RH129P (not shown)	4", 100mm	11/2", 40mm	<sup>3</sup> /4", 20mm	390
RH152	2 <sup>1</sup> /₂", 65mm insert for RH107	7, RH109, RH111	³/₃", 10mm	
RH156	3 <sup>1</sup> /₂", 90mm insert for RH118	3, RH120, RH122	³/₃", 10mm	

### 0 RH306 RH314 0 RH302 RH310 RH304 RH312 RH300 **BH308**

CAUTION: Always wear eye protection.



ROUND FACED BUZZOUT WHEELS

HOUND II					
Cat. No.	Diameter	Width	Hole	SSG	
RH300	2", 50mm	1/4", 6mm	3/8", 24 thread	230	
RH302	2", 50mm	1/4", 6mm	3/8", 24 thread	390	
RH304	2", 50mm	³/8", 10mm	3/8", 24 thread	230	
RH306	2", 50mm	³/8", 10mm	3/8", 24 thread	390	
RH308	2", 50mm	<sup>1</sup> /2", 13mm	3/8", 24 thread	230	
RH310	2", 50mm	<sup>1</sup> /2", 13mm	3/8", 24 thread	390	
RH312	2", 50mm	³/₄", 20mm	3/8", 24 thread	230	
RH314	2", 50mm	³/₄", 20mm	3/8", 24 thread	390	

TAPERED	TAPERED CONES, BALLS, TAPERS, ROTOR SAW				
Cat. No.	Diameter	Width	Hole/Shaft	SSG	
RH505	²/₃", 25mm	2", 50mm	3/8", 24 thread	230	
RH507	²/₃", 25mm	2", 50mm	3/8", 24 thread	390	
RH509	²/₃", 25mm	4", 100mm	3/8", 24 thread	230	
RH511	<sup>7</sup> /8", 25mm	4", 100mm	3/8", 24 thread	390	
RH551	1¹/₀", 30mm		3/8", 24 thread	230	
RH553	1¹/₀", 30mm		3/8", 24 thread	390	
RH601	⁵/₃", 15mm		1/4", 6mm	330	
RH603	²/₀", 25mm		1/4", 6mm	330	
RH611	⁵/₃", 15mm	1", 25mm	1/4", 6mm	330	
RH613	²/₃", 25mm	11/4", 30mm	1/4", 6mm	330	
RH619	1³/₃", 35mm	1/4", 6mm	1/4", 6mm	330	

## RUBBERHOG<sup>®</sup> Tools



CAUTION: Always wear eye protection.



CAUTION: Always wear eye protection.

## **SHERBO** Wire Brushes



CAUTION: Always wear eye protection.

### SHERBO Sharpeners and Buffing Stones



CAUTION: Always wear eye protection.

#### PENCIL RASPS

Cat. No.	Diameter	Width	Shaft	SSG
RH625	1/4 <b>", 6mm</b>	3", 75mm	1/4", 6mm	230
RH626	⁵/16 <b>", 7mm</b>	3", 75mm	1/4", 6mm	330
RH627	³⁄₃", 10mm	3", 75mm	1/4", 6mm	330

#### KUTZALL KIT, CATALOG NO. RH635, 4-PIECE KIT contains:

-				
Head Shape	Diameter	Width	Shaft	SSG
Taper	¹/₀", 3mm	²/₃", 25mm	¹/₀", 3mm	170
Taper	1/4 <b>", 6mm</b>	⁵/₃", 15mm	¹/₀", 3mm	170
Rotor/Saw	<sup>1</sup> /2", 13mm	1/8", 3mm	¹/₀", 3mm	170
Ball	³/₀", 10mm	—	¹/₀", 3mm	170

#### WIRE BRUSHES

Cat. No	o. Description
RSB3	RADIAL SKIVE BRUSH for quick removal of rubber during buzzouts. 3", 75mm dia., 5000 rpm max. $1/2$ ", 13mm arbor hole with $3/3$ ", 10mm reducer. (not shown)
S890	POLYURETHANE ENCAPSULATED BRUSH to remove rubber around steel cables. 2", 50mm, 5000 rpm max. 1/2", 13mm arbor hole with 3/8", 10mm reducer.
S891	POLYURETHANE ENCAPSULATED BRUSH to remove rubber around steel cables. 3", 75mm, 5000 rpm max. 1/2", 13mm arbor hole with 3/8", 10mm reducer.
S892	TEXTURE BRUSH removes scorched rubber in finished buzzouts. Contains 2–3", 75mm brushes and 2–2", 50mm flat washers to keep bristles firm. 5000 rpm max.
S893	SOFT WIRED TEXTURED BRUSH textures rubber in small buzzouts. Also, an ideal tool to texturize along cables in section repairs. 1 <sup>1</sup> / <sub>2</sub> ", 40mm.
S894	RIM CLEANING BRUSH, 2", 50mm. 5000 rpm max.
S896	SKIVE BRUSH removes scorched rubber in skived area. $^{\prime}\!/_{2^{"}},$ 13mm, .005 wire. 4000 rpm max.
S897	RUBBER ENCAPSULATED BRUSH to remove rubber surrounding steel cables. 2", 50mm. 5000 rpm max. $\frac{3}{6}$ ", 10mm arbor hole.
S898	RUBBER ENCAPSULATED BRUSH to remove rubber surrounding steel cables. 3", 75mm. 5000 rpm max. $^{3}\!/\!{\rm s}^{*}$ , 10mm arbor hole.

Sherbo quality abrasive wheels and stones are especially made for sharpening tools and for general grinding. The sturdy and strong materials used in Sherbo stones allow you to buff rubber quickly.

#### SHARPENERS AND BUFFING STONES

#### Cat. No. Description

- S947 46 GRIT BUFFING STONE excellent for preparing surfaces of truck, agri., and E.M. tires and tubes. 3", 75mm x 1<sup>1</sup>/<sub>2</sub>", 40mm, <sup>3</sup>/<sub>8</sub>", 10mm arbor hole. 6250 rpm max.

\$985 JET RASP SHARPENER, SINGLE HANDLE


S986 JET RASP SHARPENER, DOUBLE HANDLE

## SHERBO Buffing Wheels, Tungsten Carbide Rasps and Cups


 S1009
 S1011-1

 S1009
 S1011

CAUTION: Always wear eye protection.



CAUTION: Always wear eye protection.



# S2027 S2027 S2029 S2029 S2029

2021

CAUTION: Always wear eye protection.

Sherbo tungsten carbide buffing wheels and cups have an air-cooled design which permits faster, cooler and cleaner buffing and helps eliminate the burning of rubber.

#### WHEELS

Cat. No.	Description
S1009	BC-2 WHEEL, a 2", 50mm dia. wheel. For tube repairs and light work. 5000 rpm max.
S1011	BC-1 WHEEL, a $2^{\prime}/_{2}^{*}$ , 65mm dia. wheel. For tube repairs and light work. 5000 rpm max.
S1011-1	TWO BC-1 WHEELS placed back-to-back with S1049 threaded arbor adaptor. 5000 rpm max.
S2032	NO. 60 HB NICKEL CHROMIUM BUFFING WHEEL designed to outlast copper colored wheels. For texturizing of tubes and innerliners. 2 <sup>1</sup> / <sub>2</sub> <sup>#</sup> , 65mm dia., <sup>3</sup> / <sub>8</sub> <sup>#</sup> , 10mm arbor hole. 5000 rpm max.
S2033	POLYURETHANE INSERT to fit inside of S2032 to assure longevity and proper shape.

#### **ROUND FACED RASPS**

Cat. No.	arnothing or Length	Width	Hole	Grit
S2000	2", 50mm	1/4 <b>", 6mm</b>	3/8", 24 thread	16
S2001	2", 50mm	1/4", 6mm	3/8", 24 thread	36
S2002	2", 50mm	1/2", 13mm	3/8", 24 thread	16
S2003	2", 50mm	1/2", 13mm	3/8", 24 thread	36
S2004	2", 50mm	<sup>3</sup> /4", 20mm	3/8", 24 thread	16
S2005	2", 50mm	<sup>3</sup> /4", 20mm	3/8", 24 thread	36
S2204	2", 50mm	¹/₀", 3mm	3/8", 24 thread	16

The maximum speed for items S2000 through S2204 is 5000 rpm.

#### PENCIL RASPS, TAPERED CONE RASPS

Cat. No.	$\varnothing$ or Length	Width	Hole	Grit
S2006	21/2", 65mm	1/4", 6mm	_	16
S2007	21/2", 65mm	1/4", 6mm	_	36
S2008	4", 100mm	<sup>3</sup> /4", 20mm	3/8", 24 thread	16
S2009	4", 100mm	<sup>3</sup> /4", 20mm	3/8", 24 thread	36
S2010	2", 50mm	1", 25mm	3/8", 24 thread	16
S2011	2", 50mm	1", 25mm	3/8", 24 thread	36
52011	2,50mm	1,2000	78, 24 thread	

The maximum speed for items S2006 through S2011 is 5000 rpm.

#### CONTOUR CUPS

Cat. No.	arnothing or Length	Width	Hole	Grit
S2020	3", 75mm	11/2", 40mm	³/₀", 10mm	36
S2021	3", 75mm	11/2", 40mm	³/₀", 10mm	60
S2022	4", 100mm	11/2", 40mm	1/2 <b>", 13mm</b>	36
S2023	4", 100mm	11/2", 40mm	1/2 <b>", 13mm</b>	60
S2027	2", 50mm	<sup>3</sup> /4", 20mm	³/₀", 10mm	60
S2029	21/2", 65mm	1", 25mm	³/₀", 10mm	60

The maximum speed for items S2020 through S2029 is 5000 rpm.

The use of an S2047 (page 36) is necessary when using S2022 and S2023 with quick change adaptors.


S2027 designed with non-aggressive grit for passenger tire inner liner and tube buffing.


S2029 designed with non-aggressive grit for medium truck tire inner liner and tube buffing.

## TECH Tools and Accessories









O-RINGS	l	
Cat. No.	Description	Rim Ø
952	O-RING, 24-JM Highway JM Rim	24"
953	O-RING, 220-TG Grader	20"
954	O-RING, 224-TG Grader	24"
955	O-RING, 25-T Earthmover (Small)	25"
956	O-RING, 325-T Earthmover	25"
957	O-RING, 329-T Earthmover	29"
958	O-RING, 333 Earthmover	33"
959	O-RING, 335-T Earthmover	35"
960	O-RING, 339-T Earthmover	39"
961	O-RING, 345-T Earthmover	45"
962	O-RING, 349-T Earthmover	49"
967	O-RING, 451-T Earthmover	51"
970	O-RING, 457-T Earthmover	57"
*HALOR-463-T	O-RING, 463-T Earthmover	63"
*HALOR-469-T	O-RING, 469-T Earthmover	69"

#### TECH PASSENGER/LIGHT TRUCK SPREADER

Cat. No. Description

PS-1 Manual-operated PASSENGER/LIGHT TRUCK SPREADER with light. Can be adjusted to fit a wide range of passenger and light truck tires.

### TIRE SPREADER AND ADAPTORS

Cat. N	o. Description
981	PASSENGER, LIGHT TRUCK AND MOTORCYCLE SPREADER adjusts to handle sizes from motorcycle utility tires through the wide high-performance tires. Designed to fit most center post tire machines.
983	BENCH MOUNT ATTACHMENT mounts the 981 tire spreader.
984	TIRE SPREADER ADAPTOR STAND for rim clamp tire changers.

#### TECH CHEETAH BEAD SEATERS

BEIGE GEIGH	
Cat. No.	Description
CH5	Five gallon Cheetah with steel tank
*CH5AL	Five gallon Cheetah with aluminum tank
*CH10	Ten gallon Cheetah with steel tank
*CH10AL	Ten gallon Cheetah with aluminum tank
*CH13MC	Thirteen gallon Magnum complete, includes regular barrel, Magnum tube barrel, universal stand, tractor stand, standard whip hose, ten foot air hose, tie down strap, four wedges, and safety goggles.
*СН13МТО	Thirteen gallon Cheetah magnum tank only, includes tank, Magnum I barrel, the standard barrel, and safety goggles
*CH13ALMTO	Thirteen gallon Cheetah aluminum tank only
*CH13ALC	Thirteen gallon Cheetah aluminum tank, complete
*CH60 Big Cheetah	Adjustable bead seating system includes: tank, twenty foot whip hose, two eight foot sections of 2 <sup>1</sup> / <sub>2</sub> <sup>n</sup> , 65mm air hose, and tractor wheel stand
*CH60 Less Tank	Adjustable bead seating system less tank includes everything except sixty-gallon tank
*CH-3	Cheetah safety cage inflate system. The cage on this system is optional and includes: the bead seating system that installs into a cage and the regulator to inflate the tire.
*CHR1	Cheetah safety flate which allows you to inflate four tires at the same time to regulated pressure

See your Tech distributor or contact Tech International for a description of all Tech Cheetah accessories available.

BEAD SEATERS DONUT STYLE Cat. No. Description		
1994	BEAD SEATER 16.5"	
1996	BEAD SEATER 19.5"	
1997	BEAD SEATER 22.5" & 24.5"	

\* DENOTES SPECIAL ORDER ITEMS.

#### \*\* L-Rings also available through special order.

Primary purpose of the L-Ring seal is to create an air seal where the tire bead and rim bead seat are not completely compatible.

Ask your Tech Representative or contact Tech International at www.techtirerepairs.com

All O-Rings are packed 2 per bag.

## TECH Wheel Weights, Sockets and Socket Sets, Torq Stud Setters/Removers and Ken-Tools



#### WHEEL WEIGHTS

Tech offers a complete range of quality coated, non-coated and adhesive Wheel Weights for motorcycle through heavy-duty truck. Tech coated Wheel Weights are polyester coated (silver-grey) to prevent lead staining on the alloy wheel. Tech adhesive Wheel Weights are pre-cut and require no additional cutting. A simplified organizational system makes wheel weight selection and application easy. For more information, contact your Tech representative for the Tech Wheel Weight catalog.

### SOCKETS & SOCKET SETS

Tech sockets and socket sets are designed, manufactured and tested to the highest specifications. They have a lifetime warranty against defects in materials and workmanship provided they are not misused, abused, altered or worn. All drive sizes, lengths and attachments are available. For more information, contact your Tech representative for complete socket and socket set information.





### TORQ STUD SETTERS/REMOVERS/LUG NUT REMOVERS

Now extract and replace broken studs safely and quickly with the Torqtools Stud Extracting and Driving System. Save time with these heavy-duty precision tools. A field proven system for servicing trucks, tractors, construction and farm equipment or wherever threaded fasteners are used.

Cat. No.	Description
645-A6251TI	TORQIN, 5/8", 15mm stud setter
645-A7501TI	TORQIN, 3/4", 20mm stud setter
645-A625TO	TORQOUT, <sup>5</sup> / <sub>8</sub> ", 15mm stud remover
645-A750TO	TORQOUT, 3/4", 20mm stud remover
645-B1125TF	TORQOFF, <sup>13</sup> /16", 21mm Budd Nut remover
645-2R981A	TORQAID, <sup>13</sup> /16", 21mm (not shown)
645-HX981A	TORQAID, <sup>5</sup> /8", 15mm— <sup>3</sup> /4", 20mm



#### **KEN-TOOLS**

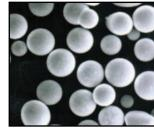
Tech offers a complete selection of quality Ken-Tool products for both passenger and trucks. Top quality steel and strengthened centers make Ken-Tool products tough and long lasting. For more information, contact your Tech representative for Ken-Tool catalog. **MICHELIN TYPE TIRE TOOLS ALSO AVAILABLE.** 

## TECH Tire Sealant



## TECH Tire Balancing Compound





Micro Beads

#### TECH TIRE SEALANT

Tech Tire Seal effectively seals injuries caused by puncturing objects up to <sup>3</sup>/<sub>16</sub>", 5mm in size in all off-road applications. Works in tube type and tubeless tires. Remains effective for the life of the tire. Tech Tire Sealants are biodegradable and water soluble. Maintenance expenses caused by equipment downtime due to flats or hard to find leaks are reduced.

#### Cat. No. Description

707HD	TECH PREMIUM TIRE SEALANT, 21/2 gal., 9.5L container, ea. case
707HD-5G	TECH PREMIUM TIRE SEALANT, 5 gal., 19L container, ea. case
708HD	TECH PREMIUM TIRE SEALANT, 32 oz., 950ml bottle, 12/case
709HD	TECH PREMIUM TIRE SEALANT, 16 oz., 470ml bottle, 12/case
711	HAND PUMP for 2 <sup>1</sup> / <sub>2</sub> gal., 9.5L & 5 gal., 19 I containers
712	INSERT for 2 <sup>1</sup> / <sub>2</sub> gal., 9.5L Pump (Plastic)
714	8 oz., 235ml "INNER SEAL" PREMIUM TIRE SEALANT, 12/case

\*Application chart available. Ask your Tech representative or contact Tech International at www.techtirerepairs.com

Note: 708HD, 709HD and 714 are sold in case lots of 12 bottles only.

#### TECH TIRE BALANCING COMPOUND

Dry tire balancing materials have been in the market for years now, but only Tech Tire Balancing Compound has superior flow ability and durability. Tiny micro beads are specially coated to minimize friction while other ingredients coat the tire's inner liner, keeping it smooth and dry. As the tire begins to roll, these micro beads move and adjust on the inside of the tire to offset the heavy spot or any variation in sidewall stiffness.


Simply place the Insert<sup>®</sup> bag inside the tire during mounting and the tire and wheel assembly will be balanced throughout the tire's life. Tech Balancing Compound effectively balances light truck (**TL series**), medium truck (**TM series**), duplex tires (**TP series**) and 4x4 mudder tires, eliminating the need for fixed weights and re-balancing.

All sizes are packaged in Insert<sup>®</sup> bags that decompose inside the tire and include a filtered valve core. The Tech applicator can be used for installation in mounted tires. The applicator includes an air drying filter and pressure gauge to ensure proper inflation.

Cat. No.	Description	Nom. Wt.	Qty. /Case
TLP60 TL100 TL150 TL200 TL250	Primarily for commercial, sports utility and 4x4 light truck tires.	2.1 oz./60g 3.5 oz./100g 4 <sup>1</sup> / <sub>2</sub> oz./130g. 6 <sup>1</sup> / <sub>2</sub> oz./185g 8 <sup>1</sup> / <sub>2</sub> oz./240g	48 36 36 24 24
TM300 TM400 TM500	For balancing all standard and low-profile medium truck tires – can be used for wide-base tires.	10¹/₂ oz./300g 13 oz./370g 16 oz./455g	18 12 12
TP6000 TP7000 TP9000	A more economical way of balancing wide-base tires than using 2 packets from the TM series	21 oz./600g 23 <sup>1</sup> /2 oz./670g 29 oz./825g	6 6 6
ТА	Tech Applicator with gauge		1
MAG10	Replacement Filter for Tech Applicator		6
VH430HT-F	Filtered Valve Core, high temp. (shown on page 45)		bag of 20

## TECH Retread Tools & Accessories





Tech's Safety Blow Gun meets all OSHA requirements and features thumb lever valve and large venturi side ports for high volume air flow.

Electric Knife Heater is ideal to heat rubber cutting knives, sheers, and small tools that require heat for efficient operation. The accompanying Heater Knife comes with an 8", 200mm blade for fast, easy trimming and cutting of rubber.

The Tire Brander allows retreaders and tire technicians to quickly and easily brand tires as a method to properly identify tires. One-half inch, 13mm characters (letters and numbers) and one-quarter inch, 6mm characters are available for use with the brander.

Heavy Duty Retread Scissors have a 5", 125mm cut to trim cured and uncured rubber.

Aluminum Cement Dispensers are used to hold and dispense both black and chemical cements. Dispenser comes with brush.

#### Cat. No. Description 410SV SAFETY BLOW GUN, 150 psi max. pressure SS10 HEAVY DUTY RETREAD SCISSORS, 5" 125mm cut UVEXB UVEX ASTROSPEC 3000 SAFETY GLASSES with blue frame 968LB ALUMINUM CEMENT DISPENSER with long brush, one quart, 945ml 968RLB REPLACEMENT LID AND BRUSH for 968LB (not shown) SIP SILVER INK PEN, 12 per box MH26470 ELECTRIC KNIFE HEATER, 115V, 350 watt rated, max. temperature -820° F, 437° C HN8 INSULATED HEATER KNIFE, 8", 200mm blade 1612 TIRE BRANDER, 120V. (To order characters, letters, and numbers see below for information)

Characters (letters and numbers) for the Brander can be ordered by using the following examples:

You order: 1612A 16 = Number for Brander 12 =  $\frac{1}{2}$ " letters or numbers A =  $\frac{1}{2}$ " letter A

**RETREAD TOOLS & ACCESSORIES** 

You order: 16124 16 = Number for Brander 12 =  $\frac{1}{2}$ " letters or numbers 4 =  $\frac{1}{2}$ " number 4

You order: 1614A 16 = Number for Brander 14 =  $\frac{1}{4}$ " letters or numbers A =  $\frac{1}{4}$ " letter A

You order: 16148 16 = Number for Brander 14 =  $\frac{1}{4}$ " letters and numbers 8 =  $\frac{1}{4}$ " number 8

## TECH **Retread Tools** and Accessories



#### AWLS AND PACKING TOOLS

SKIVING KNIVES Cat. No. Description

X2T TAPER SKIVING KNIFE

X1Y EXTRA CURVE SKIVING KNIFE


X3N ROUND POINT FLEXIBLE SKIVING KNIFE

940

941

942

Cat. No.	Description
918	DUCK BILL AWL, 4", 100mm length
919	POINTED AWL, 8", 200mm length (screwdriver-style handle)
985	SKIVE PACKING TOOL, 2", 50mm x 1/4", 6mm
986	SKIVE PACKING TOOL, 2", 50mm x 3/8", 10mm
987	SKIVE PACKING TOOL, 31/2", 90mm x 3/8", 10mm



#### Tech Extruder Guns are designed to fill a wide range of injuries, quickly and easily without trapping air. Perfect for section repair build-up and for filling skives. Extruder guns are compact, lightweight and user friendly. Available in 110v or 220v.

Tech's rope rubber makes easy work of truck and OTR tire section repairs. Achieves excellent green tack, exhibits good flow properties and delivers strong adhesion. (Shelf life on all rope

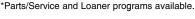


rubber is 6 months.)

### **TECH EXTRUDER GUNS**

Cat. No.	Description
S180	NAIL HOLE REPAIR EXTRUDER GUN, 110v
S182	STANDARD EXTRUDER GUN, 110v
-	

Specify 110v or 220v when ordering.





#### **TECH ROPE RUBBER**

120111		
Cat. No.	Description	Wt./Box
FRR38	ROPE RUBBER – 3/8", 10mm dia., for OTR sidewall and any truck application RMA cure class – 20C Shore hardness – 60 ± 3 Tensile – 2600 ± 200 PSI Modulus – 1000 ± 200 Elongation – 600 ± 100	30 lbs., 13.6kg
TRR/30#	ROPE RUBBER – 3/8", 10mm dia., for OTR or truck tread application RMA cure class – 20C Shore hardness – 65 ± 3 Tensile – 2500 minimum Elongation – 480 minimum	30 lbs., 13.6kg

## SHERBO Gouges, Squiggly Tool & Regroovers

S2045

Lightweight construction and cooler running design enhances the performance and life of these Sherbo rubber cutting gouges. The razor-like surface quickly removes large quantities of rubber. Fast and easy rubber removal design minimizes operator fatigue and permits better control.

Squiggly replaces  $2^{n}x^{3}/_{8}$  and  $1/_{2}$  Carbide Gritted Wheels for fast rubber removal with less heat buildup, lighter weight and easier control.

SQUIGGLY TOOL

Description

S2020-101 SUPPORT PLATES, ea.

24 BLADES, 2 SUPPORT PLATES, 2", 50mm with 3/8", 10mm bore

Cat. No.

S2020-104

400420		
Cat. No.	Description	
S2040	ROTARY GOUGE, 2", 50mm dia., 1/2", 15mm arbor hole, 1 per b	
S2042	THIN WALL ROTARY GOUGE, 2", 50mm dia., 3/6", 10mm arbor hole, no notch, 2 per box	
S2042-12	THIN WALL ROTARY GOUGE, 2", 50mm dia., 1/2", 15mm arbor hole, no notch, 2 per box (not shown).	
S2043	THIN WALL ROTARY GOUGE, 2", 50mm dia., 3/e", 10mm arbor hole, with notch, 2 per box	
S2045	ROTARY GOUGE, 11/4", 30mm dia., 3/8", 10mm arbor hole, 3 per bo	
S2046	MICRO ROTARY GOUGE, $^{3}\!/_{4}{}^{u}$ , 20mm dia., $^{3}\!/_{8}{}^{u}$ , 10mm threaded arbor hole, 4 per box	
S2047	<sup>1</sup> /2", 15mm to <sup>3</sup> /s", 9mm REDUCER	

CAUTION: Always wear eye protection.

S2046

S2043



S2042

S2047

CAUTION: Always wear eye protection.

Stafka St

REGROOVERS/BLADES AND ACCESSORIES

Cat. No.	Descriptio	Description			
S125B (110V)	REGROOVER. 250 watt H.D. Pistol Grip Regroover for cutting tread design into repaired tire. Comes with one #4 head and twelve #4 blades. 110 volts.				
S125B-22 (220V)	Same as S125B except 220 volts. Does not include electrical plug.				
HEADS	when order S130	TECH S125 REGROOVER HEADS, specify size and type when ordering. Use matching size head and blade together. S130 Standard heads, No. 1-5. S131 Large heads, No. 6-12.			
S145A (110V)	with heat a	REGROOVER for cutting tread design into repaired tire. Complete with heat adjustable transformer for reliable cutting speed and control, 110 volts. <b>Does not include electrical plug.</b>			
S145B (220V)	Same as S145A except 220 volts. Does not include electrical plug.				
BLADES	TECH S145A S145/R-1 S145/R-2 S145/R-3 S145/R-4 S145/R-5 S145/W-1 S145/W-2 S145/W-3 S145/W-3 S145/W-5 S145/W-6	, S145B & S125B REGROOVER BLADES rd. <sup>5</sup> / <sub>64</sub> ", 2mm cutting width rd. <sup>1</sup> / <sub>6</sub> ", 3mm cutting width rd. <sup>3</sup> / <sub>64</sub> ", 5mm cutting width rd. <sup>3</sup> / <sub>64</sub> ", 7mm cutting width wide <sup>5</sup> / <sub>64</sub> ", 2mm cutting width wide <sup>5</sup> / <sub>64</sub> ", 2mm cutting width wide <sup>1</sup> / <sub>4</sub> ", 6mm cutting width wide <sup>5</sup> / <sub>6</sub> ", 8mm cutting width wide <sup>1</sup> / <sub>6</sub> ", 22mm cutting width	HEADS for S125B S130-1 S130-2 S130-3 S130-4 S130-5 S130-1 S130-2 S130-3 S130-4 S131-6 S131-12		
S145/AW		ALLEN WRENCH FOR REGROOVER			

CAUTION: Always wear eye protection.

S2040

Repair parts available for S145A and S145B. Note: Safety feature, S145 Regroovers are pressure activated.

## TECH ERS Repairs, Vul-Gum, Stripping Stock, A&B Compound and Tire Identification Systems

Vul-Gum easily cures to proper hardness. Allow 10 minutes for each  $\frac{1}{8}$ ", 3mm thickness at 300°F (149°C).

A&B Compound is a self-vulcanizing rubber for spot and section repairing.

Tech Chemical Cure Stripping Stock requires no heat. A complete cure is obtained with Tech Chemical Vulcanizing Fluid. It's designed to strip overbuff on all tires.

Tech IDT's (Identification Triangles) provide a fast, simple way to identify sidewall bulge associated with radial truck tire repairs.

BLUE IDENTIFICATION TRIANGLE, 11/2", 40mm

GREEN SQUARE IDENT. (uncured), 11/2", 40mm

BLUE CIRCLE IDENT. (uncured), 11/2", 40mm

IDOR/200 ORANGE TRIANGLE IDENT., 11/2", 40mm

Box Qty.

200


200

200

200

# BCL BCL COR/200





#### **BUTYL RETREAD ENVELOPE REPAIR SYSTEM (ERS)**

TIRE IDENTIFICATION SYSTEM

Description

Cat. No.

830

BCL

GSL

Qty.
lia. 50 per tub
ZING FLUID 8 oz., 235ml can
nm c Jnits CAN

#### **VUL-GUM** Cat. No. Gauge & Width App. Weight/Roll Rolls/Box 849 1/4", 6mm x 6", 150mm 10 lb., 4.5kg 1 850 1/8", 3mm x 6", 150mm 10 lb., 4.5kg 1 855 1/64", 0.4mm x 11/2", 40mm 1 lb., 0.5kg 5 861 1/8", 3mm x 1", 25mm 2 lb., 0.9kg 9 862 1/8", 3mm x 19", 475mm 15 lb., 6.8kg 1 863 1/16", 1.5mm x 1", 25mm 2 lb., 0.9kg 9 864 <sup>1</sup>/<sub>16</sub>", 1.5mm x 2", 50mm 4 lb., 1.8kg 4 865 1/16", 1.5mm x 3", 75mm 6 lb., 2.7kg 3 <sup>1</sup>/<sub>16</sub>", 1.5mm x 4", 100mm 866 8 lb., 3.6kg 2 867 1/16", 1.5mm x 19", 475mm 15 lb., 6.8kg 1 1/32", 0.8mm x 19", 475mm 868 15 lb., 6.8kg 1 869 1/8", 3mm x 30", 750mm 15 lb., 6.8kg 1 870 <sup>1</sup>/<sub>16</sub>", 1.5mm x 30", 750mm 15 lb., 6.8kg 1

Must be purchased in full box quantities.



#### A & B COMPOUND, CHEMICAL CURE STRIPPING STOCK, IDENTIFICATION TRIANGLES

Cat. N	Cat. No. Description				
830	TECH IDENTIFICATION TRIANGLES, packaged 200/tub				
854	TECH CHEMICAL CURE STRIPPING STOCK, 1 lb., 0.5kg roll, 5 rolls per box				
858	A&B COMPOUND, 1 lb., 0.5kg cans				
859	A&B COMPOUND, 2 lb., 0.9kg cans				

## TECH Monaflex Vulcanizing Systems & Spotters

The Monaflex vulcanizing system is a modular curing system which provides many advantages versus other section mold systems. Less capital expenditure is required because the system can be tailor made and customized for the user based upon the tire size being repaired. Monaflex covers a wider range of tires than conventional vulcanizing systems. The components are lightweight and portable. Flexible heat pads and air bags conform to the tire, providing excellent pressure.



#### MONAFLEX OFF-THE-ROAD VULCANIZING SYSTEMS

A number of Monaflex Off-The-Road Vulcanizing systems are available for radial and bias OTR tire ranges from 13.00 - 24 through 55/80 R 63, including standard, wide base and super wide base tires. The systems are assembled according to the tire size being repaired/cured. Monaflex systems may be used with chemical, cloth-backed or uncured Tech repair units.

**MONOTRS** - The Monaflex system shown in the photo is used for sidewall repairs in OTR, skidder and tractor tires 14.00 - 24 through 29.5 - 29. Cures repair units up to CT-52.

Below is a vulcanizing system for tire sizes 13.00 - 24 through 27.00 - 49 and 15.5 - 25 through 29.5 - 29. Vulcanizing systems are customized according to tire sizes.

Cat. No.	Description
MONMC	CONTROL PANEL
MONTR1315/20W	CYLINDER AIR BAG
MONM1721/24W	CYLINDER AIR BAG
MONM4824	FLAT INSIDE AIR BAG
MONM6732	FLAT INSIDE AIR BAG
MONM1616H	HEAT PAD
MONM2519H	HEAT PAD
MONM2626H	HEAT PAD
MONM3015H	RADIAL HEAT PAD
MONM4215H	RADIAL HEAT PAD
MONTROC-XL	HARNESS
MONM45/7	HARNESS
MONTR2621E	EXTERNAL CURING PACK



#### MONAFLEX TRUCK TIRE VULCANIZING SYSTEMS

Monaflex truck tire vulcanizing systems are available in a number of configurations.

**MONTRDD** - Truck tire system for radial and bias tire range 8.25 - 20 through 445/65 R22.5. Can be extended through 23.5 - 25 OTR tires.

**MONTRRS** - Truck repair system for radial truck tires 8.25 R 20 through 445/65 R 22.5.

**MONTRM** - Truck, tractor and OTR tire system. For truck tires 8.25 - 20 through 445/65R 22.5, tractor 9.5 - 24 through 16.9 - 28 and OTR 13.00 - 24 through 17.5 - 25.

**MONSRS** - Sidewall system for radial truck tires. Cures repair units through size CT-40.

MONBRS - Truck bead repair system.

A complete line of spotter and spotter parts are available. Please contact your local service provider or contact Tech International at: www.techtirerepairs.com

# TECH Service Jacks




WINNTEC - FLOOR JACKS

Tech International is pleased to offer Winntec, the name for professional service equipment. Winntec offers a complete line of floor jacks, bottle jacks and hydraulic jacks. Gaither tire tools and accessories provide alternative products for service needs.

# GAIG420302 GAIG422500 GAIG450301 GAIG460700 GAIG420300

Cat. No.	Description	Min. Height inches/mm	Max Height inches/mm	Weight Ibs./kg
GAIG420300	3 TON DOUBLE PISTON JACK	4.25/105	9.25/240	105/48
GAIG420302	3 TON ECONOMY JACK, 1 piston	5.25/130	19/490	85/39
GAIG421500 (shown above)	1.5 TON STEEL/ALUMINUM TURBO LIFT JACK	3.5/90	21/530	65/30
GAIG422500	2.5 TON LOW PROFILE JACK, 1 piston	3.5/90	17/430	105/48
GAIG454000 (not shown)	4/5 TON FORKLIFT/TRACTOR JACK	6.5/65	16.4/415	126/57
GAIG460700	3/4 TON MOTORCYCLE JACK	5/130	17/430	70/32
GAIG450301	3 TON JACK STANDS, pair	11.5/90	17/430	10/5

#### WINNTEC - AIR/HYDRAULIC JACKS



Cat. No.	Description	Min. Height inches/mm	Max Height inches/mm	Weight Ibs./kg
GAIG432020	20 TON AIR/HYDRAULIC JACK, without cart	9.75/248	18.75/476	30/14
GAIG432001	20 TON AIR/HYDRAULIC TROLLEY JACK	7.75/197	19.6/498	131/60
GAIG432003	20 TON AIR/HYDRAULIC JACK, with cart	9.5/242	18.6/472	59/27
GAIG433501	35 TON AIR/HYDRAULIC JACK, with cart	11/280	16.7/424	94/43
GAIG451600	6 TON JACK STANDS, pair	15.5/390	23.5/590	14/7

#### WINNTEC - BOTTLE JACKS

Cat. No. Description		Min. Height inches/mm	Max Height inches/mm	Weight Ibs./kg
GAIG411500	15 TON BOTTLE JACK	10/250	19/490	21/10
GAIG412000	20 TON BOTTLE JACK	9.5/242	19/472	24/11
GAIG412001	20 TON SHORT BOTTLE JACK	6.5/165	11/285	19/9
GAIG413000	30 TON BOTTLE JACK	11/280	18/460	40/18



#### **GAITHER - TIRE TOOLS AND ACCESSORIES**

Cat. No.	Description	Weight Ibs./kg
GAIJ1	TIRE MOUNT/DEMOUNT TOOL	16/8
GAI12880	BEAD SAVER SYSTEM (not shown)	24/11
GAI12894	BEAD KEEPER, each 2/.9	
GAI12894C	RUBBERHEAD BEAD KEEPER, each	2/.9
GAI12894P	BEADKEEPER-ON-A-ROPE, 1 set 3/	
GAIBV-04	BEAD VICE FOR EUROPEAN EVA WHEELS 14/7	
GAIBVA-3	BEAD VICE ADAPTOR for dual humped wheel application (not shown)	8/4




## TECH Tire Valves

6218

Tech valve hardware meets all requirements of the Tire and Rim Association of North America and the European Tire and Rim Technical Organization. Tech valves are of the highest quality made today for miles of dependable, trouble-free operation. Tech features car, truck, bus and trailer valves for quick and easy replacement. Rubber snap-ins are made from EPDM rubber to resist the ozone and to perform at -40°C temperatures. Clamp-in valves rated at max 150 PSI cold (10.4 bar). High pressure snap-in valves rated at max 100 PSI max cold (6.9 bar). Rim manufacturers strongly recommend a clamp-in valve be used if speeds exceed 130mph (210kph).

#### TUBE REPLACEMENT VALVES

Cat. No.	TR No.	Description	Box Qty.
VH591	_	PLASTIC RIM NUT for 6218	
VH592	_	BRASS RIM NUT for 6218	
6213	13	PASSENGER VALVE for .453 rim hole, 21/2", 63mm base diameter	10
6214	_	RIM HOLE BUSHING for .625 rim hole, protects tube valve	50
6218	218	AIR/LIQUID TRACTOR VALVE 41/4", 110mm base diameter	10
6220	_	MICHELIN VALVE SPUD 41/4", 110mm base diameter	5
6230	_	TRUCK VALVE SPUD 41/4", 110mm base diameter	5





#### METAL REPLACEMENT VALVES

Cat. No.	TR No.	Description	
VH4567	_	SCREW ON VALVE for Michelin, single bend	
VH5562B	1075A	SCREW ON VALVE for trucks, single bend with bridge washer, 3", 75mm	
VH5566B	1175A	SCREW ON VALVE for trucks, single bend with bridge washer, 41/2", 115mm	
VH5567B	1078A	SCREW ON VALVE for trucks, single bend with bridge washer, 5", 125mm	

#### SNAP-IN TUBELESS TIRE VALVES (EPDM RUBBER)

Cat. No.	TR No.	Description	Effective Length	Box Qty.
TR412	412	SNAP-IN TUBELESS TIRE VALVE for .453 valve holes, sold by each	²/₃", 25mm	ea.
TR413/500	413	SNAP-IN TUBELESS TIRE VALVE for .453 valve holes	11/4", 30mm	500
TR413CH/100	413C	CHROME-SLEEVED SNAP-IN TUBELESS TIRE VALVE for .453 valve holes (not shown)	1 <sup>1</sup> /4", 30mm	100
TR414/100	414	SNAP-IN TUBELESS TIRE VALVE for .453 valve holes	11/2", 40mm	100
TR415/100	415	SNAP-IN TUBELESS TIRE VALVE for .625 valve holes	11/4", 30mm	100
TR418/500	418	SNAP-IN TUBELESS TIRE VALVE for .453 valve holes	2", 50mm	500
TR418CH/100	418C	CHROME-SLEEVED SNAP-IN TUBELESS TIRE VALVE for .453 valve holes (not shown)	2", 50mm	100
TR423/100	423	SNAP-IN TUBELESS TIRE VALVE for .453 valve holes	21/2", 65mm	100
TR425	425	SNAP-IN TUBELESS TIRE VALVE for .625 valve holes, sold by each	2", 50mm	ea.

\*Max air pressure cold 65 PSI (4.5 bar)



## TECH Tire Valves



Tech tire valves are manufactured to state-of-the-art design and specifications. The high quality rubber grommet will achieve an airtight seal when the valve is tightened against the rim with the hex nut.

Clamp-in valves rated at max 130 PSI cold (9 bar). High pressure snap-in valves rated at max 100 PSI cold (6.9 bar). Rim manufacturers strongly recommend a clamp-in valve be used if speeds exceed 130mph (210kph).

#### TUBELESS TRUCK TIRE VALVES

Cat. No.	TR No.	Description	Length
VH722MS	575	TUBELESS TRUCK TIRE VALVE	11/4", 30mm
VH723MS	501	TUBELESS TRUCK TIRE VALVE	11/2", 40mm
VH724MS	500	TUBELESS TRUCK TIRE VALVE	2", 50mm
VH725MS	570	TUBELESS TRUCK TIRE VALVE	3¹/ଃ", 80mm
VH726MS	571	TUBELESS TRUCK TIRE VALVE	3³/₃", 85mm
VH727MS	572	TUBELESS TRUCK TIRE VALVE	3³/4", 95mm
VH728MS	573	TUBELESS TRUCK TIRE VALVE	4³/₃", 110mm
* 4 11 4		vaa fit COE" diamatar valva bala	

\*All tubeless truck valves fit .625" diameter valve hole.



Cat. No.	TR No.	Description	Length
VH733	544	O-RING SEAL VALVE	3", 75mm straight valve
VH734	544D	O-RING SEAL VALVE	3", 75mm with 60° bend
VH735	545	O-RING SEAL VALVE	33/4", 95mm straight valve
VH736	545D	O-RING SEAL VALVE	$3^{3/_{4}}$ ", 95mm with 60° bend
VH755	511	TUBELESS ALUMINUM DISC VALVE STEM	4 <sup>1</sup> /4", 110mm
VH756	509	TUBELESS ALUMINUM DISC VALVE STEM	4³/₄", 120mm
VH758	510	TUBELESS ALUMINUM DISC VALVE STEM	5 <sup>1</sup> /2", 140mm
*HALTV-544	<b>C</b> 544C	O-RING SEAL VALVE for aluminum rims with disc bra (not shown)	3", 75mm with 45° bend kes

\*O-ring seal valves fit 9.7mm diameter valve hole (max 250°F, 121°C). Tubeless aluminum valves fit .625" diameter valve hole. \*Denotes special order item.

#### SPECIALTY TIRE VALVES

Cat. No.	TR No.	Description
VH521MS	416	PASSENGER & LIGHT TRUCK TUBELESS TIRE VALVE for alloy wheels. Effective length 1 <sup>1</sup> / <sub>4</sub> ", 30mm. Fits .453 & .625 rim hole
VH523MS	—	LOW PROFILE HIGH PERFORMANCE VALVE for alloy wheels. Effective length 1", 25mm. Fits .453 & .625 rim hole
VH530MS	417	TORONADO AND ELDORADO TUBELESS TIRE VALVE, fits .453 rim hole
VH600HP	600HP	HIGH PRESSURE TUBELESS VALVE effective length 11/4", 30mm. Fits .453 rim hole
VH602HP	602HP	HIGH PRESSURE TUBELESS VALVE, effective length 2", 50mm. Fits .453 rim hole (not shown)
VH720MS	_	TUBELESS TRUCK TIRE VALVE fits oval valve holes, 11/2", 40mm
VH763A	_	31/4", 80mm TUBELESS VALVE, .389 hole
VH764	_	3º/16", 85mm TUBELESS VALVE, .389 hole
*HALTV-416MC	416	FORD VALVE, 18°, 1³/₄", 45mm. Nickel finish (not shown)
*HALN-1600	416	FORD VALVE, 2", 50mm. Chrome finish (shown above)

\*Denotes special order item.







TIRE VALVES & VALVE ACCESSORIES

## **QUIK AIR** Valve and Valve Hardware



Cutaway of VHI600HP. Note the length of the brass lengthened to prevent leaks.





Quik Air valve hardware meets all requirements of the Tire
and Rim Association of North America and the European Tire
and Rim Technical Organization. Manufactured under ISO9002
certification standards. OE supplier to vehicle manufacturers on
five continents.

Rubber snap-ins are made from EPDM rubber to resist the ozone and perform at -40°C temperatures. Clamp-in valves rated at max 130 PSI max cold (9 bar). High pressure snap-in valves rated at max 100 PSI max cold (6.9 bar). Rim manufacturers strongly recommend a clamp-in valve be used if speeds exceed 130mph (210kph).

#### QUIK AIR RUBBER SNAP-IN VALVES (EPDM RUBBER)

Cat. No.	TR No.	Description	Effective Length	Box Qty.
TRI412	412	SNAP-IN TUBELESS TIRE VALVE for .453 rim hole, sold by each	<sup>7</sup> /8", 25mm	ea.
TRI413/500	413	SNAP-IN TUBELESS TIRE VALVE for .453 rim hole, 500 per box	11/4", 30mm	500
TRI414/100	414	SNAP-IN TUBELESS TIRE VALVE for .453 rim hole, 100 per box	11/2", 40mm	100
TRI415/100	415	SNAP-IN TUBELESS TIRE VALVE for .625 rim hole, 100 per box	11/4", 30mm	100
TRI418/500	418	SNAP-IN TUBELESS TIRE VALVE for .453 rim hole, 500 per box	2", 50mm	500
TRI423/100	423	SNAP-IN TUBELESS TIRE VALVE for .453 rim hole, 100 per box	21/2", 65mm	100
TRI425	425	SNAP-IN TUBELESS TIRE VALVE for .625 rim hole, sold by each	2", 50mm	ea.

#### VHI728MS VHI726MS VHI727MS VHI725MS VHI724MS VHI722MS VHI723MS VHI729MS VHI756 VHI734 . VHI736 VHI758

#### QUIK AIR TRUCK VALVES (BRASS, TUBELESS ALUMINUM & O-RING SEAL)

Cat. No.	TR No.	Description	Effective Length
VHI722MS	575	TUBELESS BRASS TRUCK VALVE	11/4", 30mm
VHI723MS	501	TUBELESS BRASS TRUCK VALVE	11/2", 40mm
VHI724MS	500	TUBELESS BRASS TRUCK VALVE	2", 50mm
VHI725MS	570	TUBELESS BRASS TRUCK VALVE	3¹/₃", 80mm
VHI726MS	571	TUBELESS BRASS TRUCK VALVE	3³/₃", 85mm
VHI727MS	572	TUBELESS BRASS TRUCK VALVE	3³/4", 95mm
VHI728MS	573	TUBELESS BRASS TRUCK VALVE	4³/8", 110mm
VHI729MS	574	TUBELESS BRASS TRUCK VALVE	5", 128mm
VHI756	509	TUBELESS ALUMINUM DISC VALVE	4 <sup>3</sup> / <sub>4</sub> ", 120mm
VHI758	510	TUBELESS ALUMINUM DISC VALVE	5 <sup>1</sup> /2", 140mm
VHI734	544D	O-RING SEAL TRUCK VALVE WITH 60° BEND (max 250°F, 121°C)	3", 75mm
VHI736	545D	O-RING SEAL TRUCK VALVE WITH 60° BEND (max 250°F, 121°C)	3³/₄", 95mm



#### QUIK AIR SPECIALTY VALVES AND VALVE HARDWARE

Cat. No.	TR No.	Description	Effective Length
VHI430HT/1	C-1	HEAT RESISTANT VALVE CORE, -40°F to 284°F; -40°C to 140°C, 100 per bag	
VHI600HP	600HP	HIGH PRESSURE TUBELESS RUBBER VALVE, for .453 rim hole	11/4", 30mm
VHI53/1	VC-3	DOME METAL VALVE CAP, 100 per bag	
VHICAPS		PLASTIC VALVE CAPS, 100 per bag	

## TECH Tractor, Grader and Large Bore Valves

Tech offers a complete line of valves for agricultural, grading, material handling and earthmoving applications... anywhere liquid ballast is used. These high quality Tech products are designed to simplify air-liquid service and provide long, dependable life.

Mega bore and Z bore valves and hardware available by special order.

#### TRACTOR/GRADER VALVES/CORE HOUSINGS AND EXTENSION

Cat. No.	TR No.	Description	Length
VH580	621A	LARGE BORE TUBELESS AIR- LIQUID VALVE for .625 valve hole	$4^{1/2}$ ", 115mm with 65° bend
VH582	622A	LARGE BORE TUBELESS AIR- LIQUID VALVE for .625 valve hole	$6^{1/4}$ ", 155mm with 90° bend
VH584	623A	LARGE BORE AIR-LIQUID VALVE for .625 valve hole	3 <sup>3</sup> / <sub>4</sub> ", 95mm with 65° bend
VH594	CH-3	AGRI-CORE HOUSING, FAST FLOW, NEW STYLE	
VH595	CH-1	AGRI-CORE HOUSING, OLD TYPE	
VH596	618A	LARGE BORE TUBELESS AIR- LIQUID VALVE for .625 valve hole	2", 50mm straight
VH597		AIR-LIQUID VALVE EXTENSION	2³/4", 70mm
VH936A		FRONT TUBELESS TRACTOR VALVE for .453 rim hole (not shown)	<sup>%</sup> /۱۶", 14mm effective length
VH936B		FRONT TUBELESS TRACTOR VALVE for .625 rim hole (not shown)	<sup>9</sup> /16", 14mm effective length

#### LARGE BORE SWIVEL VALVE STEMS AND STRAIGHT VALVE STEM FOR USE WITH VHJSP2 TUBELESS SPUD AND VHJAD4 SWIVEL ADAPTOR

Cat. No.	TR No.	Bend Angle	Horizontal Length in. mm			tical ight mm
VHJ650	J-650	80°	<b>3</b> <sup>1</sup> / <sub>8</sub>	80	<b>1</b> <sup>5</sup> / <sub>64</sub>	27
VHJ653	J-653	80°	<b>2</b> <sup>1</sup> / <sub>2</sub>	65	<b>1</b> <sup>5</sup> / <sub>64</sub>	27
VHJ670	J-670-2	Straight			<b>1</b> <sup>1</sup> / <sub>2</sub>	40
VHJ4250	J-4000-2 <sup>1</sup> / <sub>2</sub>	90°	<b>2</b> <sup>1</sup> / <sub>2</sub>	65	<b>1</b> <sup>5</sup> / <sub>64</sub>	27

## LARGE BORE SWIVEL VALVE STEMS FOR USE WITH VHJSP2 TUBELESS SPUD AND VHJAD4 SWIVEL ADAPTOR

<b>a</b>		Bend	Horizontal Length		He	tical ight
Cat. No.	TR No.	Angle	in.	mm	in.	mm
VHJ4450	J-4000-4 <sup>1</sup> / <sub>2</sub>	90°	<b>4</b> <sup>1</sup> / <sub>2</sub>	115	<b>1</b> <sup>5</sup> / <sub>64</sub>	27
VHJ4600	J-4000-6	<b>90</b> °	6	150	<b>1</b> <sup>5</sup> / <sub>64</sub>	27
VHJ4750	J-4000-7 <sup>1</sup> / <sub>2</sub>	90°	<b>7</b> <sup>1</sup> / <sub>2</sub>	190	<b>1</b> <sup>5</sup> / <sub>64</sub>	27
VHJ4900	J-4000-9	90°	9	230	<b>1</b> <sup>5</sup> / <sub>64</sub>	27

### LARGE BORE TURRET VALVE STEM, TANK VALVE, SWIVEL VALVE ADAPTOR AND TUBELESS SPUD

Cat. No.	TR No.	Description
VHB9A	B9A	Fits TR-218A and TR-220A valves to allow use of valve in the $^{\rm 13/_{16}"}$ valve hole
VHJAD4	TRAD4	SWIVEL VALVE ADAPTOR converts tubes with SP- 1000 type spud to accept large bore swivel valves
VHJSP2	SP-2	TUBELESS SPUD TR-SP2 fits <sup>13</sup> /16" rim hole, used with all swivel large bore valves
VHJ588	J-671	TANK VALVE with <sup>1/4</sup> " male pipe thread, complete with core and cap
VHJ690	J-690	TURRET VALVE for planetary gear wheels









## TECH Grommets and Valve Extensions



Tech grommets and valve extensions are manufactured to the industry's highest standards. Rubber grommets are formulated to exhibit excellent weatherability and air retention. Tech extensions provide easy access to tires when air service is needed.

Green high temp silicone grommet is designed for use on buses, waste haulers and any short haul, heavy stop-and-go vehicles. These grommets withstand temperatures to  $400^{\circ}$ F (204.4°C).

#### RUBBER GROMMETS



Cat. No.	TR No.	Description	
VH822	TRG-46	REPLACEMENT GROMMET for VH755, VH756, and VH758 valves	
VH823	RG-15	REPLACEMENT GROMMET for VH720 series tubeless truck tire valves	
VH824	_	RUBBER GROMMET for Michelin replacement valve VH4567 and 6220	
VH827	TRG-7	REPLACEMENT GROMMET for VH596, VH580, VH582 and VH584 tire valves	
VHJ829	RG-22	REPLACEMENT GROMMET for VHJSP2 tubeless spud	
*HALG-170	S —	HIGH TEMP SILICONE GROMMET REPLACEMENT for VH720 series tubeless truck tire valves, max temp 400°F, 204.4°C (shown above)	

\*Denotes special order item.

#### PLASTIC VALVE EXTENSIONS

Cat. No.	Description	Length
VH34	PLASTIC VALVE EXTENSION, 100 per box	³/4", 20mm
VH35	PLASTIC VALVE EXTENSION, 100 per box	11/4", 30mm
VH36	PLASTIC VALVE EXTENSION, 100 per box	11/2", 40mm
VH37	PLASTIC VALVE EXTENSION, 100 per box	2", 50mm





#### METAL VALVE AND RIGID EXTENSIONS

Cat. No.	Description	Length
VH601	METAL VALVE EXTENSION	<sup>1</sup> /2", 13mm
VH602	METAL VALVE EXTENSION	<sup>3</sup> /4", 20mm
VH603	METAL VALVE EXTENSION	1¹/₄", 30mm
VH643	STRAIGHT METAL TRUCK VALVE EXTENSION	3", 75mm
VH645	STRAIGHT METAL TRUCK VALVE EXTENSION	5", 125mm
VH646	STRAIGHT METAL TRUCK VALVE EXTENSION	6", 150mm



## LARGE BORE RIGID BRASS EXTENSIONS AND FLEXIBLE RUBBER EXTENSIONS

Cat. No.	Description	Length
VHJ7678	METAL VALVE EXTENSION, LARGE BORE	6 <sup>7</sup> /8", 175mm
VHJ7734	METAL VALVE EXTENSION, LARGE BORE	7³/₄", 195mm
VHJ7900	METAL VALVE EXTENSION, LARGE BORE	9", 230mm
*HALFE-300-7	DUAL WHEEL FLEXIBLE RUBBER EXT. 2-pack (not shown)	7", 178mm
*HALFE-300-9	DUAL WHEEL FLEXIBLE RUBBER EXT. 2-pack (not shown)	9", 230mm

\*Denotes special order item.

## TECH Valve Caps, Cores and Adaptors



Tech valve caps are made to meet all tire needs. A complete range of styles and designs are available to provide a clean and primary air seal.

Tech cores are ideal for passenger, truck and earthmover applications.

Tech heat-resistant red valve cores have been expressly designed for high temperature requirements such as truck, bus and commercial applications.

The VH430HT-F Filtered Valve Core is recommended for use with any dry balancing material.

#### VALVE CAPS



VALVE CA	VALVE CAFS			
Cat. No.	TR No.	Description	Box Qty.	
VHCAPS	—	PLASTIC VALVE CAPS	100	
VH51-1	VC-2	VALVE CAP with screwdriver top	100	
VH53HT/1	VC-3	DOME METAL VALVE CAP, heat resistant	100	
VH54HT/1	_	TRUCK VALVE CAP, heavy-duty metal, heat resistant	100	
VH82	_	DOUBLE-SEAL VALVE CAP extends valve 1/2", 13mm OAL	100	



#### LARGE BORE VALVE CAPS AND ADAPTORS

Cat. No.	TR No.	Description	Box Qty.
VHJ59	VC-6	VALVE CAP, large bore, screwdriver top	ea.
VHJ67	VC-7	HEX TOP for easy tightening and removal	ea.
VH65558	AD1	LARGE BORE HEXAGON ADAPTOR with ca (inside) converts large bore to standard bore	p ea.
VH65658	_	LARGE BORE ROUND ADAPTOR with cap (outside) converts large bore to standard bore	ea.



#### VALVE CORES

Cat. No.	TR No.	Description	Box Qty.
VH430/1	C-1	VALVE CORES—short type	100
VH430HT/1	—	HEAT RESISTANT VALVE CORE temperature range—40°F to 284°F (-40°C to 140°C)	100
VHJ440	C-2	VALVE CORE—large bore, long core	ea.
VHJ450	C-2	VALVE CORE—large bore, short core	ea.
VH430HT-F	_	FILTERED VALVE CORE high temp (shown above)	bag of 20

## TECH Valve Repair Tools and Accessories

Tech valve repair tools and accessories are ideal for making valve installations, removal, and repairs easier, simpler and less time consuming. Tech has a complete line of valve installation, removal and repair tools to fit any repair person's need.






#### VALVE CORE REPAIR TOOLS

Cat. No.	Description
VH604	2-WAY VALVE REPAIR TOOL, combination valve core driver and deflating pin, deeply knurled for easy handling
VH605	4-WAY VALVE REPAIR TOOL, repairs and reconditions inside and outside valve threads, inserts and removes cores
VH608	HEAVY-DUTY 4-WAY VALVE REPAIR TOOL, repairs and reconditions inside and outside valve threads, inserts and removes cores
VHJ608	4-WAY VALVE REPAIR TOOL, repairs and reconditions inside and outside valve threads, inserts and removes cores. Designed for large bore

#### VALVE CORE INSTALLATION/REMOVAL TOOLS



Cat. No.	Description
VH670	Extra long VALVE CAP TOOL for hard to reach valve cap installation and removal (not shown)
VH673	SCREWDRIVER with plastic handle for standard valve cores
VH674	HEX VALVE CORE TOOL designed for use with wrench while installing and removing valve cores
VH675	SCREWDRIVER with plastic handle for standard and large bore valve cores
VH679	SCREWDRIVER with recessed valve core pin
VH680	Extra long VALVE CORE TOOL, 8 <sup>1</sup> /2", 215mm heavy-duty, magnetic (not shown)



#### VALVE INSTALLATION TOOLS

Cat. No.	Description
VH671	QUICK MOUNT/DEMOUNTING VALVE TOOL for snap-in tubeless tire valves
VH672	LEVER MOUNTING TOOL for snap-in tubeless tire valves
VH676	NYLON LEVER VALVE MOUNTING TOOL, unbreakable (shown above)
VH678	HEX NUT DRIVER with hollow shaft to accept and tighten metal valve stems

## VALVE FISHING TOOLS, TUBE DEFLATORS, LIQUID FILLING AND EJECTOR TOOLS

Cat. No.	Description
VH598	AIR WATER ADAPTOR permits filling of tire with fluid or ballast from standard water hose
VH599	TIRE FILLING AND CORE EJECTOR for filling or evacuation of liquid from a tire. '/2" female pipe thread will attach to calcium tire filling pumps. Adaptors included
VH599RK	REPAIR KIT FOR VH599
VH606	CABLE-TYPE VALVE FISHING TOOL aids in installation of tube type tires
VH607	CHAIN-TYPE VALVE FISHING TOOL aids in installation of tube type tires
VH3215	TUBE DEFLATOR—single piece screw-on deflator for rapid evacuation of air from tube
VH3216	CLIP-ON, HEAVY-DUTY TUBE DEFLATOR for rapid evacuation of air from tube



## TECH Premium Air/Inflating Gauges and Chucks

Each of Tech's premium pocket and dual foot air gauges has a high tech, epoxy coated black finish with silver trim that will withstand extended exposure to salt spray, harsh







chemical environments, even petroleum products such as gasoline and oil.

Importantly, the premium dual foot design features a tapered head, which guides both the air chuck and gauge over the valve stem for a direct, positive contact seal. The tapered head reduces air seepage from around the valve for increased accuracy when inflating the tire or when gauging the tire's air pressure. The air tight seal will reduce labor time by eliminating the aggravation and time spent attempting to properly inflate tires or gauge air pressure.

#### PREMIUM POCKET AIR GAUGES

Cat. No.	Description
VHP659	PREMIUM STRAIGHT PUSH-ON PASSENGER GAUGE Straight-on chuck for hard-to-reach valves. 4-sided nylon bar, 2 sides calibrated 10–50 psi in I lb. units. Other 2 sides calibrated in 75–340 kPa. Black and silver premium finish.
VHP661	PREMIUM STANDARD PASSENGER GAUGE, 4-sided nylon bar, 2 sides calibrated 10–50 psi in I lb. units. Other 2 sides 75–340 kPa. Black and silver premium finish.
VHP662	PREMIUM TRUCK PENCIL GAUGE, 4-sided nylon bar, 2 sides calibrated 20–120 psi in 2 lb. units. Other 2 sides 150–810 kPa. Black and silver premium finish.
VHP663	PREMIUM LOW-LOW PRESSURE GAUGE for dune buggies, air lifts, ATV's and lawn and garden tractors. 4-sided nylon bar. 2 sides calibrated 1–20 psi in <sup>1</sup> / <sub>2</sub> lb. units. Other 2 sides 10–135 kPa. Black and silver premium finish.

#### PREMIUM DUAL FOOT AIR GAUGES

Cat. No.	Description
VHP664	PREMIUM DUAL FOOT POCKET GAUGE, tapered head design to allow a precise fit when checking air pressure. 4-sided nylon bar, 2 sides calibrated 20–120 psi in 2 lb. units. Other 2 sides calibrated 150–810 kPa. Black and silver premium finish.
VHP665	PREMIUM DUAL FOOT SERVICE GAUGE, tapered head design to allow a precise fit when checking air pressure. 4-sided nylon bar. 2 sides calibrated 10–150 psi in 2 lb. units. Numbers at 10 lb. intervals with 5 lb. marker between. Other 2 sides calibrated 80 to 1040 kPa. Black and silver premium finish.
VHP665M	PREMIUM H.D. METAL BAR DUAL FOOT SERVICE GAUGE tapered head design to allow a precise fit when checking air pressure. 2-sided heavy-duty metal bar. One side calibrated in 10–150 psi in 2 lb. units. Numbers at 10 lb. intervals with 5 lb. marker between. Other side calibrated 80 to 1040 kPa. Black and silver premium finish.
VHP668	PREMIUM STRAIGHT PUSH-ON 30° REVERSE ANGLE SERVICE GAUGE, tapered head design to allow a precise fit when using the straight chuck for inside dual wheels and a 30° reverse angle for outside wheels. 4-sided nylon bar. 2 sides calibrated 10–150 psi in 2 lb. units. Numbers at 10 lb. intervals with 5 lb. marker between. Other 2 sides calibrated 80–1040 kPa. Black and silver premium finish.
VHP668M	PREMIUM H.D. METAL BAR STRAIGHT PUSH-ON 30° REVERSE ANGLE SERVICE GAUGE, tapered head design to allow a precise fit when using the straight chuck for inside dual wheels and a 30° reverse angle for outside wheels. 2-sided heavy-duty metal bar. One side calibrated in 10–150 psi in 2 lb. units. Numbers at 10 lb. intervals with 5 lb. marker between. Other side 80–1040 kPa. Black and silver premium finish.
VHP669	PREMIUM STRAIGHT PUSH-ON 30° REVERSE ANGLE POCKET GAUGE, tapered head design to allow a precise fit when checking air pressure. Straight push-on/30° reverse angle head. 4-sided nylon bar. Two sides calibrated 20–120 psi in 2 lb. units. Other 2 sides calibrated 150–810 kPa. Black and silver premium finish.

#### PREMIUM DUAL FOOT CHUCKS

Cat. No.	Description
VHP696	PREMIUM DUAL FOOT CHUCK, tapered head design for precise contact when adding air inflation. For hard-to-reach valves on tractor, dual-wheel truck and bus tires, <sup>1</sup> /4" female N.P.T., 6", 150mm length. Black and silver premium finish.
VHP698	PREMIUM DUAL FOOT STRAIGHT PUSH-ON 30° REVERSE ANGLE LOCK-ON CHUCK, tapered head design for a positive valve contact. Straight-on/30° reverse angle chuck with threaded deep well lock nuts which lock onto valve when titled. '.4" female N.P.T., 6", 150mm length. Black and silver premium finish.
VHP698L	PREMIUM DUAL FOOT STRAIGHT PUSH-ON 30° REVERSE ANGLE EXTRA LONG LOCK-ON CHUCK, tapered head design for a positive valve contact. Straight-on/30° reverse angle chuck with threaded deep well lock nuts which lock onto valve when tilted. Extra long 14", 355mm length for the difficult to reach tire valve. 1/4" female N.P.T. Black and silver premium finish.

## TECH Air/ Inflating Gauges

R

VH663

VH661

VH659



( in the second

-----

.....

....

VH662

VH660

## TREAD DEPTH GAUGE, MASTER SERVICE GAUGE AND LARGE BORE GAUGES

Cat. No. Description	
----------------------	--

VH666	TREAD DEPTH GAUGE, 3 sides calibrated 0–1" in $^{1}/_{32}$ " black markings. 3 sides calibrated mm in red markings.
VH667	MASTER SERVICE GAUGE. Precision instrument for testing accuracy of tire gauges and meters. Calibrated 10–120 psi in 2 lb. units.
VHJ6110	SWIVEL GAUGE designed for large bore valves. The head adjusts to fit valves with shields, right angle or straight on. 2-sided nylon bar, one side calibrated 10–150 psi in 2 lb. units. Other side kPa 80–1040.
VHJ6111	STRAIGHT-ON PENCIL GAUGE fits large and standard bore valves. Designed to clip in shirt pocket. 4-sided nylon bar, 2 sides calibrated 20–120 psi in 2 lb units. Other 2 sides kPa 150–800


#### POCKET AIR GAUGES

Cat. No.	Description
VH659	STRAIGHT PUSH-ON STANDARD PASSENGER GAUGE 4-sided nylon bar, 2 sides calibrated 10–50 psi in 1 lb. units. Other 2 sides kPa 75–340.
VH660	AIR LIQUID TRACTOR GAUGE for air and liquid filled tires. 4-sided nylon bar, 2 sides calibrated 5-50 psi in 1 lb. units. Other 2 sides kPa 35-310.
VH661	STANDARD PASSENGER GAUGE, 4-sided nylon bar, 2 sides calibrated 10–50 psi in 1 lb. units. Other 2 sides kPa 75–340.
VH662	TRUCK PENCIL GAUGE, 4-sided nylon bar, 2 sides calibrated 20–120 psi in 2 lb. units. Other 2 sides kPa 150–810.
VH663	LOW-LOW PRESSURE GAUGE, 4-sided nylon bar, 2 sides calibrated 1–20 psi in ½ lb. units. Other 2 sides kPa 10–135.

#### **DUAL FOOT AIR GAUGES**

DUAL FOOT TRUCK GAUGE, 4-sided nylon bar, 2 sides calibrated 20–120 psi in 2 lb. units. Other 2 sides kPa 150–810.
DUAL FOOT SERVICE GAUGE, 2-sided nylon bar, one side calibrated 10–150 psi in 2 lb. units. Numbers at 10 lb. intervals. Other side kPa 80–1040.
STRAIGHT PUSH-ON 30° REVERSE ANGLE SERVICE GAUGE for standard bore valves. 2-sided nylon bar, one side calibrated 10–150 psi in 2 lb. units. Numbers at 10 lb. intervals. Other side kPa 80–1040.
STRAIGHT PUSH-ON 30° REVERSE ANGLE TRUCK GAUGE 4-sided nylon bar, 2 sides calibrated 20–120 psi in 2 lb. units. Other 2 sides kPa 150–810.





#### INFLATING GAUGES

Г

Cat. No.	Description
VH651	HEAVY-DUTY INFLATING GAUGE. Lightweight aluminum body with brass movement. 3-sided bar, 2 sides calibrated 10–120 psi in 2 lb. increments. One side kPa 70–800. 3 ft., .91m hose with clip-on air chuck. OSHA compliant.
VH651RH	3 ft., .91m REPLACEMENT HOSE for VH651 (not shown)
VH652	HEAVY-DUTY INFLATING GAUGE. Lightweight aluminum body with brass movement. 3-sided bar, 2 sides calibrated 10–120 psi in 2 lb. increments. One side kPa 70–800. 6 ft., 1.82m hose with clip-on air chuck. OSHA compliant.
VH652RH	6 ft., 1.82m REPLACEMENT HOSE for VH652 (not shown)
VH653	HEAVY-DUTY INFLATING GAUGE. Lightweight aluminum body with brass movement. 3-sided bar, 2 sides calibrated 10–120 psi in 2 lb. increments. One side kPa 70–800. 1 ft., .3048m hose with dual-foot chuck.
VH652HP	HANDLE REPAIR KIT
VH652RC2	REPLACEMENT DIAL CARTRIDGE
VH652VU2	REPLACEMENT INFLATION VALVE UNIT

## TECH Chucks, Chuck Repair Kits

or VH692



VHJ6105

#### EUROPEAN STYLE CLIP-ON AIR CHUCKS

CLOSED END EUROPEAN STYLE CLIP ON AIR CHUCK same as VH688 except has 1/4" N.P.T. female thread (not shown)
OPEN END EUROPEAN STYLE CLIP ON AIR CHUCK same as VH689 except has 1/4" N.P.T. female thread (not shown)
OPEN CHECK EUROPEAN STYLE AIR CHUCK AND CLIP for use on in line gauges, barbed end
CLOSED CHECK EUROPEAN STYLE AIR CHUCK AND CLIP, barbed end

#### AIR CHUCKS, CLIP AND REPAIR KITS

Cat. No.	Description
VH690	BALL FOOT AIR CHUCK, 1/4" female N.P.T.
VH691	BALL FOOT AIR CHUCK & CLIP, <sup>1</sup> /4" female N.P.T. clip firmly locks onto valve while inflating tire
VH692	OPEN CHECK BALL FOOT AIR CHUCK AND CLIP for use on air-line gauges, <sup>1</sup> / <sub>4</sub> " female N.P.T.
VH693	AIR CHUCK CLIP, with heavy-duty spring, firmly holds chuck onto valve while inflating tire
VH694	OPEN CHECK LOCK-ON CHUCK securely locks onto valve when pushed forward. Released when sleeve is pulled back. For use on air-line gauges. <sup>1</sup> /4" female N.P.T.
VH695	CLOSED CHECK LOCK-ON AIR CHUCK securely locks onto valve when pushed forward. Released when sleeve is pulled back. '/4" female N.P.T.
VHJ6105	CLIP-ON AIR CHUCK for large bore. Locks on valve when clip is pushed forward. <sup>1</sup> / <sub>4</sub> " female N.P.T.
VH690W	BALL FOOT CHUCK REPLACEMENT WASHER for VH690
VH690RK	BALL FOOT CHUCK REPAIR KIT for VH690 contains: ■ rubber washer ■ deflator pin ■ brass nut



VH694 or VH695

## TECH Rubber Air Hose



#### **DUAL FOOT CHUCKS, LARGE BORE CHUCKS & REPAIR KITS**

Cat. No.	Description
VH696	DUAL FOOT EXTENSION CHUCK, for hard-to-reach valves on tractor, dual-wheel truck and bus tires, 1/4" female N.P.T., nickel plated
VH698	DUAL FOOT STRAIGHT-ON AND 30° REVERSE ANGLE LOCK-ON AIR CHUCK, for hard-to-reach valves on tractor, dual-wheel truck and bus tires, <sup>1</sup> / <sub>4</sub> " female N.P.T., nickel plated
VHJ6100	RIGHT ANGLE CHUCK accepts large and standard bore valves, $^{\prime\prime\prime*}$ female N.P.T.
VHJ6102	LARGE BORE (LONG) LOCK-ON AIR CHUCK chuck locks on valve threads, 1/4" female N.P.T.
VH696W	REPLACEMENT WASHER for VH696 and VH698 chucks
VH696RK	DUAL FOOT CHUCK REPAIR KIT for VH696 contains: 2 rubber washers 2 deflator pins 2 nuts
VH698RK	DUAL FOOT CHUCK REPAIR KIT for VH698 contains: 2 rubber washers 2 deflator pins 2 locking nuts
VHP696RK	TAPER CHUCK REPAIR KIT for VHP696 contains: ■ 2 rubber washers ■ 1 tapered nut ■ 1 standard nut ■ 2 deflator pins (not shown)
VHP698RK	TAPER LOCK-ON CHUCK REPAIR KIT for VHP698 contains:         ■ 2 rubber washers       ■ 1 tapered locking nut         ■ 1 standard locking nut       ■ 2 deflator pins (not shown)

Tech's tough, durable EPDM rubber hose has a working pressure of 300 psi (2068 kPa). The recommended working temperature range is  $-40^{\circ}$ F ( $-40^{\circ}$ C) to  $+185^{\circ}$ F ( $85^{\circ}$ C).

RUBBER AIR HOSE		
Cat. No.	Description	
RAH1225	RUBBER AIR HOSE, 1/2", 15mm x 25', 7m, with fittings	
RAH1250	RUBBER AIR HOSE, 1/2", 15mm x 50', 15m, with fittings	
RAH12700	RUBBER AIR HOSE, 1/2", 15mm x 700', 213m	
RAH14700	RUBBER AIR HOSE, 1/4", 6mm x 700', 213m	
RAH3825	RUBBER AIR HOSE, 3/8", 10mm x 25', 7m, with fittings	
RAH3850	RUBBER AIR HOSE, 3/8", 10mm x 50', 15m, with fittings	
RAH38700	RUBBER AIR HOSE, 3/8", 10mm x 700', 213m	
AH490	HOSE CRIMPER HEAVY DUTY special order (not shown)	

## TECH Air Couplers











#### TRIPLE INTERCHANGE COUPLER

Triple interchange coupler Cat. No. VHC50 will accept Industrial type, Aro-type and Tru-flate type nipples. Will not accept Lincoln type nipples. Maximum recommended air pressure 150 p.s.i.

E-Z Mate Couplers eliminate back pressure during air tool connections.

#### E-Z MATE COUPLERS

Cat. No.	Description	Use With Industrial Nipples
VHCEZ14	1/4" BODY, 1/4" N.P.T.	VHC27, VHC28
VHCEZ38	³/₀" BODY, ³/₀" N.P.T.	VHC32, VHC33
VHCEZ12	1/2" BODY, 1/2" N.P.T.	VHC57, VHC60

#### INDUSTRIAL INTERCHANGE TYPE

Cat. No.	Description
VHC15	<sup>1</sup> /4" BODY, <sup>1</sup> /4" FEMALE N.P.T.
VHC27	<sup>1</sup> /4" NIPPLE, <sup>1</sup> /4" MALE N.P.T.
VHC28	<sup>1</sup> /4" NIPPLE, <sup>1</sup> /4" FEMALE N.P.T.
ARO TYPE	
Cat. No.	Description
VHC75	<sup>1</sup> /4" BODY, <sup>1</sup> /4" FEMALE N.P.T.
VHC77	<sup>1</sup> /4" NIPPLE, <sup>1</sup> /4" MALE N.P.T.
VHC78	<sup>1</sup> /4" NIPPLE, <sup>1</sup> /4" FEMALE N.P.T.

#### TRU-FLATE TYPE

Cat. No.	Description
VHC85	<sup>1</sup> /4" BODY, <sup>1</sup> /4" FEMALE N.P.T.
VHC83	<sup>1</sup> /4" NIPPLE, <sup>1</sup> /4" MALE N.P.T.
VHC84	<sup>1</sup> /4" NIPPLE, <sup>1</sup> /4" FEMALE N.P.T
LINCOLN TYPE	
Cat. No.	Description
VHC90	<sup>1</sup> /4" BODY, <sup>1</sup> /4" FEMALE N.P.T.
VHC91	<sup>1</sup> /4" NIPPLE, <sup>1</sup> /4" MALE N.P.T.
VHC92	<sup>1</sup> /4" NIPPLE, <sup>1</sup> /4" FEMALE N.P.T.

#### TRU-FLATE TYPE

Cat. No.	Description
VHC803	<sup>3</sup> / <sup>8</sup> " BODY, <sup>1</sup> / <sup>4</sup> " FEMALE N.P.T.
VHC809	<sup>3</sup> / <sup>8</sup> " NIPPLE, <sup>1</sup> / <sup>4</sup> " MALE N.P.T.
VHC810	<sup>3</sup> / <sup>8</sup> " NIPPLE, <sup>1</sup> / <sup>4</sup> " FEMALE N.P.T.
TRU-FLATE TYPE	
Cat. No.	Description
VHC805	3/8" BODY, 3/8" FEMALE N.P.T.
VHC807	3/8" NIPPLE, 3/8" MALE N.P.T.
VHC808	<sup>3</sup> / <sup>8</sup> " NIPPLE, <sup>3</sup> / <sup>8</sup> " FEMALE N.P.T.

#### TRU-FLATE TYPE

Cat. No.	Description
VHC815	1/2" BODY, 1/2" FEMALE N.P.T.
VHC817	1/2" NIPPLE, 1/2" MALE N.P.T.
VHC818	1/2" NIPPLE, 1/2" FEMALE N.P.T.

Cat. No.	Page	182
<b>Cat. No.</b> 09	l ugo	10040
		182AR
10	5	182R.
100		182TM
1082		184
10T	5	184AR
11		184R.
111	5	184TN
111R		185
111TM		185AC
113	5	186
115	5	186AC
116		187
117NB	5	187AC
11T		188
12		188AC
12T	5	189
13	5	189AC
13T	5	19
14	5	190
15		190AC
16	5	191
164	8	191AC
164R		192
		192
165	8	192AC
165T	8	193AC
165TM		194
		194
166	8	194AC
166R	9	195
167		195AC
167T	8	196
167TM		197
169		198
169R	9	199
17		1994
170		1996
170R	9	1997
170TM		20
172		200
172R	9	202
172TM	Ő.	203
174		204
174R	9	205
174TM		206
176		208
177	8	209
177R		211
177TM	9	212
178	8	214
178R		215
178TM		216
179		217
179R		220
17T	5	222
18		224
180		226
180AR	58	249W
180R		250-1
180TM	9	250UL

182		Q
182AR		
182R		
182TM		9
184		
184AR		
184R		
184TM		9
185		8
185AC		
186		
100		0
186AC		
187		
187AC	5	8
188		
188AC		
189		8
189AC	5	8
19		
190		
190AC		
191		8
191AC		
192		
192AC		
193AC8,	5	8
194		8
194AC		
195		
195AC		
196		8
197		8
198		8
199		
1994		
1996	3	1
1997	3	1
20		5
200		
202	1	8
203	1	8
204	1	8
205		
206		
208		
209	1	8
211	1	8
212		
214		
215	1	7
216	1	7
217		
220		
222		
224	1	6
226		
249W6		7
	,	
250-16	,	7
250UL6	,	7

051/001 6
251/38-16
251-16, 7
251UL6, 7
2527
252-16, 7
2537
253-17
254-17
254HD7
260WS6
2000030
2617
2627
2637
2647
2696, 27
2706, 16, 27
270P6, 27
2716, 27
271/386, 27
271P6, 27
2726, 27
27527
28027
28227
28327
28427
284C27
28627
291/386
2926
38614
386C14
386U14
38714
387C14
387U14
38814
388C14
388U14
38914
389C14
389U14
39014
390C14
390U14
39114
391C14
391U14
39214
392C14
392U14
392U14 39314
392U14 39314 393C14
392U       .14         393       .14         393C       .14         393U       .14
392U       .14         393       .14         393C       .14         393U       .14
392U       .14         393       .14         393C       .14         393U       .14         393U       .14         394       .14
392U
392U
392U       14         393       14         393C       14         393U       14         394       14         394C       14         394U       14
392U
392U       14         393       14         393C       14         393U       14         394       14         394C       14         394U       14

395U14
39614
396C14
396U14
40022
410SV34
418-0890721
418-0891021
50022
60012
600T12
600U13
60112
601U13
60212
602U13
60312
603C12
603U13
60412
604C12
604U13
60512
605C12
605U13
60612
606C12
606U13
60712
607C12
607U13
60812
608C12
608U13
60912
609C12
609U13
61012
610C12
610U 13
62012
620C12
620U13
62112
621340
621440
621840
622040
623040
621C12
621U13
62212
622C12
622U13
62312
623C12
623U13
62412
624C12

Cat. I	No	.Page
625		12
625C		12
625U		13
626		12
626U		13
627		12
627U		13
645-2	2R981A	32
	A6251TI	
645-A	A625TO	32
645-4	7501TI	30
645-A	A750TO	32
645-E	31125TF	
615 L	-X981A	20
672		37
704		20
	55G	
704-5	5G	20
704G		20
706-1		21
	D	
707H	D-5G	33
708H	D	33
	D	
711		33
712		33
720		20
720-5	5G	20
720-5	5G	20
721		20
/23		20
723M	۱	20
	l	
729		21
730C		21
731		21
732C		21
734		21
	5G	
734-5	5G	21
734Q		21
135	-	∠١
735-5	5G	21
735G		21
751		21
/00		20

761.....20

762	20
763	
	-
765	
766	20
767	20
768	20
770	-
-	-
772	
775	20
776	20
783	
830	
	-
840	9
841	9
842	
842-30	
843	
844	9
845	9
849	
850	
854	
855	37
858	37
859	
860	
861	
862	
863	37
864	37
865	
866	-
867	
868	
869	37
070	
870	37
• • •	
872	19
872 880	19 19
872 880 883	19 19 19
872 880 883	19 19 19
872 880	19 19 19 19
872 880 883 885 896	19 19 19 19 19
872 880 883 885 896 898	19 19 19 19 19 19 19
872 880 883 885 896 898 900	19 19 19 19 19 19 19 23
872 880 883 885 896 898 900 901	19 19 19 19 19 19 23 23
872 880 883 885 896 898 900 901 903 16	
872 880 883 885 896 898 900 901 903 16	
872 880 883 885 896 898 900 901 903 16	
872	
872	
872	
872	
872	
872	
872	
872	
872	
872	
872	
872	
872	
872	

925E1	7	23
925T10		
92610	3,	23
92710	6.	23
9281		22
929		24
931		23
933		
935		
936		23
938		23
939		
940		35
941		35
942		
944		.24
948		24
948Y		
949		
950		24
951		
951B		
951G		.24
951R		24
951Y		24
952		
953		
954		.31
955		31
956		
957		
958		
960		31
961		
962		
963		.20
964		20
965		
965T		
966		.23
967		31
968LB		
968RLB		
969		21
969B		21
969S		
970	• • • •	31
971		20
972		
973		
974		23
975		20
977		
978		
979		
981		31
983		
984		
985		
900	• • • •	35

986	.35
987	.35
988	24
989	.24
990	
AH490	10
BCL	.37
BP Chart	.13
Branding Letters	
Branding Numbers	34
	0-
CH10	.31
CH10AL	
CH13ALC	21
OTTOALO	.01
CH13ALMTO	.31
CH13MC	.31
CH13MTO	21
0111310110	.01
CH3	.31
CH5	.31
CH5AL	
CH60	.31
CHR1	.31
CT Chart	10
	.10
CTOR Chart	11
FP-700	.25
FP-700L	
FP-708	25
FP-730	.25
FP-744	.25
FP-744HL	25
FP-744L	.25
FP-746L	
FP-755	.25
FD 7750	
FP-775C	.25
FP-792L	25
IF-/92L	.20
FP-794L	.25
FP-794LS	.25
FRR38	25
<b>LUUSO</b>	.35
GAI12880	39
0.414.000.4	
GAI12894	.39
CA112904C	20
GAI120940	.39
GAI12894C GAI12894P	39
GAIBV-04	.39
GAIBVA-3	30
GAIG411500	.39
GAIG412000	.39
GAIG412001	30
GAIG413000	.39
GAIG420300	.39
GAIG420302	30
GAIG421500	.39
GAIG422500	.39
GAIG432020	30
GAIG432001	.39
GAIG432003	
GAIG433501	39
GAIG450301	20
GAIG451600	.03
GAIG451000	.39
GAIG454000	.39
GAIG454000	.39 .39
GAIG451000 GAIG454000 GAIG460700	.39 .39
GAIG454000	.39 .39

	_
Cat. No.	Page
GAIJ1	39
GSL	37
HALFE-300-7	
HALFE-300-9	
HALG-170S	
HALN-1600	41
HALOR-463-T	31
HALOR-469-T	
HALTV-416MC.	
HALTV-544C	
HN8	34
IDOR/200	37
Ken Tool	
KEN30606	
L-Rings	31
MAG10	33
MH26470	34
MONBRS	
MONM1616H	20
MONM1721/24	
MONM2519H	38
MONM2626H	
MONM3015H	
MONM4215H	
MONM45/7	38
MONM4824	38
MONM6732	38
MONMC	
MONSRS	
MONTR-1315/2	
MONTR2621E.	38
MONTRDD	
MONTRM	
MONTROC-XL.	
MONTRRS	38
PB-ATC	21
PB-B	
PS-1	
RAH1225	
RAH1250	49
RAH12700	49
RAH14700	49
RAH3825	
RAH3850	
RAH38700	
RCD1	55
<b>Repair Manuals</b>	56
Repair Videos	
Repair	
	50
Wall Charts	
RH102	
RH104	28
RH107	
RH109	
RH111	
RH118	28
RH120	28
RH122	

RH129P28
RH15228
RH15628
RH30028
RH30228
RH30428
RH30628
RH30828
RH31028
RH31228
RH31428
RH50528
RH50728
RH50928
RH51128
RH55128
RH55328
RH60128
RH60328
RH61128
RH61328
RH61928
RH62529
RH62629
RH62729
RH63529
RSB329
S100930
S101026
S1011
S1011-1
S103225
S103525
S103625
S103725, 26
S103925
S104026
S104126
S1041/3826
S104326
S104426
S104526
S104626
S1046D26
S104726
S1047XL26
S104826
S104926
S1055N26
S105626
S105726
S125B36
S125B-22036
S130-1
S130-2
S130-3
S130-436
S130-536
S131-1236

S131-636
S145/AW
S145/R-136
S145/R-236
S145/R-336
S145/R-436
S145/R-536
S145/W-1
S145/W-236
S145/W-336
S145/W-436
S145/W-536
S145/W-636
S145A36
S145B36
S18035
S18235
S2000
S200130
S200230
S200330
S200430
S2005
S200630
S200730
S200830
S200930
S201030
S201130
S2020
S2020-101
S2020-10436
S202130
S2022
S2023
S202730
S2029
S203230
S203330
S204036
S2042
S2042-12
S2043
S204536
S204636
S204736
S220430
S87027
S87227
S872S27
S87327
S87427
S87527
S87927
S89029
S89129
S89229
S89329
S89429

0000	~~
S896	.29
S897	29
S898	
S918	.26
S921	.26
S922	
	-
S946	.29
S947	
S985	.29
S986	
S990	.25
S991	25
	-
S992	.25
S99925,	26
SIP	.34
SK12	14
SK16	.14
SK20	14
SK24	
SK12R	14
SK16R	.14
SK20R	.14
SK24R	
•	
SK12U	.14
SK16U	
SK20U	.14
SK24U	
51/240	.14
Skidder Repair	
Chart	. –
	15
SLP6550	
SLP6550	.26
SLP6550 SOCKETS	.26 .32
SLP6550 SOCKETS SS10	.26 .32 .34
SLP6550 SOCKETS SS10	.26 .32 .34
SLP6550 SOCKETS SS10 TA	.26 .32 .34 .33
SLP6550 SOCKETS SS10	.26 .32 .34 .33
SLP6550 SOCKETS SS10 TA TL100	.26 .32 .34 .33 .33
SLP6550 SOCKETS SS10 TA TL100 TL150	.26 .32 .34 .33 .33 .33
SLP6550 SOCKETS SS10 TA TL100 TL150 TL200	.26 .32 .34 .33 .33 .33 .33
SLP6550 SOCKETS SS10 TA TL100 TL150 TL200	.26 .32 .34 .33 .33 .33 .33
SLP6550 SOCKETS SS10 TA TL100 TL150 TL200 TL250	.26 .32 .34 .33 .33 .33 .33 .33
SLP6550 SOCKETS SS10 TA TL100 TL150 TL200. TL250 TLP60	.26 .32 .33 .33 .33 .33 .33 .33 .33
SLP6550 SOCKETS SS10 TA TL100 TL150 TL200. TL250 TLP60	.26 .32 .33 .33 .33 .33 .33 .33 .33
SLP6550 SOCKETS SS10 TA TL100 TL150 TL200. TL250. TLP60 TM300	.26 .32 .33 .33 .33 .33 .33 .33 .33 .33
SLP6550 SOCKETS SS10 TA TL100 TL150 TL200 TL250 TLP60 TM300 TM400	.26 .32 .33 .33 .33 .33 .33 .33 .33 .33
SLP6550 SOCKETS SS10 TA TL100 TL150 TL200. TL250. TLP60 TM300	.26 .32 .33 .33 .33 .33 .33 .33 .33 .33
SLP6550 SOCKETS SS10 TA TL100 TL150 TL200 TL250 TL250 TLP60 TM300 TM400 TM500	.26 .32 .33 .33 .33 .33 .33 .33 .33 .33 .33
SLP6550 SOCKETS SS10 TA TL100 TL150 TL200 TL250 TLP60 TM300 TM400 TM500 TMR106259	.26 .32 .33 .33 .33 .33 .33 .33 .33 .33 .33
SLP6550 SOCKETS SS10 TA TL100 TL150 TL200 TL250 TLP60 TM300 TM400 TM500 TMR106259 TMR106572	.26 .32 .33 .33 .33 .33 .33 .33 .33 .33 .33
SLP6550 SOCKETS SS10 TA TL100 TL150 TL200 TL250 TLP60 TM300 TM400 TM500 TMR106259 TMR106572	.26 .32 .33 .33 .33 .33 .33 .33 .33 .33 .33
SLP6550 SOCKETS SS10 TA TL100 TL150 TL250 TL250 TLP60 TM300 TM400 TM500 TMR106259 TMR106572 TMR107517	.26 .32 .33 .33 .33 .33 .33 .33 .33 .33 .33
SLP6550 SOCKETS SS10 TA TL100 TL150 TL200 TL250 TLP60 TM300 TM400 TM500 TMR106259 TMR106572	.26 .32 .33 .33 .33 .33 .33 .33 .33 .33 .33
SLP6550 SOCKETS SS10 TA TL100 TL150 TL250 TL250 TLP60 TM300 TM400 TM500 TMR106259 TMR106572 TMR107517 TMR107518	.26 .32 .33 .33 .33 .33 .33 .33 .33 .33 .33
SLP6550 SOCKETS SS10 TA TL100 TL150 TL200 TL250 TLP60 TM300 TM400 TM400 TM500 TMR106259 TMR106572 TMR107517 TMR107518 TMR107985	$\begin{array}{c} .26\\ .32\\ .33\\ .33\\ .33\\ .33\\ .33\\ .33\\ .33$
SLP6550 SOCKETS SS10 TA TL100 TL150 TL200 TL250 TLP60 TM300 TM400 TM600 TMR106259 TMR106572 TMR107517 TMR107518 TMR107985 TOR Chart	.26 .32 .33 .33 .33 .33 .33 .33 .33 .33 .33
SLP6550 SOCKETS SS10 TA TL100 TL150 TL200 TL250 TLP60 TM300 TM400 TM600 TMR106259 TMR106572 TMR107517 TMR107518 TMR107985 TOR Chart	.26 .32 .33 .33 .33 .33 .33 .33 .33 .33 .33
SLP6550 SOCKETS SS10 TA TL100 TL150 TL200 TL250 TLP60 TM300 TM400 TM500 TMR106259 TMR106572 TMR107517 TMR107518 TMR107518 TMR107985 TOR Chart TP6000	$\begin{array}{c} .26\\ .32\\ .33\\ .33\\ .33\\ .33\\ .33\\ .33\\ .33$
SLP6550 SOCKETS SS10 TA TL100 TL150 TL200 TL250 TLP60 TM300 TM400 TM500 TMR106259 TMR106572 TMR107517 TMR107518 TMR107518 TMR107985 TOR Chart TP6000 TP7000	$\begin{array}{c} .26\\ .32\\ .33\\ .33\\ .33\\ .33\\ .33\\ .33\\ .33$
SLP6550 SOCKETS SS10 TA TL100 TL150 TL200 TL250 TLP60 TM300 TM400 TM500 TMR106259 TMR106572 TMR107517 TMR107518 TMR107518 TMR107985 TOR Chart TP6000	$\begin{array}{c} .26\\ .32\\ .33\\ .33\\ .33\\ .33\\ .33\\ .33\\ .33$
SLP6550 SOCKETS SS10 TA TL100 TL150 TL200 TL250 TLP60 TM300 TM400 TM500 TMR106259 TMR106572 TMR107517 TMR107518 TMR107518 TMR107985 TOR Chart TP6000 TP7000 TP9000	$\begin{array}{c} .26\\ .32\\ .33\\ .33\\ .33\\ .33\\ .33\\ .33\\ .33$
SLP6550 SOCKETS SS10 TA TL100 TL150 TL200 TL250 TLP60 TM300 TM400 TM500 TMR106259 TMR106572 TMR107517 TMR107518 TMR107518 TMR107985 TOR Chart TP6000 TP7000 TP9000 TR412	$\begin{array}{c} .26\\ .32\\ .33\\ .33\\ .33\\ .33\\ .33\\ .33\\ .33$
SLP6550 SOCKETS SS10 TA TL100 TL150 TL200 TL250 TLP60 TM300 TM400 TM500 TMR106259 TMR106572 TMR107517 TMR107518 TMR107518 TMR107985 TOR Chart TP6000 TP7000 TP9000 TR412	$\begin{array}{c} .26\\ .32\\ .33\\ .33\\ .33\\ .33\\ .33\\ .33\\ .33$
SLP6550 SOCKETS SS10 TA TL100 TL150 TL200 TL250 TLP60 TM300 TM400 TM500 TMR106259 TMR106572 TMR107518 TMR107518 TMR107518 TMR107985 TOR Chart TP6000 TP7000 TP7000 TP9000 TR412 TR413/500	$\begin{array}{c} .26\\ .32\\ .33\\ .33\\ .33\\ .33\\ .33\\ .33\\ .33$
SLP6550 SOCKETS SS10 TA TL100 TL150 TL200 TL250 TL250 TMP60 TM300 TM400 TM500 TMR106259 TMR106572 TMR107517 TMR107517 TMR107518 TMR107985 TOR Chart TP6000 TP7000 TP7000 TP9000 TP9000 TR412. TR413/500 TR413CH/100	$\begin{array}{c} .26\\ .32\\ .33\\ .33\\ .33\\ .33\\ .33\\ .33\\ .33$
SLP6550 SOCKETS SS10 TA TL100 TL150 TL200 TL250 TLP60 TM300 TM400 TM500 TMR106259 TMR106572 TMR107518 TMR107518 TMR107518 TMR107985 TOR Chart TP6000 TP7000 TP7000 TP9000 TR412 TR413/500	$\begin{array}{c} .26\\ .32\\ .33\\ .33\\ .33\\ .33\\ .33\\ .33\\ .33$
SLP6550 SOCKETS SS10 TA TL100 TL150 TL200 TL250 TL250 TMP60 TM300 TM400 TM500 TMR106259 TMR106572 TMR107517 TMR107517 TMR107518 TMR107985 TOR Chart TP6000 TP7000 TP9000 TP9000 TP9000 TR412 TR413/500 TR413CH/100 TR414/100	$\begin{array}{c} .26\\ .3.2\\ .3.3\\ .3.3\\ .3.3\\ .3.3\\ .3.3\\ .3.3\\ .3.3\\ .3.3\\ .3.3\\ .3.3\\ .3.3\\ .3.3\\ .2.4\\ .4.4\\ .4.5\\ .3.3\\ .3.3\\ .40\\ .40\\ .40\\ .40\\ \end{array}$
SLP6550 SOCKETS SS10 TA TL100 TL150 TL200 TL250 TLP60 TM300 TM400 TM500 TMR106259 TMR106572 TMR107517 TMR107517 TMR107518 TMR107518 TMR107985 TOR Chart TP6000 TP7000 TP9000 TP9000 TP9000 TP9000 TR412. TR413/500. TR413CH/100 TR414/100 TR415/100	$\begin{array}{c} .26\\ .32\\ .33\\ .33\\ .33\\ .33\\ .33\\ .33\\ .33$
SLP6550 SOCKETS SS10 TA TL100 TL150 TL200 TL250 TLP60 TM200 TM400 TM500 TMR106259 TMR106572 TMR107517 TMR107518 TMR107518 TMR107985 TOR Chart TP6000 TP7000 TP9000 TP9000 TP9000 TP412 TR413/500 TR413/500 TR415/100 TR415/100 TR418/500	$\begin{array}{c} .26\\ .32\\ .33\\ .33\\ .33\\ .33\\ .33\\ .33\\ .33$
SLP6550 SOCKETS SS10 TA TL100 TL150 TL200 TL250 TLP60 TM200 TM400 TM500 TMR106259 TMR106572 TMR107517 TMR107518 TMR107518 TMR107985 TOR Chart TP6000 TP7000 TP9000 TP9000 TP9000 TP412 TR413/500 TR413/500 TR415/100 TR415/100 TR418/500	$\begin{array}{c} .26\\ .32\\ .33\\ .33\\ .33\\ .33\\ .33\\ .33\\ .33$
SLP6550 SOCKETS SS10 TA TL100 TL150 TL200 TL250 TLP60 TM200 TM300 TM400 TM500 TMR106259 TMR106572 TMR106572 TMR107517 TMR107518 TMR107518 TMR107985 TOR Chart TP6000 TP7000 TP9000 TP9000 TP412 TR413/500 TR413CH/100 TR418/500 TR418/500 TR418/500 TR418CH/100	$\begin{array}{c} .26\\ .32\\ .33\\ .33\\ .33\\ .33\\ .33\\ .33\\ .33$
SLP6550 SOCKETS SS10 TA TL100 TL150 TL200 TL250 TLP60 TM200 TM400 TM500 TMR106259 TMR106572 TMR107517 TMR107518 TMR107518 TMR107985 TOR Chart TP6000 TP7000 TP9000 TP9000 TP9000 TP412 TR413/500 TR413/500 TR415/100 TR415/100 TR418/500	$\begin{array}{c} .26\\ .32\\ .33\\ .33\\ .33\\ .33\\ .33\\ .33\\ .33$

Cat. No.	Page
Cat. No. TR425	40
	+0
Training Class	
Information	57
TRI412	42
TRI413/500	40
TRI414/100	
TRI415/100	42
TRI418/500	
TRI423/100	
TRI425	
TRR/30	35
TRT1046,	7 59
TRT105	1,00
UNIP	7
UNIPOP	7
UNIT	7
UVEXB2	
VH3215	
VH3216	46
VH34	
VH35	
VH36	44
VH37	44
VH430/1	15
VI 1400/ 1	45
VH430HT/1	45
VH430HT-F3	
VH4567	40
VH51-1	
	40
VH521MS	
VH523MS	
VH530MS	41
VH53HT/1	
VH54HT/1	
VH5562B	
VH5566B	40
VH5567B	40
VH580	
VH582	
VH584	43
VH591	
VH592	
VH594	
VH595	43
VH596	
VH597	
VH598	
VH599	46
VH599RK	46
VH600HP	/1
VH601	
VH602	44
VH602HP	41
VH603	44
VU604	<del>۲۲</del>
VH604	
VH605	
VH606	46
VH607	
	40

VH608......46

	44
	44
VH646	44
VH651	48
VH651RH	48
	48
VH652HP	
VH652BC	248
VH652BH	
VH652VII	248
VH653	
VH65558	40
	45
	48
	48
	48
	48
	48
VH668	48
VH669	48
VH670	46
	46
	46
	46
	46
	40
	40
	49
	49
	49
VH690	49
VH690RK	49
VH690W.	49
VH691	49
VH692	49
	49
	49
	49
	49
	49
	49
	41
VH722MS	41
VH723MS	41
VH724MS	41
VH725MS	41
VH726MS	41
VH727MS	41
VH728MS	41

V	н	73	33	3											4	1
		7:														
		73														
		73														
V	Ц	7	56	:	•	••••	•••	1	•••	•••	•••				т 1	1
V   \/		7	50	) :	•••	••••	•••		•••	•••	•••		•••		+ 1	1
	Н	7	20	5 	•	•••	•••	•	•••	•••	• •	•	•••		4	1
		70														
		70														
V	H	82	2.	•••	•••	• • •	••	•	•••	••	•••	•••	•••		4	5
V	Η	82	22	2	•	•••	••	•	•••	••	• •	• •	•••	.4	4	4
		82														
		82														
V	Н	82	27	·										.4	4	4
V	Н	93	36	δA	١.										4;	3
		93														
		В														
V	н	c	1!	5			•••			•••				ļ	5(	n
		č														
		č														
		c														
	Н	C C	კ. 													
					•	• • •	•••	•	•••	•••	•••	•	•••	;		U
V	Н	C	6	J .	•	•••	••	•	•••	•••	•••	•	•••			U
		С														
		С														
		С														
V	Η	С	8(	03	3									.!	5	0
V	Η	С	8(	25	5									.!	5	0
V	Н	С	8(	07	<b>7</b>									.!	5	0
V	Н	С	8(	30	3									.!	5	0
V	Н	С	8(	90	)									Į	5	0
		C														
		C														
v	н	č	۵ م	17												
		č				•••	••			•••	•••				51	n
V	Ц	c	Q'	2	, .	••••	••	•	•••	•••	•••				51	n
		c														
		C														
		C														
V	Н	C	9	1.	•	•••	••	•	•••	••	•••	• •	•••			0
V	H	č	92	2.	-	•••	••	•	•••	• •	••	• •	•••		5	0
		С														
V	Η	С	E	Z	12	2.	•••	•	•••	• •	• •	•••	• • •	.!	5	0
		С														
V	Η	С	E	Z	38	8.								.!	5	0
V	Н	14	3	Oŀ	ľ	T,	/1								4:	2
V	Н	15	2	11	M	S									42	2
		15														
V	Н	16	0	01	H	Р									4:	2
		17														
		17														
		17														
v   \/	Ľ	17	2	51	۱۷ ۱/۱			•	•••	•••	•••	•••		,	т, 1'	2
		17														
		17														
V		17	2	oľ		5	•	•	•••	••	•••	•	•••		+/	2

VHI729MS ......42

VHI734.....42

VHI73642
VHI75642
VHI75842
VHICAPS42
VHJ425043
VHJ44045
VHJ445043
VHJ45045
VHJ460043
VHJ475043
VHJ490043
VHJ58843
VHJ5945
VHJ60846
VHJ610049
VHJ610249
VHJ610549
VHJ611048
VHJ611148
VHJ65043
VHJ65343
VHJ6745
VHJ67043
VHJ69043
VHJ767844
VHJ773444
VHJ790044
VHJ82944
VHJAD443
VHJSP243
VHP65947
VHP66147
VHP66247
VHP66347
VHP66447
VHP66547
VHP665M47
VHP66847
VHP668M47
VHP66947
VHP69647
VHP696RK49
VHP69847
VHP698L47
VHP698RK49
WH121225
WH123825
WH381425
Wheel Weights32
Theor Worging

## TECH Training and support materials

Tech offers an extensive array of step-by-step How-To-Repair manuals, videos and wall charts. Our How-To-Repair manuals and videos are designed to simply and effectively demonstrate correct, proven methods to properly repair all types of tires. Tech wall charts clearly and quickly communicate How-To-Repair procedures and provide detailed instructions on selecting the correct repair unit for the job. **Repair hot line for continental United States and Canada, 1-800-433-TECH or** 

1-800-336-TECH.









#### **TECH HOW-TO-REPAIR MANUALS**

Cat. No. Description							
RM-1	Tube Repair						
RM-2	RM-2 Valve Repair						
RM-3	I-3 Radial-Seal® Repair						
RM-4	4 250UL and 251UL Uni-Seal® Ultra Repair on a speed rated tire						
RM-5	2-Piece Repair method						
RM-6	Permacure® Repair						
RM-7	Bias Ply truck section repair using the Tech BP® repair method						
RM-8	Repair of a radial truck sidewall using a Centech® centering radial repair unit						
RM-9	Centech® section repair of a radial truck sidewall with multiple cable damage						
RM-10	Section repair of a radial truck crown using a Centech® centering radial repair unit						
RM-11	Section repair of agricultural and skidder tires using a BP° bias ply repair unit						
RM-12	Centech® section repair of a radial earthmover tire with sidewall damage						
RM-13	249W Uni-Seal® Plus repair on a passenger tire						
RM-15	Section repair of a bias earthmover tire						
RM-1 through RM-10 as well as RM-15 also available in Spanish. Add "S" suffix to catalog number to order. Example: RM-1S							

#### \_\_\_\_\_

#### **TECH HOW-TO-REPAIR VIDEOS & CDS** Cat. No. Description Uni-Seal® and 2-Piece interactive training CD contains: RCD1 Uni-Seal<sup>®</sup> repair of a performance tire 2-Piece repair of a medium truck tire Video Footage Tire Conditions ■ RM-4 & RM-5 Product List RT-1 √/₂" VHS tape contains the following How-To-Repair procedures: Centech<sup>®</sup> Crown Repair BP<sup>®</sup> Repair Centech<sup>®</sup> Sidewall Repair ✓ /₂" VHS tape contains the following How-To-Repair procedures: Permacure\* Repair–Passenger Permacure\* Repair–Truck RT-2 <sup>1/2</sup>" VHS tape contains the following How-To-Repair procedures: ■ Tube Repair ■ 2-Piece Repair RT-3 250 & 251 Uni-Seal<sup>®</sup> Repair Radial-Seal<sup>®</sup> Repair V/e" VHS tape contains the following How-To-Repair procedures: Performance tire repair using 251 Uni-Seal" Performance tire repair using 251-1 Uni-Seal" stem and CT-12 RT-4 Centech<sup>®</sup> centering radial repair unit Performance tire repair using Permacure<sup>®</sup> 222 and a CT-12 Centech® centering radial repair unit Spanish <sup>1</sup>/<sub>2</sub>" VHS tape contains the following How-To-Repair videos produced with Spanish audio: RT-1, RT-2, RT-3 BT-5 RT-6 1/2" VHS tape contains 250UL Uni-Seal® Ultra repair of a passenger tire, sidewall and 251UL Uni-Seal® Ultra repair of a crown injury in a radial, light truck tire RT-8 $^{1\!/_2"}$ VHS tape details nail hole repairing through the retread process RT-8S Spanish version of RT-8, 1/2" VHS tape details nail hole repairing through the retread process RT-9 $^{\prime\prime}\!{}_{\!2}"$ VHS tape contains Uni-Seal $^{\!\circ}$ Ultra repair of the crown area of a light truck tire $\prime\prime z^{u}$ VHS tape contains the two-piece repair system in the crown of a medium truck tire. Also available in PAL (RT-12P) RT-12

All Tech How-To-Repair videos available in NTSC, PAL and SECAM formats

#### **TECH WALL CHARTS**

Cat. No.	Wall Chart	Description						
BP	BP Bias Ply Size of Injury Repair Chart	Large wall chart contains complete information on proper selection of BP <sup>®</sup> bias ply repair units						
СТ	Centech Size of Injury/Repair Selection Chart	Large wall chart contains complete information on selecting the proper Centech <sup>®</sup> radial repair units for passenger, light truck, medium truck and tractor tires						
CTOR	Centech Off Road Repair Selection Chart	Large wall chart contains complete information on selecting the proper Centech <sup>®</sup> radial OTR repair units						
PTC	Performance Tire Wall Chart	Two-sided repair chart. Side one features application of CT Radial/Permacure 2-Piece repair method in a Perform- ance Passenger tire. Side two features a 250UL and 251UL Uni-Seal repair of a Performance Passenger tire						
RBC	Radial and Bias Repair Chart	Two-sided repair chart. Side one features a Two-Piece nail hole repair using Centech <sup>®</sup> centering repairs, stems and carbide cutters. Side two features a nail hole repair ( $1/4$ ", 6mm and $3/4$ ", 9mm injuries) using Tech Uni-Seals <sup>®</sup> and cutters						
TOR	TOR Wall Chart	Large wall chart contains complete information on selecting the proper Tech TOR repair unit for off-road tires						
VHSC	Tech Valve Hardware Selection Chart	Large wall chart contains complete information on selecting proper valve hardware for passenger, light truck and medium truck applications						

## TECH INTERNATIONAL

Authorized Tire Repair Technician Training Programs







## Profit from Tire Repair Education.

Tech International began factory training of our sales force and customers in 1970. Today, Tech offers specific tire repair courses that incorporate the latest tire repair techniques recommended by the major tire manufacturers, as well as the most cost effective methods of tire repairing. All of these courses include classroom instruction on today's most current construction, tire size and inspection information. Tech's Authorized Repair Technician Programs are available at Tech's Corporate Headquarters, at one of our regional training centers around the world, or at your location. Training at any of Tech's training facilities is highly recommended because of the superior hands-on training.

What good does specialized training do? It lets you...

- Improve customer satisfaction
- Decrease repair liability
  Decrease costs
- Make proper tire repairs
  Increase profitability

## Automotive Tire Dealer Course



This two day seminar provides automotive technicians with the latest tire industry recommendations and hands-on procedures for the full spectrum of passenger and light truck tire and wheel service. Proper tire repair, use of tire changing and balancing equipment, vehicle lifts, and lug nut torque is covered based on tire industry and manufacturer's guidelines. Students who meet the requirements will receive the Tire Industry Association (TIA) Basic ATS certificate and Tech AUTHORIZED NAIL HOLE REPAIR TECHNICIAN certificate and arm patches.

#### Commercial Tire Dealer Course



This two day seminar is the general tire repair course in tire construction, inspection, and basic tire repair. The repair methods taught in this course are the most current industry recommended procedures. We also cover field repairing of farm and earthmover tires. The second portion of the course includes the Tire Industry Association's (TIA) Basic CTS program. Classroom only training covers OSHA Regulation 29 CFR Part 1910.177 servicing single piece and multi-piece rim wheels. Students who meet the requirements will receive the Tire Industry Association (TIA) Basic CTS certificate and Tech AUTHORIZED NAIL HOLE REPAIR TECHNICIAN certificate and arm patches.

#### Section Repair Course



This is a specialty course where the student is educated in the latest theory and hands-on techniques used in the section repair of truck and tractor tires. The prerequisite for this course is successful completion of the Commercial Tire Dealer Seminar. Hands-on training utilizes spotters and Monaflex Vulcanizing Systems. Once students have completed the required hands-on demonstrations there is a final exam. If the students pass the written test they will receive the Tech AUTHORIZED SECTION REPAIR TECHNICIAN certificate and arm patches.

#### Off The Road Tire Repair Course



The OTR tire repair course is a specialty course conducted twice per year at Tech's Training Center in Johnstown, Ohio. In this course the student learns the latest techniques used in the section repair of bias and radial off road tires. The course also covers the latest OTR tire construction, tire storage requirements and tire inspection techniques. All students are required to complete hands-on demonstrations and complete a written test. If the attending students pass the written test and complete all of the hands-on requirements, they will receive the Tech AUTHORIZED OTR TIRE REPAIR TECHNICIAN certificate and arm patches.

#### TIA Certification Courses



In addition to tire repair, Tech provides Tire Industry Association (TIA) Certification Programs. Tech's training staff has been fully accredited as Certified TIA Instructors for the highly successful Commercial Tire Service (CTS) and the new Automotive Tire Service (ATS) programs.

Our training center in Johnstown, Ohio, USA is fully equipped to handle hands-on tire and wheel service portions of these courses.

#### On-Site Nail Hole Repair Training

TECH INTERNATIONAL has a knowledgeable training staff, along with fully trained regional managers and network of Tech distributors to satisfy all of your training needs. Tech has conducted training programs to train and authorize our entire distributor network. In the United States and Canada, nail hole repair training courses are also conducted by our well-trained distributors. We have over 30 years experience in training repair personnel using the latest tire repair techniques. Please contact Tech International or your local Tech Distributor for a factory training course schedule or to set up an in-house training seminar.

For More Information, Contact the Training Department at Tech InternationalPhone(800)433-8324|(800)336-8324|(740)967-9015Fax(740)967-7203|Visit our Web site at: www.techtirerepairs.com



## **CENTECH** & **THERMACURE** Aramid Reinforced Radial Repairs

Thermacure Aramid reinforced radial repair units have Tech's bead label, which allows the repair technician to record month, year and other identification for warranty purposes.



Introducing Thermacure Aramid reinforced repairs for radial truck and Centech Aramid reinforced repairs for radial OTR tires. Tech combines superior compounding with the unsurpassed strength of Aramid cord reinforcement. Aramid cord, five times stronger than steel, is the strongest fabric available today. **This added strength enables Tech to produce a repair that has fewer reinforcing plies, yet reduces the unsightly bulge!** 

Centech and Thermacure Aramid's fewer plies yield greater flexibility, simplifying installation and improving performance in the most extreme conditions.

Thermacure Aramid reinforced repairs are available with Thermacure cushion gum in sizes CT-40, CT-42, and CT-44. These repairs can be used in most heat curing applications such as Monaflex vulcanizing systems, section molds, and curing chambers.

Cloth back style Centech Aramid OTR repairs are available in sizes listed below. These repairs should be used with Tech Vulgum in a heat curing system.

#### THERMACURE ARAMID REINFORCED

					-00-
Cat. No.	Description	Box Qty.	Dim. (inches)	Dim. (mm)	
180AR	CT-40AR	10	4 x 8	100 x 200	00 00 00
182AR	CT-42AR	5	5 x 10	125 x 250	
184AR	CT-44AR	5	5 x 13	125 x 330	×0.0%






#### CENTECH ARAMID REINFORCED REPAIR UNITS

Cat. No.	Description	Box Qty.	Dim. (inches)	Dim. (mm)
185AC	CT-45AC*	5	8 x 9 <sup>1</sup> / <sub>8</sub>	200 x 230
186AC	CT-46AC	5	5 <sup>1</sup> / <sub>2</sub> x 16	140 x 405
187AC	CT-55AC*	3	10¹/₄ x 13	260 x 330
188AC	CT-50AC	3	7 <sup>1</sup> / <sub>2</sub> x 19 <sup>3</sup> / <sub>4</sub>	190 x 500
189AC	CT-65AC*	3	13 x 16 <sup>1</sup> / <sub>2</sub>	330 x 420
190AC	CT-52AC	3	10 x 22	250 x 560
191AC	CT-75AC*	3	17 <sup>3</sup> / <sub>4</sub> x 20 <sup>3</sup> / <sub>4</sub>	450 x 530
192AC	CT-56AC	3	10 <sup>1</sup> / <sub>2</sub> x 29	265 x 735
193AC	CT-85AC*	1	22 x 28	560 x 710
194AC	CT-60AC	3	10¹/₂ x 34	265 x 860
195AC	CT-72AC	1	13³/₄ x 30	345 x 760

\*Denotes repair unit is for injuries in the "T-T" Crown Area only.



## TECH UNI-SEAL INJURY MEASURING TOOL



#### EUROTECH B.V.

15, Ballinderry Road Lisburn, BT28 2SA Northern Ireland, U.K. TEL: 44-2892-665721 FAX: 44-2892-601611 info@eurotyrerepair.com

#### Tech Europe BVBA

Bremheidelaan 6 2300 Turnhout Belgium TEL: (011-321) 442-3103 FAX: (011-321) 441-7003 tech.europe@pophost.eunet.be

## Tech International (Shanghai) Co., Ltd.

576 East Rongle Road Songjiang, Shanghai, P.R. China 201613 TEL: +86 (21) 5774-0748 FAX: +86 (21) 5774-2286 sales@techtirerepairs.com

#### Nippon Tech Inc., Tokyo

Tokyo YB Bldg. I-9-2, Kita - Shinagawa Shinagawa-KU, Tokyo I40-000I Japan TEL: 81-3-5462-7321 FAX: 8I-3-5462-7323 nippontech@techtirerepairs.com

#### **Tech Latin America**

Avenida Boyaca No. 55-61 Bogota, D.C. Columbia TEL: 57-1-4168666 FAX: 57-1-2630689 www.techtirerepairs.com

#### **Tech Asia Pacific**

67 B Muston St. Mosman 2088 NSW Australia TEL: 61-2-9969-1096 FAX: 61-2-9969-2742 www.techtirerepairs.com

#### Tech Hawaii

94 547 Uke'e Street, Bay 116 Gentry Industrial Court Waipahu, Hawaii 96797 TEL: 808-676-2338 FAX: 808-677-0444 tech\_hi@aloha.net

#### Tech International Canada Corp.

27 Copernicus Blvd., Unit 2-3 Brantford, Ontario N3T1N4, Canada TEL: 519-751-3993 FAX: 519-751-2026 tmees@techtirerepairs.com



#### When your tires need more than air.®

#### Tech International

P.O. Box 486 Johnstown, Ohio 43031-0486, USA TL: 740-967-9015 FAX: 740-967-1039 I-800-433-TECH or I-800-336-TECH www.techtirerepairs.com